

2010-11 MEN'S BASKETBALL MEDIA GUIDE

Colorado State University



Table of Contents | Quick Facts



Table of Contents This is Colorado State

4 Messa	ge from Dr. Anthony A. Frank
5 CSL	J System/Board of Governors
6	The University at a Glance
7	World-Class Academics
8T	his is Fort Collins & Colorado
9	Denver, The Mile High City
10-11	State-of-the-Art Facilities
12-13	Moby Arena
14	Colorado State Home Venues
15	Men's Basketball Facilities
16-17Distir	nguished Alumni/Hall of Fame
18	Players in the Pros
19	Media Exposure
	·

Staff

Otuli	
22-23	Head Coach Tim Miles
24	Assistant Coach Niko Medved
25	Assistant Coach Craig Smith
26	Assistant Coach DeMarlo Slocum
27-28	Men's Basketball Support Staff
30-311	Director of Athletics Paul Kowalczyk
32-33	Athletic Department Staff
34	Head Coaches

Student-Athletes

36-37	Jesse Carr
38-39	Travis Franklin
40-41	Dorian Green
42-43	Pierce Hornung
44-45	Andre McFarland
46-47	Adam Nigon
48-49	Andy Ogide
50-51	Greg Smith
52	Will Bell/Chad Calcaterra
53	Wes Eikmeier/Dwight Smith

54	Trevor Williams/Moe Wiltz
55	Terel Hughes/Kaipo Sabas
56	2010-11 Roster

2010-11 Outlook

58-59	. 2010-11 Season Preview
60-68	Opponent Information

2009-10 Review

70	2009-10 Season Review
71	2009-10 Results
72	2009-10 Statistics
73-78	2009-10 Box Scores

History and Tradition


80-82	Rams Basketball Legacy
83	NCAA Tournament History
84-85	All-Time Letterwinners
86	Award Winners

Record Book

88-90.	Individual Records
91	Team Records
92	All-Time Series Results
93	Coaching Records
94	Annual Statistical Leaders
95	Misc/Moby Arena Facts and Records
96-102	2Year-by-Year Results

Media Information

104	Media Guidelines
105	Media Relations Staf
106	MWC Composite Schedule
107	The Mountain West Conference
108	CSU Media Outlets



On the cover...

Top: Travis Franklin crowd surfs on a wave of students celebrating on the court after the Rams beat rival Colorado, 77-62, on Dec. 10, 2009. Franklin scored 22 points and had 10 rebounds to lead CSU.

Bottom (L-R): Seniors Travis Franklin, Adam Nigon, Andy Ogide and Andre McFarland.

Credits: The 2010-11 CSU men's basketball media guide was published by the Colorado State Department of Athletics. The guide is a product of the Colorado State media relations office. Prepress formatting, desktop layout, design, writing and research by assistant director of media relations Danny Mattie. Additional writing, editing and research by student assistants Nic Hallisey, Zach Balside and DeAngelo Wilkinson, and graduate assistant Kaitlyn Comiskey. Editorial contributions by director of media relations Zak Gilbert. Cover design by Danny Mattie. Photo credits to Dan Byers, Thomas Waido, Tim O'Hara, Jaren Wilkey, Denver Convention & Visitors Bureau, Rich Clarkson & Associates/Denver Broncos, Colorado Rockies Baseball Club, Colorado Avalanche, and University Photo Services (including John Eisele, Bill Cotton and Joe Mendoza). The guide was printed by Pioneer Press, Inc., of Greeley, Colo.

General Information Location Fort Collins, Colo. Founded 1870 Enrollment 26,348 Nickname/Colors Rams/Green and Gold Elevation 5,004 feet Arena (Capacity) Moby Arena (8,745) Conference Mountain West Conference President Dr. Anthony A. Frank Director of Athletics Paul Kowalczyk Faculty Representative Jim Francis Athletic Department Phone 970/491-3350 Athletic Website www.CSURams.com

Coaching Staff Information

-	Head Coach	Tim Miles (Fourth Year)
	Alma Mater	University of Mary, '89
	Record at CSU	32-63 (Three Seasons)
	Career Record	244-195 (15 Seasons)
	Assistant Coaches	Niko Medved (Fourth Year)
		Craig Smith (Fourth Year)
6		DeMarlo Slocum(Fourth Year)
	Director of Operations	. Randy Baruth (Second Year)
	Video Coordinator	Jayden Olson (First Year)
	Athletic Trainer	Mike Biggs (28 Year)
	Administrative Assistant	Dolores Price (17th Year)
	Men's Basketball Office Phone	970/491-6232

Team Information

Team Information	
2009-10 Record	16-16
2009-10 MWC Record (Finish)	7-9 (T-5th)
2009-10 Postseason Play	CBI First Round
2009-10 Final AP/USA Today Ranking .	NR/NR
Letterwinner Returning/Lost	7/5
Starters Ret./Lost	4/1
Newcomers	4

CSU History

First Year of Basketball	1901-02
Overall Record	1,090-1,145 (.488)
NCAA Tournament	
Appearances (Record)	8 (3-9)
Last Appearance	2003
Result	. Lost to Duke in first round
National Invitation Tournament	
Appearances (Record)	6 (6-6)
Last Appearance	
ResultLos	t to California in third round

Media Information

Assistant Director/MBB Contact Danny Mattie
Office Phone970/491-5050
Cell Phone970/217-3140
E-MailD.Mattie@colostate.edu
FAX970/491-1348
Media Relations Student-Assistants (MBB)
Nic Hallisey, Zach Balside, DeAngelo Wilkinson

Colorado State University Basketball [1]

TV/Radio Roster



Travis Franklin 6-7/215 • F • SR Baton Rouge, La.



Wes Eikmeier 6-3/170 • G • RS-SO Fremont, Neb.




Trevor Williams 7-0/270 • C • RS-FR Denver, Colo.




Pierce Hornung 6-5/200 • F • SO Arvada, Colo.



Moe Witz 6-2/175 • G • FR Stafford, Texas




Kaipo Sabas 5-11 • G • JR Fort Collins, Colo.



Jesse Carr 6-2/180 • G • RS-SO Ainsworth, Neb.



Adam Nigon 6-3/175 • G • SR Broomfield, Colo..



Andre McFarland 6-6/225 • F • SR Las Vegas, Nev.



Terel Hughes 5-10 • G • JR Colorado Springs, Colo.




Dorian Green 6-2/170 • G • SO Lawrence, Kan.



Will Bell 6-6/230 • F • JR Colorado Springs, Colo.



Chad Calcaterr 6-10/250 • C • FR Cloquet, Minn.



Andy Ogide 6-9/245 • F • RS-SR Marietta, Ga.



Dwight Smith 6-4/190 • G • FR Omaha, Neb.



Greg Smith 6-6/200 • F • SO Omaha, Neb.



Tim MilesHead Coach
Fourth Season



Niko Medved
Assistant Coach
Fourth Season



Craig Smith
Assistant Coach
Fourth Season



DeMarlo Slocum Assistant Coach Fourth Season



Randy Baruth
Director of Operations
Second Season



Jayden Olson Video Coordinator First Season

University Founded 1870 The state of the s This is Colorado State Message from Dr. Anthony A. Frank 10 Academic & Training Center 11 Indoor Practice Facility CSU System/ Board of Governors Moby Arena CSU Home Venues 12-13 5 14 The University at a Glance 15 Men's Basketball Facilities 6 7 World-Class Academics Distinguished Alumni 16 This is Fort Collins CSU Athletics Hall of Fame 8 17 & Colorado Players in the Pros 18 9 Denver, The Mile High City 18 Media Exposure

A Message From University President Dr. Anthony A. Frank







Welcome to Colorado State University!

t's going to be a great year for Colorado State University—and as a Rams fan, I'm fully convinced Ram athletics is on a very strong trajectory to success.

A healthy, competitive athletics programs is driven by student athletes who embody the high personal standards, strong character, and commitment to excellence that are characteristic of a great University. At CSU, we expect that our athletes have a commitment to teamwork and success that's fully matched by their commitment to individual achievement in the classroom and to serving as a positive role model on campus and in the community. And every year, our Ram athletes meet and exceed this expectation.

Their success is important for our entire campus community. We all work hard and take life seriously--when the Rams score, it gives us a reason to celebrate and show off our unabashed pride in all things green and gold. The success of our sports teams also helps draw attention to the University as a whole and, because we run a clean and well-grounded program, it spotlights the importance we place on key civic values like responsibility, integrity, and fair play.

While we have high standards for our student-athletes in the classroom and on the field, we also believe it is the University's responsibility to provide them—and all our students-with the tools they need to compete and succeed at the highest levels. That is why we've been investing in upgraded classroom buildings and residence halls these last few years, and why we've also completed a new practice facility and state-of-the-art Academic and Training Center, which offers student-athletes quality weight-training facilities paired with study environments, computer labs, and academic support needed to help them balance the demands of coursework and competition.

Like our fans, we have high expectations for our athletics programs, and we're confident in the leadership of our coaches and Athletic Director Paul Kowalczyk, who work to keep our programs competitive, transparent, and high-quality. Colorado State is extremely fortunate to have an intensely loyal fan base, and success on the court or on the field is a great reward to our supporters. But our greatest reward is the success that we all share when the young men and women in the Rams jerseys graduate and go on to achieve great things in their lives after CSU.

On behalf of Colorado State's students, faculty, staff, and alumni, I thank you for your continued support of Ram athletics.

Go Rams

Dr. Anthony A. Frank

President

Jackom a Truck

Colorado State University System



Board of Governors



Joe Blake Chancellor Colorado State University System



Patrick McConathy Chairman of the Board CEO, Yarmony Energy



Ed Haselden Vice Chairman President & CEO. Haseldon Construction



Joseph C. Zimlich CEO. Bohemian Companies



Bonifacio A. Cosyleon Secretary President, Byerly and Cosyleon, Inc.



Don Elliman Voting Member COO. State of Colorado



Dorothy Horrell Voting Member President. **Bonfils Stanton Foundation**



John Ikard Voting Member President & CEO, FirstBank Holding Company



Scott C. Johnson Voting Member Owner and Operator, Flying Diamond Ranch



Mary Lou Makepeace Voting Member Vice President for Colorado, Gill Foundation

he Board of Governors of the Colorado State University System represents the people of Colorado, assuring effective management, accountability, and responsible leadership of all the CSU System campuses - Fort Collins, Pueblo and the new online Global Campus.

Board members come from across the state and from many fields — business, public service, agriculture — and share a strong commitment to excellence, innovation, and student success.

The Board of Governors sets a standard of excellence for all the campuses that carry the Colorado State

name, through the establishment of a bold vision, mission, and values coupled with ambitious stretch goals for each campus, and strongly supports Colorado State athletics programs as a source of pride for students, alumni, and the State of Colorado.

The Board of Governors and the CSU System work to further the roles of its three universities to be integral contributors to the economic development of the state. Work force education, research funding and new business and product development are some of the areas where the institutions are excellina.



[5] Colorado State University Basketball

The University at a Glance



s one of the nation's leading research universities, Colorado State provides an excellent, accessible education, conducts research that transforms our world, and leads outreach programs that support economic vitality and improve the quality of life for people worldwide.

As Colorado's land-grant university, Colorado State was founded in 1870 to fulfill the vision of President Abraham Lincoln and others – to create access and opportunity for people in Colorado and around the world who can benefit from hands-on, engaged learning.

With more than 150 programs of study and 78 undergraduate degree programs in eight colleges – and a faculty-to-student ratio of 16.5:1 – students have access to a wealth of educational possibilities. Colorado State leads the world in disciplines such as human and animal health, clean energy and the environment, global and sustainable business, engineering, and climate research. Along with outstanding programs in the liberal and performing arts, humanities and social sciences, Colorado State offers some of the top professional programs in the country in construction management, occupational therapy, psychology, communications, and agriculture—and is home to the top-ranked public business school in the state.

Challenging academic programs and world-changing research are hallmarks of Colorado State, and it is our special commitment to service, outreach, and transforming our world through innovation that sets this university apart. Even more important, CSU's character is reflected in the quality of our students and graduates, who embody the university's mission of service and go on to make a significant impact on our world when they graduate.

We invite you to learn more about Colorado State, a university with vision, character, and a commitment to excellence.





[6] Colorado State University Basketball

World-Class Academics



olorado State University takes very seriously its role in educating studentathletes. Excellence is expected on the field and in the classroom.

The most recent NCAA academic statistics reveal that Colorado State leads the Mountain West Conference in graduation rate for student-athletes at 66 percent – well ahead of the conference's overall student-athlete graduation rate of 57 percent. In football, Colorado State is second in the MWC, graduating 68 percent of its student-athletes – again, well ahead of the conference average of 49 percent.

Colorado State, however, is not resting on its reputation for graduating its studentathletes. The state-of-the-art Anderson Academic Center, which will greatly enhance



the academic facilities available for student-athletes, opened in August 2009.

While the athletic department takes its role in the educational process very seriously, Colorado State's mission to provide a world-class education is at the core of academic success. U.S. News and World Report ranked Colorado State in its top tier in its annual "America's Best Colleges" report. The university offers 79 majors and 27 minors, and many of its programs are ranked among the best in the country.

Colorado State continues to push forward in its mission to provide the best possible education. Construction recently was completed on the state-of-the-art University Center for the Arts and Computer Science buildings, along with the indoor practice facility, academic and training center, and the Rockwell Hall expansion at the College of Business.

- CSU's Veterinary Medicine program ranks second in the country and is the national leader in federal research dollars.
- BusinessWeek ranked CSU's undergraduate College of Business program 67th (up
 from 73rd in 2008). The program ranks 30th among all public schools and 14th
 among all colleges and universities in the West and Southwest. The marketing and
 business law programs were ranked in the nation's Top 10 by the magazine.
- In December 2008, CSU conferred its 150,000th bachelor's degree and 200,000th overall degree.
- According to NCAA statistics, CSU's graduation rate for student-athletes is higher than the graduation rate for the overall student body.







Colorado State University Basketball [7]

This is Fort Collins & Colorado



Fort Collins Facts

- No. 1 place to live in the United States (*Money* magazine, August 2006).
 No. 1 Best Place to Live and Work for Young Professionals (pop. 100,000-200,000), Next Generation Consulting, March 2009.
 No. 2 in *Forbes* magazine's best United States cities for business and careers (March 2009); Denver ranked 14th and Boulder was 20th among five Colorado locations in the publication's top 40.
- One of the Top 20 Places to Thrive (Best Boomer Towns, February 2009).
 Ranked 10th-best educated city in America (Forbes magazine, November 2008).
 One of the Best Places to Raise Your Kids (BusinessWeek, November 2008).

- Gold level Bicycle Friendly Community (League of American Bicyclists, September 2008)







ne of Colorado's most vibrant cities, Fort Collins is the best place in the country to live, work and play. Located on the northern Front Range of the majestic Rocky Mountains, the city is within an hour's drive of Denver, the nation's 25th-largest metro area.

This city of 137,200 residents basks in 300 days of sunshine per year — more than San Diego and Florida — and includes the historic Old Town district with its restaurants, shops, and entertainment, all within walking distance of Colorado State University's campus.

Since its founding as a military fort in 1864, Fort Collins has anchored northern Colorado's rich heritage of academic, business and recreational pursuits. Hiking, mountain biking, kayaking, river rafting and rock climbing are just a few popular outdoor pursuits for students and residents.

The city maintains more than 600 acres of parks, 5,000 acres of natural areas, 20 miles of off-street trails for hiking and biking, and three golf courses. The Lincoln Center and the University Center for the Arts, anchored in Fort Collins, are northern Colorado's cultural arts centers.



Colorado State University Basketball

The Mile High City




he Denver Metro Area, with a population of 2.4 million, is less than an hour's drive from Fort Collins. A major-league metropolis, named by the *Sporting News* the best sports city in the United States, Denver is home to three teams that have competed for their respective world championships in the past 12 years — the Super Bowl XXXII and XXXIII champion Denver Broncos, the 1996 and 2001 Stanley Cup champion Colorado Avalanche, and the 2007 National League champion Colorado Rockies, who lost the World Series that season to the Boston Red Sox. The Denver Nuggets, meanwhile, have mad the playoffs in XX consecutive seasons, including a trip to the 2009 Western Conference finals against the evential champion Los Angeles Lakers.

Sports fans in Colorado are among the most passionate in the nation, and for good reason — their teams are winners.


Denver has all the features of any big city, including great shopping and nightlife on the 16th Street Mall (Denver Pavilions, below left), a one-of-a-kind concert venue in Red Rocks Amphitheatre (below, second from right), an adrenaline-inducing amusement park in Elitch Gardens, and the world's 10th-busiest airport, Denver International. Nicknamed the Mile High City because it is one mile above sea level, downtown Denver is home to the Colorado state capitol building, the 13th step of which is exactly one mile in elevation.











Colorado State University Basketball [9]

New Academic & Training Center



Cost: \$7 million

Size: 16,000 sqauare feet, Location: Southeast of the McGraw

Athletic Center

Features:

- Training portion includes a state-of-the-art weight room, strength and conditioning offices, a nutrition center and restrooms.
- · Academic center features five private tutorial rooms and large study areas
- Includes a computer lab with 30 workstations, more workspace and offices for CSU's academic staff.

n 1998, Colorado State enhanced its weight room and built an academic center as part of the McGraw Athletic Center project, but these facilities no longer meet the needs of its expanded student-athlete base, nor do they allow the Rams to compete for top-quality recruits.

Because of the heavy time constraints placed on CSU student-athletes through practice, travel, strength and conditioning, and community service, a quality learning environment is essential for the university's student-athletes to achieve the high standards of academic success expected of them.

The Academic and Training Center is the latest centerpiece for CSU's athletic program and



support its mission to recruit, educate, develop, and graduate Rams student-athletes within an environment that prusues excellence, values integrity and ethical conduct, promotes respect for all individuals, teaches sportsmanship, entertains our constituents and emphasizes championship performance.



The McGraw Athletic Center (right), which was built in 1998 and houses the CSU athletic department, is now accompanied by a pair of new, stateof-the-art facilities: the Academic & Training Center (top) and the Indoor Practice Facility (opposite). Both facilities were shown off at the grand opening celebration on Sept. 18, 2009.

[10]

New Indoor Practice Facility



to the basketball and volleyball areas

Height: 65 feet at its tallest point

Location: East of Moby Pool and north of the Student Recreation Center

Features:

- Gymnasium easily encloses a regulation basketball court and two half courts.
- Volleyball configuratioan can accommodate two full-length courts.
- Contains a 70-yard synthetic-turf football field (including one end zone).
- Features a four-lane, 70-meter track and a unique shoe-changing room adjacent to the football field.
- Has flexibility to allow the softball team to set up batting cages on the football field.
- Will provide shelter for any student-athlete in each of the Rams' 16 varsity sports.
- Includes training room, equipment storage, lobby and trophy display case, and restrooms.
- Uses an innovative air circulation system.



Colorado State University Basketball [11]

Moby Arena



olorado State University boasts a rich and proud basketball tradition that dates back more than 100 years.

Part of that proud history includes one of the most distinctive and effective homecourt playing facilities in the nation. The team's home arena, Moby Arena, is a cozy and intimate playing facility nestled in the heart of the university's central campus area.

It's also an arena that through the years has spawned Moby Madness, the support of fans witnessing Rams basketball.

The arena features the pride and tradition of the Rams program that dates back a century and a newness associated with renovation projects completed in 1999, 2001 and 2009.

When the initial renovation was completed in 1999, the entire facility had undergone a major facelift, including all-new seating, meeting rooms, and a new locker room and player lounge area - which were again updated for the 2009-10 season.

In 2001, another renovation took place in Moby Arena when an entirely new playing surface was installed. More than 23,000 square feet of hardwood was installed on the floor of the arena.

In addition, the 2010-11 season marks the first for CSU's new \$1 million state-of-the-art videoboard system.

The combination of attractive playing facility, CSU's rich basketball history, and local university support combine to form Moby Madness.




Moby Arena









Largest Moby Arena Crowds

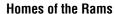
arţ	Jest Monà	Alelia Glowus	
1.	11,642	vs. New Mexico	1978
2.	11,324	vs. Wyoming	1969
3.	10,758	vs. Wyoming	1970
4.	10,409	vs. Arkansas State	1988
5.	10,321	vs. Wyoming	1973
6.	10,230	vs. New Mexico	1972
7.	10,187	vs. Wyoming	1988
8.	10,186	vs. UTEP	1972
9.	10,000	vs. Wyoming	1990
0.	9,990	vs. BYU	1990

Colorado State University Basketball

Colorado State Home Venues







olorado State University studentathletes in all sports enjoy some of the finest facilities in the country, including (clockwise from left) Sonny Lubick Field at Hughes Stadium, football; Moby Arena, men's and women's basketball and volleyball; Miramont, tennis; Moby Pool, swimming & diving and water polo; Harmony Club, men's and women's golf; Jack Christiansen Track, outdoor track & field; South College Gym, indoor track & field; Ram Field, softball.













[14] Colorado State University Basketball

Basketball Facilities




Facilities Upgrades


The men's basketball locker room at Colorado State received major upgrades in 2009, including an expanded dressing area, floor-to-ceiling lockers, and an upgraded player lounge and meeting area complete with all the amenities, including a high-definition television.

In addition, the Rams now have access to state-of-the-art academic and weight-training facilities at the Academic & Training Center, and a brand new basketball practice gym at the Indoor Practice Facility. In total, more than \$20 million in upgrades have been made to CSU basketball facilities in the last year.









Colorado Sale

Training Room

he Colorado State University athletic training room features a multitude of taping (left) and treatment tables as well as top-tier equipment for rehabilitation (right), allowing the CSU training staff all the necessary tools to make sure that studentathletes are healthy enough to perform at their peak levels.



Colorado State University Basketball [15]

Distinguished Alumni

Business

Thomas Bradbury, Past director, National Western Stock Show
Jeff Christmann, Operations manager, GE Johnson Construction
Donald DeGryse, Vice President, Lockheed Martin
Lindsay Gill, Product Development Manager, Spyder Active Sports
Edward Henney, Past Senior Vice President, Safeway Stores
Kenneth Monfort, Past Board of Directors member, Con Agra
James Smith, President & CEO, Smith Investments Inc.

Entertainment/Communications

John Amos, Actor, The West Wing
Baxter Black, American Cowboy poet & humorist
Yosef Komunyakaa, Pulitzer Prize winner, Neon Vernacular
Gregory Osberg, Executive Vice President, Newsweek Magazine
Vicki Porter, two-time Pulitzer Prize winner, community reporting
Hugh Ragin, jazz trumpet player
Jim Sheeler, Pulitzer Prize winner, Rocky Mountain News
Robert A. Taylor, D.V.M., TV Personality, Emergency Vets

Government/Military

Wayne Allard, D.V.M., Former United States Senator
John Ensign, D. V.M., Unted States Senator
Peter Lemon, Recipient of Congressional Medal of Honor
Ed Rhoades, Former Commander, U.S.S. Halyburton
Bill Ritter, Current Colorado Governor
Roy Romer, Former Colorado Governor
Terry Slatic, Iraq veteran, U.S. Marine Corps

Science

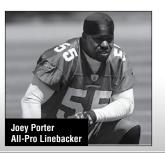
Kent Rominger, Deputy Director, Flight Crew Operations, NASA James van Hoften, former NASA Astronaut, Lt. Col. USAF

Sports

Less Browne, Canadian Football League Hall of Famer
Jack Christiansen, Pro Football Hall of Famer
Clark Haggans, current NFL player
Becky Hammon, current WNBA basketball player
Raymond Jackson, player development, Pittsburgh Steelers
Greg Jamison, President & CEO, San Jose Sharks
Floyd Kerr, Director of Athletics, Morgan State University
Casey Malone, 2004 Olympian, sixth place in the discus
Felix "Tippy" Martinez, former Kansas City Royals player
Keli McGregor, former president, Colorado Rockies
Mike Montgomery, basketball coach
Milt Palacio, NBA player
Jason Smith, NBA player
Erik Phillips, Athletic Trainer, Phoenix Suns
Joey Porter, current NFL player



















Colorado State Athletics Hall of Fame

The Class of 2010

Dan Beattie - Track & Field/Football (1930) Jennifer Buford - Softball/Women's Basketball

Katie Cronin - Women's Basketball (1999) Sandy (Ham) Fetzer - Track & Field (1993) Marshall Smith - Track & Field (1975)

The Class of 2009

Jeannette (Beitz) Crawshaw - Swimming (1991) Pat Durham - Basketball (1989) Moses Moreno - Football (1997) Kevin Sheesley - Westling/Football (1982) Rich Bircumshaw - Hall of Honor Special Award

The Class of 2008

Richie Harris - Track & Field (1980) Teresa (James) Hinz - Women's Basketball (1996)Anthoney Hill - Football (1994)

Drew Loftin - Track & Field (2003)

Ollie Woods - Football, Track & Field, Wrestling

Christine Susemihl - Hall of Honor Special Award

The Class of 2007

Anthony Cesario - Football (1998) Ron Day - Wrestling (1956) Bob Parry - Track & Field (1976) Liz Toman - Track & Field (2000) Jack Upton - Football, Baseball (1979)

The Class of 2006

Bryan Berryhill - Track & Field (2001) Ivan Dyekman - Track & Field, Football (1932) Floyd Kerr - Basketball (1969) Angela Knopf - Volleyball (2001) Mark Mullaney - Football (1975) Tom Hilbert - Hall of Honor Special Award

The Class of 2005

Mattias Borrman - Track & Field (1996) Kristin Elliot-Fox - Swimming & Diving (1994) Sarah Fredstrom-Secrest - Softball (1998) Lavern (Nick) Kohls - Wrestling, Football (1962) Brady Smith - Football (1995) Brian Bedard - Hall of Honor Special Award John Mattos - Hall of Honor Special Award

The Class of 2004

Stan Albert - Basketball (1958) Shelly Borrman - Track & Field (1999) Becky Hammon - Basketball (1999) Sean Moran - Football (1995) Dan Sniff - Wrestling (1955)

The Class of 2003

Nikki Johnson-Gregory - Softball (1997) Greg Primus - Football (1992) Rich Strong - Basketball (1986) Jim Ranson - Football, Basketball, Baseball, Track & Field (1950)

Doug Max - Hall of Honor Special Award

The Class of 2002

Ron Baretta - Gymnastics (1969) Cindy Cox-Bellin - Volleyball (1988) Larry Hoffner - Basketball (1960) Brenda Straughan-Jackson - Swimming (1977) George Jones - Football, Basketball, Wrestling. Track & Field (1950) Jim Henry - Hall of Honor Special Award

The Class of 2001

Mike Bell - Football (1978) Angie Knox-Durvea - Volleyball (1987) Greg Myers - Football (1995) Bob Weber - Football (1956) Dr. Harry Troxell - Hall of Honor Special Award

The Class of 2000

Alex Burl - Track & Field, Football (1954) Kay Dalton - Football (1953) Diane Saba-Johannsen - Volleyball, Basketball

Gary Rhoades - Basketball (1973) Fred Oglesby - Hall of Honor Special Award

The Class of 1999

Amy Brookover-Keen - Swimming (1990) Kevin Call - Football (1983) Glenn Goya - Baseball (1977) Richie Hall - Football (1982) Eddie Hughes - Basketball (1982) Susan Knox - Golf (1981) Dr. Albert C. Yates - Hall of Honor Special Award

The Class of 1998

Tammy Taylor-Bearly - Softball (1987) Steve Cyphers - Football, Baseball, Wrestling (1976)Linden King - Football (1976) Sonny Lubick - Football (present) John Mosley - Football, Wrestling (1942) Fred Paoli - Football (1975)

The Class of 1997

Gil Sanchez - Wrestling (1963)

Libbie Johnson-Hickman - Track & Field (1988) Keli McGregor - Football (1984) Joe Peters - Football, Basketball, Baseball (1939)Tom Proulx - Gymnastics (1970)

B.C. "Bo" Cowel - Hall of Honor Special Award





Legendary men's basketball head coach Jim "J.J." Williams was a member of CSU's inaugural Hall of Fame Class of 1988.

The Class of 1996

Rick Dennison - Football (1979) Brady Keys - Football (1960) Chet Maeda - Football, Basketball, Track & Field (1941) Barbara Mencimer-Maxfield - Field Hockey, Track & Field, Tennis, Swimming, Basketball, Volleyball, Softball (1959) Chuck Newcomb - Basketball (1960) Amy Van Dyken - Swimming (1994)

The Class of 1995

Steve Bartalo - Football (1986) Chester Cruikshank - Track & Field (1936) Del Hessel - Track & Field (1963) Ann Matlock - Basketball (1983) Art Solow - Swimming & Diving (1975) Dennis Stuehm - Basketball (1954)

The Class of 1994

Mary Harrington - Volleyball, Track & Field (1979) Willie Miller - Football (1975) Virginia Frank Olson - Coach/Instructor (1966) Bob Robbins - Gymnastics (1979) Earlie Thomas - Football (1970)

The Class of 1993

Walter "Bus" Bergman - Football, Basketball, Baseball (1942) Leon "Red" Eastlack - Football, Basketball, Baseball (1942) Lillian Greene-Chamberlain - Track & Field (1963)Kenny Hyde - Football, Basketball, Track & Field (1926) Hal Kinard - Basketball (1956)

The Class of 1992

Oscar Reed - Football (1967)

Charles Bresnahan - Football, Basketball, Track & Field, Baseball (1920) Gene Grenard - Wrestling (1940) Kay McFarland - Basketball, Track & Field, Football (1961) Dr. Nancy O'Connor - Swimming/Athletic Administrator (1977) Fay Rankin - Football, Track & Field (1920)

The Class of 1991

Al "Bubba" Baker - Football (1978) Fred Glick - Football (1959) Duane Hartshorn - Football, Basketball (1921) Marcia Middel - Swimming (1972) Carlyle Vickers - Football, Basketball, Baseball (1929)

The Class of 1990

Don Burroughs - Football (1953) J. Ray French - Football (1928) Boyd Grant - Basketball (1991) Pamela Greene - Track & Field (1977) Don "Tuffy" Mullison - Football, Wrestling, Baseball (1949)

The Class of 1989


Norm Cable - Football (1938) Jim David - Football, Baseball (1949) Wendy Koenig-Knudson - Track & Field (1976) Lawrence McCutcheon - Football (1972) Jon Sinclair - Track & Field (1980) Lonnie Wright - Basketball (1965)

The Class of 1988


Jack Christiansen - Football, Baseball, Track & Field (1951) Sherri Danielson - Volleyball (1985) Bob Davis - Football (1955) Dale Dodrill - Football (1952) Gary Glick - Football (1955) Bill Green - Basketball (1963) Harry Hughes - Football (1941) Felix "Tippy" Martinez - Baseball (1971) Thurman "Fum" McGraw - Football, Wrestling. Track & Field. Athletic Administrator (1986) Glenn Morris - Track & Field, Football, Wrestling (1925) Julius "Hans" Wagner - Football, Wrestling Jim Williams - Basketball/Athletic Administrator (1981)

Colorado State University Basketball [17]


Players in the Pros




Rams in the NBA								
Year	Name	Round	Pick	Team				
1951	Glen Anderson	-	-	Syracuse Nationals				
1951	Bill Gossett	-	-	Tri-Cities Blackhawks				
1963	Bill Green	1	8	Boston Celtics				
1966	Lonnie Wright	6	54	St. Louis Hawks				
1967	Bob Rule	2	19	Seattle Supersonics				
1967	Dale Schlueter	6	63	San Francisco Warrio				
1967	Sonny Bustion	7	75	San Francisco Warrio				
1969	Floyd Kerr	3	30	Phoenix Suns				
1969	Lloyd Kerr	3	39	Phoenix Suns				
1970	Cliff Shegogg	7	111	Buffalo Braves				
1971	Rick Fisher	2	27	Portland Trailblazers				
1971	Mike Childress	6	86	Cleveland Cavaliers				
1973	Gary Rhoades	5	75	Houston Rockets				
1978	Alan Cunningham	8	169	Philadelphia 76ers				
1980	Barry Young	9	185	New Jersey Nets				
1982	Eddie Hughes	7	140	San Diego Clippers				
1983	Mark Steele	6	138	Los Angeles Lakers				
1989	Pat Durham	2	35	Dallas Mavericks				
1996	Joe Vogel	2	45	Seattle Supersonics				
1999	Milt Palacio	-	-	Vancouver Grizzlies				
2005	Brian Greene	-	-	Denver Nuggets				
2005	Matt Nelson	-	-	Charlotte Bobcats				
2007	Jason Smith	1	20	Miami Heat				














n the history of Colorado State basketball, 25 players have gone on to continue their basketball careers in the NBA, and many more, including Brian Greene (second row, middle) have found professional success overseas.

Jason Smith (right) became the second first-round pick in Rams program history in 2007. Smith was chosen with the 20th overall selection by the Miami Heat. Moments after the selection, the Heat traded the rights to Smith to the Philadelphia 76ers.

In 1963, Bill Green was selected No. 8 overall by the defending NBA champion Boston Celtics, becoming the shool's initial first-round selection, and the highest player selected to date.

Jason Smith (right) spent three seasons (2007-10) in the Philadelphia 76ers organization before being traded to the New Orleans Hornets prior to the start of the 2010-11 NBA season.

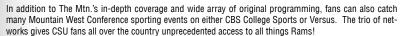


Media Exposure



Rams on Television

Launched on Sept. 1, 2006, The Mtn. - MountainWest Sports Network - was the first network dedicated to a collegiate athletic conference. The Mtn. provides sports fans blanket coverage of MWC athletics across multiple sports. The network featured more MWC games on television than ever before during the 2009-10 academic year and is slated to bring more live coverage to fans during the 2010-11 men's basketball season.



The Rams continue to be one of the most televised teams in the country, and will appear on television at least 20 times during the 2010-11 regular season,, and as many as 26 times through the regular season and conference tournament. including









Season Pass: Colorado State Men's Basketball

CSU Rams basketball and the MountainWest Sports Network have partnered up for a third season of the Rams' reality show. The show will feature seven episodes in 2010-11, chronicling Colorado State's season and giving fans an inside look into Head Coach Tim Miles' program.

This Emmy-nominated series began in 2008-09 as "Reaching the Peak" with six episodes, and continued in 2009-10 with a new name, "Season Pass: CSU Basketball," and a 13-espisode format.

Rams on the Radio

Rams basketball can be heard live worldwide on the Nelligan Sports Colorado State Sports Network. The 2010-11 season will feature live game coverage of all of Colorado State's exhibition, regular-season and postseason contests. Brian Roth, the new Voice of the Rams, begins his first season as the basketball team's full-time play-by-play announcer.



All of CSU's contests can be heard on Nelligan Sports Marketing's Colorado State Sports Network, and flagship station KLZ, 560 AM, in the Denver metro area. Locally, the games

can also be heard on KCOL, 600 AM. Live coverage isn't limited to the Colorado State Sports Network's normal coverage area. Ram fans worldwide can listen to the action live streaming on CSURams.com/allaccess.



Rams on the Web

Fans worldwide can get an inside look into Colorado State University and Rams hoops as CSU continually expands its coverage through the use of new media. By logging onto www.Coach-TimMiles.com, fans can instantly access exclusive video content, blogs and more. In addition, CSU basketball fans can follow Coach Miles on Twitter at twitter.com/CoachMiles and the team at twitter.com/CSUMensBball. Colorado State men's basketball is also on facebook. Log onto facebook.com/CSUMensBasketball.



Colorado State University Basketball [19]







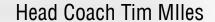
In 2007-08, Miles' first with the program, he led a roster that featured just one returning starter to early season success, including a tournament championship at the BP Top of World Classic in Fairbanks, Alaska. And, after battling through a tough conference slate, the Rams ended the season on a high note with a victory over rival Wyoming in the opening round of the Mountain West Conference tournament.

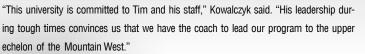
His second season at Moby proved to be just as fruitful as the Rams continued to make strides. Miles led the Rams to early season victories over Montana and Northern Colorado, both of which had beaten the Rams the previous year, and CSU took national power Minnesota, led by Tubby Smith, to the brink of defeat before falling 72-71 at Moby Arena. In addition, the Rams boosted their win column with four conference wins against UNLV, Air Force (twice) and TCU.

a Rams squad since future NBA first-round draft pick Jason Smith led the team to 17 wins in the 2007 season. For his efforts. Miles was selected as the 2010 Mountain West Conference Coach of the Year by CollegeInsider.com.

Miles' persistence and hard work has not gone unnoticed now signed through the 2012-13 season.

by Colorado State and Athletic Director Paul Kowalczyk. In 2008, Miles was rewarded with a contract extension, and is





With 15 years of experience as a head coach at four institutions, he has compiled a career record of 244-195 that includes three conference championships and three national tournament appearances.

Off the court, Miles believes strongly in academics, family and CSU.

At North Dakota State. Miles earned 16 wins in each of his last five seasons, knocked off No. 8 Marguette and No. 15 Wisconsin both on the road, and finished as one of only two independent programs with a winning record in 2006-07.

"My job is to come in and establish a winning mentality in our basketball program," Miles said. "That means we're going to win outside hanging out with the students, we're going to win in the classroom when it comes to grades and we're going to win on the basketball floor."

He also previously served as the head coach at Southwest Minnesota State University from 1997-2001 and Mayville State University from 1995-97. Miles began his coaching career in 1989 as an assistant at Northern State, where he served from 1989-95.

While establishing a tradition of winning in college basketball, Miles' philosophy extends far beyond the basketball court. He and his staff are committed to academics and the success of their student-athletes in the classroom.

A native of Doland, S.D., Miles earned his bachelor's degree in Elementary Education and Health/Physical Education from the University of Mary in 1989. He went on to earn his master's degree in Health and Physical Science from Northern State in 1990.

"It is essential that our players realize the value of their education at CSU," Miles said. "Aca-Miles, and his wife, Kari, reside in Fort Collins with their Daughter Ava, and son Gabriel. demics are our top priority. We also want to represent this program, this university, and this community in a first-class manner at all times."

HOMETOWN:	COLLEGE	COLLEGE COACHING EXPERIENCE:					
• Doland, S.D.	Year	School	Rec.	Conf. Rec.	Place	Postseason	
COLLEGE:	1995-96	Mayville State	17-11	10-2	1st	NAIA-II	
• 1989 University of Mary B. S Elementary Education and	1996-97	Mayville State	18-11	9-3	1st	NAIA-II	
Health/Physical Education		Two seasons	35-22	19-5			
• 1990 Northern State M.A Health and Physical Science	1997-98	SW Minnesota State	16-11	7-5	3rd		
FAMILY:	1998-99	SW Minnesota State	16-11	7-5	3rd		
• Wife, Kari	1999-00	SW Minnesota State	18-10	12-6	4th		
Daughter, Ava	2000-01	SW Minnesota State	28-7	17-1	1st	NCAA Div. II Elite 8	
• Son, Gabriel HONORS:		Four seasons	78-39	43-17			
Mountain West Coach of the Year, CollegeInsider.com, 2010.	2001-02	North Dakota State	11-15	5-13	T8th		
University of Mary Hall of Fame Inductee, 2007	2002-03	North Dakota State	20-11	9-7	4th		
Division I Independent Coach of the Year, CBS Sportsline,	2003-04	North Dakota State	16-13	8-6	T3rd		
2005-06	2004-05	North Dakota State	16-12				
• Finalist for the Hugh Durham Mid-Major Coach of the Year	2005-06	North Dakota State	16-12				
Award, 2005-06	2006-07	North Dakota State	20-8				
North Central Region Coach of the Year at Southwest		Six seasons	99-71	22-26			
Minnesota State, 2000-01	2007-08	Colorado State	7-25	0-16	9th		
Northern Sun Conference Coach of the Year at Southwest	2008-09	Colorado State	9-22	4-12	8th	<u></u>	
Minnesota State, 2000-01	2009-10	Colorado State	16-16	7-9	T-5th	CBI First Round	
National Coach of the Month, (Division II Bulletin), December	2000 10	Three seasons	32-63	11-37	. 0	OD: Filot Hound	
2000		Totals	244-195	95-85			
NDCAC Coach of the Year, 1996		101818	244-190	20-00			



During his time at Colorado State, Medved has filled a key role for the Rams, serving as CSU's recruiting coordinator and director of player development.

A knowledgeable bench coach with plenty of experience, Medved handles scouting responsibilities and works primarily with the guards throughout the season.

During the 2009-10 season, freshman guard Dorian Green led all players with 11.8 points, third most all-time among CSU freshmen. Medved also helped develop the play of senior Adam Nigon, who has transformed from a walk-on during the 2007-08 season to a key contributor, starting all 32 games as a junior, averaging 8.7 points and tying for the team lead with 59 three-pointers.

Prior to joining Miles' staff in Fort Collins, Medved spent one season at the University of Minnesota. He was involved in all aspects of the program, including recruiting, scouting, player development and fundraising.

Preceding his year in Minnesota, he spent seven seasons as an assistant at Furman University. Medved served as the interim head coach in the spring of 2006. During his tenure, the Paladins had the highest scoring freshman class in the country.

Medved started his career at the University of Minnesota in 1992 when he was a student manager and spent one year as a student-assistant. He also worked four years as an instructor at the prestigious Nike All-America camp.

Medved completed his B.S. in kinesiology in 1997 and his master's in sport management in 1999. While attending graduate school, he spent two seasons as the associate head coach at Division III Macalester College, leading the school to its first ever playoff berth in 2001, in addition to a win over Division I Yale.

A native of St. Paul, Minn., he attended Roseville Area High School and was a two-sport standout in both basketball and golf.

Medved makes his home in Fort Collins and is engaged to Erica Nesselroad. The two plan to get married this August.

Miles on Medved: "Niko is a do-it-all guy. He can coach, he can recruit, he handles the players well and he's great in workouts. He's really a fine young coach."



an assistant coach after making the transition from director of operations during the 2008-09 season.

Craig Smith returns to the Rams staff for his fourth season overall, and his third as

Smith handles scouting of opponents, and works primarily with power forwards and centers. He also is responsible for recruiting, and leads player development for the Rams.

Prior to Smith's arrival at Colorado State, he spent three seasons as head men's basketball coach at Mayville State University, where he compiled a record of 72-29 while advancing to three straight NAIA II national tournaments, including a trip to the NAIA II national championship game in 2007.

In his first season as a head coach in 2004-05, Smith resurrected a program that had won just a single game the year prior to his arrival, and immediately earned a berth in the NAIA II national tournament, a 16-game improvement. Smith followed that up in 2005-06 with a 28-6 mark, setting a record for most wins in school history while winning MSU's first ever Dakota Athletic Conference regular-season and tournament championships. MSU advanced all the way to the national quarterfinals before losing to the eventual national champions. In 2006-07 MSU finished with a 27-9 record under Smith's leadership, winning MSU's second consecutive DAC regular-season and tournament championships and earning a spot in the NAIA II national championship game. Mayville's run to the national championship game marked the first time any men's basketball team from North Dakota had ever played for a national title.

Smith was named the NAIA II National Coach of the Year in 2007. He was also named Dakota Athletic Conference Coach of the Year in 2006 and 2007. Smith's MSU teams were characterized by their hard work and first-class attitude on and off the court. Mayville State's 2006-07 team was honored and recognized nationally with the Dr. James Naismith-Emil Liston Sportsmanship Award.

A native of Stephen, Minn., Smith began his collegiate coaching career at Mayville State University during the 1996-97 season. An assistant to then-Mayville State Head Coach Tim Miles, MSU went 18-11, won the regular season NDCAC title and the conference postseason tournament before advancing to the NAIA II national tournament.

Smith then worked as a graduate assistant at Northern State University during the 1997-98 season, followed by time at Minot State University as an assistant coach for three years, and then as an assistant coach and director of basketball operations under Miles at North Dakota State University.

Smith is a 1996 graduate of the University of North Dakota with a bachelor's degree in secondary education. He earned his master's degree from Northern State in teaching and learning. Smith and his wife, Darcy, have three boys--Landon (9), Brady (7) and Carson (5) and a daughter—Lauren, who turns one in January.

Miles on Smith: "Craig is an outstanding coach. I've hired him three times, and there's a reason for that. I believe in the way he conducts himself, he's an excellent recruiter and schematically, he's' really a good tactician when it comes to basketball."

Colorado State University Basketball [25]



Prior to joining the Colorado State staff, Slocum served as an assistant coach at the University of Idaho. In 2007, Slocum helped recruit the No. 1 signing class in the Western Athletic Conference.

sponsibilities.

previous seasons, Slocum will work with the guards along with sharing recruiting re-

The Las Vegas, Nev., native played two years at Dixie State College before spending his final two seasons at Georgia Southern, where he earned a degree in public recreation/kinesiology in 2001. During his junior season at Georgia Southern, he finished second on the team in scoring, and as a senior, Slocum was fourth.

Slocum served one season as an assistant coach at Dixie State before moving to Southern California as the Trojans' director of basketball operations for a season. While with USC, Slocum was in charge of on-campus recruiting, team travel, scouting and camp coordination.

He also served as founder and head coach of the Las Vegas Prospects AAU team for five years. During his tenure the team was ranked among the top five AAU teams on the west coast. Slocum has worked at various collegiate basketball development camps across America, as well as the West Coast All-Star Camp and the Adidas Superstar Camp.

Slocum is single and makes his home in Fort Collins.

Miles on Slocum: "DeMarlo Slocum is an excellent young coach. His energy level is through the roof. Guys gravitate toward him, and he's an excellent recruiter. He does a very good job with our guys in player development. Being a former Division I player, I think guys really rely on him and his experience for counsel."

Support Staff



RANDY **BARUTH**

DAKOTA WESLEYAN (2000)
SECOND SEASON AT COLORADO STATE

Randy Baruth enters his second season with the Rams.
As director of basketball operations, Baruth handles all arrangements for the program away from the court, while assisting the team on the court.

Originally from Alpena, S.D., Baruth graduated from Dakota Wesleyan University, where he majored in elementary education and played basketball.

Baruth makes his home in Fort Collins with his wife, Meghan.

Miles on Baruth: "Randy's been great for us. He does all the dirty work; all the stuff that people don't recognize, Randy's in the middle of it. He does an outstanding job with the operations of our program, and is also a good basketball coach. It's nice having that type of mind on our staff as our operations guy."

Baruth worked under Tim Miles for two seasons as a graduate assistant at North Dakota State from 2002-04.

Prior to his arrival in Fort Collins, Baruth spent five seasons as an assistant coach at Northern State University under Wolves head coach Don Meyer, who ranks first all-time in college basketball history with 923 wins. During the 2007-08 season, Northern State posted a 29-4 record and was ranked in the Division II Top 25 for nearly the entire season.



JAYDEN OLSON | DICKINSON STATE (2003) FIRST SEASON AT COLORADO STATE

Jayden Olson enters his first season with the Rams' coaching staff, serving as the team's video coordinator.

Olson spent three seasons as the top assistant coach at Augustana College, helping the Vikings to a 67-26 record

during his time in Sioux Falls, S.D. The team qualified for three NCAA Division II regional tournaments while Olson was a part of the program. Olson also helped recruit back-to-back Northern Sun Intercollegiate Conference Freshman of the Year award winners in 2009 and 2010.

Prior to his arrival at Augustana, Olson spent two seasons (2005-07) as a graduate assistant coach at the University of North Dakota, where he earned his master's degree in kinesiology.

A 2003 graduate of Dickinson State, Olson received his bachelor's degrees in physical education and business education. At Dickinson State, Olson was captain of the basketball team and earned academic All-America honors, and was also a member of the Blue Hawks' golf team.

Olson is single and a native of Beulah, N.D.

Miles on Olson: "Jayden was a highly successful assistant coach and left a highly successful Division II program to come here and get experience with a Division I program. We're fortunate to have him on our staff, because he's a really good young coach."

STUDENT MANAGERS



Shaun Gutting Head Manager Senior



Nick Petersohn Manager Junior



Scott Trantow Manager Freshman

Support Staff



Mike Biggs Athletic Training



Richard Burton Equipment



Ben Chulick Marketing



Danny Mattie Media Relations



Steve McDonnell Academics



Jason Phillips Strength & Conditioning



Dolores Price Administrative Assistant

From the day we pick up a ball, we dream of someday being a champion.



Air Force



RVII




Colorado Stat



New Mexic



The Mountain West has claimed the 2009-10 Bowl Challenge Cup for the third time in six years after sending five football teams into postseason action and finishing with a 4-1 mark. For the third time in five seasons the Mountain West sent a team to a BCS Bowl game.





TCU finished the 2010 season with a 54-14 record, advancing to the College World Series semi-finals. In 2009, the MWC sent three teams - TCU, San Diego State and Utah - to the NCAA Baseball Championship for the first time in league history, as well as had the #1 pick in the Major League Baseball draft - Stephen Strasburg.



Colorado State, New Mexico and TCU were selected to the 2007 NCAA Women's Volleyball Championships, marking the eighth year the MWC has had at least three teams in the tournament. CSU won the league title for the third time in four years and advanced to the Sweet 16 of the NCAA Volleyball Tournament.



San Diego State



TCII



HMIV



Utah



Wyoming



In the Mountain West Conference, someday is today.

Follow us on Facebook and Twitter





Catch all the exciting action with our television network partners.







www.TheMWC.com

Above The Rest™

Director of Athletics Paul Kowalczyk



PAUL KOWALCZYK

Director of Athletics | Fifth Year at CSU | Kent State; '80, '86

Director of Athletics Paul Kowalczyk has placed Colorado State's program on an ambitious path toward national prominence with his insightful and visionary leadership.

Kowalczyk is in his fifth year leading CSU's program, demonstrating an unmistakable commitment to the university after signing in 2010 a five-year contract extension, through 2015. From the moment he arrived on campus in 2006, he has shown a leadership style that is steady and consistent with ambitious goals clearly established. Under his watchful eye, a foundation has been built to cultivate long-term success throughout the program. With the foundation firmly in place, Colorado State's program stands on the threshold of taking a bold step forward nationally to reach "stretch goals" established by the Board of Governors when Kowalczyk arrived.

Perhaps nothing better illustrates the progress toward prominence that CSU's program has made during Kowalczyk's tenure than the changing skyline surrounding Moby Arena and the McGraw Athletic Center, both of which serve as centerpieces of the athletics department.

During the summer of 2009, CSU opened two state-of-the-art athletics facilities that are visually prominent to any avid Rams fan upon arriving on campus.

A training facility includes an indoor football practice field plus basketball and volleyball practice courts, adjacent to Moby Arena. Also, a new academic and strength and conditioning center is next to the McGraw Athletic Center.

Over the last year-plus, Kowalczyk also has stewarded significant upgrades to Sonny Lubick Field at Hughes Stadium, including a \$2.5 million landscaping initiative following the 2010 season that will make the venue's grounds at the base of the Rocky Mountain foothills even more attractive. Additionally in the last two years, Kowalczyk oversaw improvements to several CSU team locker rooms, and this fall, has spearheaded a \$1 million project that will furnish Moby Arena with new state-of-the-art video boards.

The two new facilities, along with upgrades to CSU's stadium, arena and McGraw Athletic Center offices, make CSU's resources among the finest in the nation. Those additions and improvements also have made CSU competitive nationally while enhancing the institution's image across a broad spectrum. The facilities represent one of Kowalczyk's primary goals when he was appointed to his position at CSU. Almost immediately upon his arrival, he worked closely with campus leaders to develop the facilities initiative.

"These buildings show that Colorado State is unmistakably serious about achieving its stretch goals," Kowal-czyk said. "Combined with the recent renovations at our football stadium, this puts us where we need to be in terms of offering quality, state-of-the-art facilities for our coaches and student-athletes, those who are here now and those who are thinking about coming here."

The facilities, along with recent contracts he negotiated with Russell Athletic (apparel and uniforms), Under Armour (footwear), and a deal with the University of Colorado to keep the Rocky Mountain Showdown at Invesco Field for the long-term future, also reflect Kowalczyk's commitment to excellence throughout the program.

KOWALCZYK AT A GLANCE

Education

- Bachelor of business administration, accounting; Kent State University, 1980
- · Master of arts, sports administration, Kent State University; 1986

Athletics Administration Experience

- 2000-06: Southern Illinois University; Director of Athletics
- 1995-00: Northwestern University; Associate Athletics Director for External Affairs
- 1991-95: Northwestern University; Assistant Athletics Director/ Business Manager-Finance and Personnel
- 1988-91: Kansas State University; Assistant Athletics Director for Business Operations
- 1987-88: Portland State University; Athletics Business Manager
- 1986-87: Youngstown State University; Assistant to the Athletics Director, Marketing
- 1985-86: Kent State University; Assistant to the Associate Athletics Director, Fundraising

Personal

- Born: Feb. 17, 1958
- · Birthplace: Warren, Ohio
- Family: Married to Peg Lynch Kowalczyk
- Last name is pronounced kuh-WALL-check



Director of Athletics Paul Kowalczyk

Athletic Department Mission Statement

The purpose of the Colorado State University Department of Athletics is to recruit, educate, develop and graduate student-athletes within an environment that pursues excellence, values integrity and ethical conduct, promotes respect for all individuals, teaches sportsmanship, entertains our

constituents and emphasizes championship performance.

"Average is simply not good enough," he said. "We must continually find ways to improve every aspect of our program while meeting the needs of our student-athletes and providing resources for our coaches -- not just to compete, but to win, and do it while serving the university, the community and the region."

Soon after Kowalczyk's arrival in Fort Collins, he worked closely with the Board of Governors of the Colorado State University System and the university leadership to set in place a set of "stretch goals." "The support of the board and campus administration, which was there every step of the way, was critical," Kowalczyk said. "We have leadership on this campus that not only recognizes the importance of investing in athletics, but also what a successful athletics department can do for the university."

Colorado State's stretch goals include:

- Achieve a No. 1 ranking in the Director's Cup, a ranking system that reflects overall program success;
- Annual Bowl Championship Series inclusion;
- NCAA men's and women's basketball tournament participation.

While the entire program under Kowalczyk's guidance has moved forward with the completion of the facilities, he readily admits there are more challenges that lie ahead.

"We will never stand still. We will continue to move forward. As a program, we will strive for excellence in every area, just as we challenge our student-athletes in competition and in the classroom.

"Our efforts will always include continually and diligently working to expand our ticket and Ram Club donor base as a means to generate additional revenue and scholarship fund support."

Colorado State's expected emergence nationally has provided followers of the program optimism and excitement.

Kowalczyk brought a wealth of experience and knowledge to Fort Collins when he was named the school's 16th Director of Athletics on April 11, 2006, after having served for six successful years in the same capacity at Southern Illinois University.

In the spring of 2008, he was named to the prestigious NCAA Division I Leadership Council, an advisory body to the Division I Board of Directors. The council identifies issues important to the future of Division I and offers its expertise in defining appropriate action items. Reappointed in June 2010, his current term expires in 2014.

Kowalczyk also remains involved in NCAA, NACDA and MWC activities.


During his tenure at SIU, he led the Salukis' emergence into a successful, nationally renowned athletics program, including 15 conference championships in seven sport programs.

Before his tenures at CSU and SIU, he was senior administrator at Northwestern University during a time in which the Wildcats program enjoyed national success. He also served as assistant athletics director for business operations at Kansas State, business manager for athletics at Portland State, and assistant to the associate athletics director at Kent State.

Kowalczyk holds a master's degree in sports administration and a bachelor's of business administration in accounting from Kent State University.

A native of Warren Ohio, Kowalczyk was inducted into the Warren High School Distinguished Hall of Fame. The award recognizes and honors individuals for their achievements and performance. In 2004, he received the National Football Foundation's Gen. Robert R. Neyland Outstanding A.D. Award, and in 2006 was named the Athletic Director of the Year for the Division I-AA Central Division. Kowalczyk in 2010 concluded a four-year term on the NACDA Executive Council, representing District 7

He is married to Peg Lynch Kowalczyk.



Colorado State University Basketball [31]

Atheltic Department Staff



Karim Abdel Wahab Assistant Coach Track & Field



Randy Baruth Director of Operations Men's Basketball



Brian Bedard Head Coach Track & Field



Jamie Bermel Head Coach Men's Golf



Bryan Berryhill Mike Biggs Head Coach Cross Country



Assistant Athletic Trainer



Keith Bingham Assistant Academic Coordinator



Kristi Bohlender Assistant Director of Development



Scott Brown Assistant Coach Football



Jeremy Bulen Assistant Business Manager



Dawn Burton Spirit Club Coordinator



Richard Burton Equipment Assistant



Jeremy Busch Assistant Athletic Trainer



Peggy Busch Nelligan Sports Marketing



Cathleen Campbell Assistant Coach Track & Field



Tim Cawley Assistant Coach Track & Field



Ben Chulick Director of Marketing



Deidra Church Assistant Director for Athletic & Development Events



Michelle Fargher Clark Assistant Director of Marketing & Licensing



Jeff Collier Athletics Business Manager



Mark Devine Nelligan Sports Marketing



Terry DeZeeuw Head Athletic Trainer



Jeff Dotson Video Coordinator



Tim Duffie Assistant Coach Football



Tom Ehlers Director of Operations Football



Steve Fairchild Head Coach Football



Crystal Finn Assistant Athletic Trainer



Jen Fisher Head Coach Softball



Jim Francis Faculty Athletic Representative



Bri Frech Assistant Coach Volleyball



Zak Gilbert Director of Media Relations



Dan Hammerschmidt Assistant Coach Football



Tom Hilbert Head Coach Volleyball



Anthoney Hill Assistant Coach Football



Kristen Holt Head Coach Women's Basketball



Angie Hopkins Head Coach Women's Golf



Marcie Johnston Administrative Assistant Football



Kevin Kassian Nelligan Sports Marketing



Larry Kerr Assistant Head Coach Football



Randy Kinder Annual Fund Director Development



Matt Klein Assistant Business Manager



Paul Kowalczyk Athletics Director



Linda Krier Administrative Assistant Football



Mike LaPlante Associate A.D. Development



Larry Lewis Assistant Coach Football



Dick Lien Assistant Coach Women's Basketball



Annie Lopez Assistant Athletic Trainer



Jesse Mahoney Associate Head Coach Volleyball



Danielle Marshall Assistant Director of Media Relations



Danny Mattie Assistant Director of Media Relations

Atheltic Department Staff



John Mattos Head Coach Swimming & Diving/Water Polo Facilities & Scheduling



Doug Max Associate A.D.



Eric McCray Sodexo Concessions



Steve McDonell Learning Specialist Academics



Niko Medved Assistant Coach Men's Basketball



Jon Messick Head Coach Tennis



Pat Meyer Assistant Coach Football



Tim Miles Head Coach Men's Basketball



Mike Moody Assistant Coach Water Polo



Ryan Murphy Assistant Equipment Manager



Irene Nissen Assistant Ticket Manager



Jayden Olson Director of Operations Men's Basketball



Gary Ozzello Senior Associate A.D. External Operations



Mark Paquette Assistant Facilities Director



Doug Patmore Donor Relations Coordinator



Dedeann Pendleton Assistant Coach Softball



Melissa Perea Assistant Coach Softball



Jason Phillips Assistant Strength & Conditioning Coach



Dolores Price Administrative Assistant



Sharon Rady Athletic Ticket Manager



David Robinson Nelligan Sports Marketing



Mel Sanders Director of Academic Services



Greg Scanlan Head Strength & Conditioning Coach



Shalini Shanker Assistant A.D. Compliance



DeMarlo Slocum Assistant Coach Men's Basketball



Craig Smith Assistant Coach Men's Basketball



Corev Steven Director of Operations Women's Basketball



Taylor Steven Assistant Coach Women's Basketball



Todd Stroud Assistant Coach Football



Johnny Square Team Advisor



Christine Susemihl Senior Associate A.D. Internal Operations



Karen Taylor Assistant to the Director



Daren Wilkinson Assistant Coach Football



Ken Winstead Assistant Director Development/Denver



Kevin Witt Diving Coach



Kris Young Equipment Manager

Medical Support Staff

The medical support staff at Colorado State University is second to none. The experienced staff that works with CSU student-athletes is charged with evaluating, diagnosing, treating and rehabilitating athletes in each of the Rams' 16 varsity programs. Along with the Colorado State athletic training staff, CSU's medical team enjoys state-of-the-art facilities and equipment that give Ram athletes the ability to be successful.



Dr. Sean Gray



Dr. Rocci Trumper



Dr. Steve Yemm

Colorado State University Head Coaches



Brian Bedard Track & Field



Jamie Bermel Men's Golf



Bryan Berryhill Cross Country



Steve Fairchild Football



Jen Fisher Softball



Tom Hilbert Volleyball





Kristen Holt Women's Basketball



Angie Hopkins Women's Golf



John Mattos Swimming & Diving | Water Polo



Jon Messick Tennis

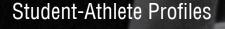


Tim Miles Men's Basketball



Denotes 2009-10 MWC Coach of the Year







CAREER HIGHS

Minutes 36 on three occasions

Points

21 at Wyoming (01/24/09) Rebounds

6 vs. Montana (11/14/08)

Assists
5 on three occasions

Blocks

1 on three occasions

Steals

3 on four occasions

Field Goals 8 at Wyoming (01/24/09)

Field-Goal Attempts 15 at Wyoming (01/24/09)

Three-Pointers 5 vs. Air Force (01/20/09)

Free Throws 9 vs. Montana (11/14/08)

RS SOPHOMORE • GUARD • 6-2 / 180 AINSWORTH, NEB. (AINSWORTH HIGH SCHOOL) JESSE **CARR**

2009-10 (REDSHIRT): Appeared in just four games because of a pelvic injury that began toward the end of his freshman season...Scored 15 points, pulled down six rebounds and recorded five steals in limited action...Best performance of the season came on Dec. 28 at Fresno State, where he scored eight points...Granted a medical hardship waiver after the season.

2008-09 (FRESHMAN): Posted playing time in 25 games and started 18 times before missing the final six games of the season due to a strained groin... Scored 219 points, averaging 8.8 per game... His average ranked fourth on the team and fourth all-time in school's history among freshmen... Led the team with 63 assists, which also ranks fourth all-time in CSU history among freshmen... He recorded at least one assist in his final 15 games... Plaved 666 minutes, averaging 26.6 per contest, which was fourth on the team... Shot .443 from the field (74-167), placing third among players with at least 100 attempts... His points-per-game average ranked third among all freshmen in the Mountain West Conference... His .344 three-point percentage, 33 made three-pointers and 96 attempts ranked third among teammates with at least one attempt per game... Made at least one three-pointer in 19 games... Scored in double figures in five of six games during a stretch from Jan. 17 through Feb. 7, averaging 13.67 points in those contests... During that stretch, scored a career-high 21 points at Wyoming on Jan. 24.

HIGH SCHOOL: Attended Ainsworth (Neb.) High School...Earned four letters for the Bulldogs in both track and basketball...Four-time all-conference player and three-time conference MVP...Three-time Class C all-state, two time Class C captain and two-time all class super state...Team MVP in basketball all four years and twice in track...Led the Bulldogs to three conference championships and one state title, in 2007...Holds many school and state records, including the state record in career three-pointers with 303... Graduated with a 4.0 GPA...Member of the National Honor Society and was on the academic all-state state team for four years.

PERSONAL: Born Sept. 20, 1989, in Omaha, Neb. ... Son of Amy and Jeff Carr... Has one sister, Ellie (12), and two brothers, Eli (16) and Casey (23), who ran track at Concordia University of Nebraska.

CARR'S CAREER TOTALS AT CSU

				TOTAL			3-PTS					ı	REBOU	JNDS								
Year GP-GS	Min	Avg	FG	FGA	Pct	3FG	FGA	Pct	FT	FTA	Pct	Off	Def	Tot	Avg	PF-FO	Α	TO	Blk	Stl	Pts	Avg
2008-09 25-18	666	26.6	74	167	.443	33	96	.344	38	54	.704	10	38	48	1.9	64-3	63	50	3	23	219	8.8
2009-10* 4-0	36	9.0	4	11	.364	2	6	.333	5	8	.625	0	6	6	1.5	3-0	3	8	0	5	15	3.8
TOTAL29-18	702	24.2	78	178	.438	35	102	.343	43	62	.694	10	44	54	1.9	67-3	66	58	3	28	234	8.1

*Granted medical hardship waiver.

2009-10 (REDSHIRT)	TADT	B.Z.I.L.	FO FA	рот	20.24	рот	FT FTA	рет	00 DD T	AV.0	DE		т0	DI V	0.71	пто
` '	TART DNP	MIN	ru-ra	PUI.	3u-3A	PUI.	FT-FTA	PUI.	OR-DR-T	AVG	PF	A	TO	BLK	STL	PTS
vs Winston-Salem St. (11-14) [
at Oregon (11-15)	DNP															
	DNP															
. , ,	DNP															
San Francisco (11-29) E at Northern Colorado (12-1) [DNP DNP															
	DNP															
` '	DNP															
Montana (12-12) E	DNP															
Northern Arizona (12-20)		8	0-0	.000	0-0	.000	2-4	.500	0-1-1	1.0	0	1	1	0	0	2
at UCLA (12-22)		9	1-3 3-3	.333	0-0 2-2	.000 1.000	0-0 0-0	.000	0-2-2 0-1-1	1.5 1.3	2 1	1 0	2	0	0 2	2 8
at Fresno State (12-28) Yale (12-31)		10	0-5	.000	0-4	.000	3-4	.750	0-1-1	1.5	0	1	2	0	3	3
	DNP			.000	٠.	.000	٠.		0 2 2		·	·	-	ŭ	ŭ	Ĭ
Air Force (1-9)	DNP															
, ,	DNP															
, ,	DNP DNP															
, ,	DNP															
` '	DNP															
	DNP															
, ,	DNP															
` '	DNP DNP															
' '	DNP															
New Mexico (2-23)	DNP															
. ' '.	DNP															
• , ,	DNP DNP															
, ,	DNP															
• , ,	DNP															
Totals	0	36	4-11	.364	2-6	.333	5-8	.625	0-6-6	1.5	3	3	8	0	5	15
																_
2008-09 (FRESHMAN)	TART	MIN	FG.FA	PCT	3G-3A	PCT	FT-FTA	РСТ	OR-DR-T	AVG	DE	Δ	τn	RI K	STI	PTS
OPPONENT (DATE) ST	TART	MIN 20	FG-FA 2-3	PCT 667	3G-3A 1-2		FT-FTA 9-10	PCT. .900	OR-DR-T 1-5-6	AVG 6.0	PF 2	A 2	TO 2	BLK 0	STL 1	PTS 14
	TART	MIN 20 18	FG-FA 2-3 3-8	PCT. .667 .375	3G-3A 1-2 1-4	PCT. .500 .250	FT-FTA 9-10 0-0	PCT. .900 .000	OR-DR-T 1-5-6 1-1-2	AVG 6.0 4.0	PF 2 3	A 2 3	TO 2 1	BLK 0 0	STL 1	PTS 14 7
OPPONENT (DATE) ST Montana (11-14)	TART	20 18 32	2-3 3-8 1-2	.667 .375 .500	1-2 1-4 1-2	.500 .250 .500	9-10 0-0 3-4	.900 .000 .750	1-5-6	6.0 4.0 3.0	2 3 4	2 3 3	2 1 2	0 0 0	1 1 1	14 7 6
OPPONENT (DATE) Montana (11-14) Northern Colorado (11-18) Minnesota (11-22) Saint Martin's (11-24)	TART *	20 18 32 35	2-3 3-8 1-2 4-13	.667 .375 .500 .308	1-2 1-4 1-2 3-9	.500 .250 .500 .333	9-10 0-0 3-4 2-2	.900 .000 .750 1.000	1-5-6 1-1-2 0-1-1 0-1-1	6.0 4.0 3.0 2.5	2 3 4 2	2 3 3 3	2 1 2 7	0 0 0	1 1 1 3	14 7 6 13
OPPONENT (DATE) Montana (11-14) Northern Colorado (11-18) Minnesota (11-22) Saint Martin's (11-24) New Orleans (11-26)	TART * *	20 18 32 35 32	2-3 3-8 1-2 4-13 1-3	.667 .375 .500 .308 .333	1-2 1-4 1-2 3-9 1-3	.500 .250 .500 .333 .333	9-10 0-0 3-4 2-2 3-4	.900 .000 .750 1.000 .750	1-5-6 1-1-2 0-1-1 0-1-1 0-0-0	6.0 4.0 3.0 2.5 2.0	2 3 4 2 1	2 3 3 3 5	2 1 2 7 1	0 0 0 0	1 1 1 3 2	14 7 6 13 6
OPPONENT (DATE) Montana (11-14) Northern Colorado (11-18) Minnesota (11-22) Saint Martin's (11-24) New Orleans (11-26) at San Francisco (11-29)	* * *	20 18 32 35 32 22	2-3 3-8 1-2 4-13 1-3 1-5	.667 .375 .500 .308 .333 .200	1-2 1-4 1-2 3-9 1-3 1-4	.500 .250 .500 .333 .333 .250	9-10 0-0 3-4 2-2 3-4 0-0	.900 .000 .750 1.000 .750 .000	1-5-6 1-1-2 0-1-1 0-1-1 0-0-0 0-1-1	6.0 4.0 3.0 2.5 2.0 1.8	2 3 4 2	2 3 3 3	2 1 2 7 1	0 0 0	1 1 1 3 2 0	14 7 6 13 6 3
OPPONENT (DATE) Montana (11-14) Northern Colorado (11-18) Minnesota (11-22) Saint Martin's (11-24) New Orleans (11-26)	* * * * *	20 18 32 35 32	2-3 3-8 1-2 4-13 1-3	.667 .375 .500 .308 .333	1-2 1-4 1-2 3-9 1-3	.500 .250 .500 .333 .333	9-10 0-0 3-4 2-2 3-4	.900 .000 .750 1.000 .750	1-5-6 1-1-2 0-1-1 0-1-1 0-0-0	6.0 4.0 3.0 2.5 2.0	2 3 4 2 1 3	2 3 3 5 2	2 1 2 7 1	0 0 0 0 1	1 1 1 3 2	14 7 6 13 6
OPPONENT (DATE) Montana (11-14) Northern Colorado (11-18) Minnesota (11-22) Saint Martin's (11-24) New Orleans (11-26) at San Francisco (11-29) Nevada (12-2) at Boise State (12-6) at Colorado (12-10)	* * *	20 18 32 35 32 22 36 25 19	2-3 3-8 1-2 4-13 1-3 1-5 0-5 3-6 4-7	.667 .375 .500 .308 .333 .200 .000 .500	1-2 1-4 1-2 3-9 1-3 1-4 0-3 1-4 4-7	.500 .250 .500 .333 .333 .250 .000 .250	9-10 0-0 3-4 2-2 3-4 0-0 1-2 2-2 0-2	.900 .000 .750 1.000 .750 .000 .500 1.000	1-5-6 1-1-2 0-1-1 0-1-1 0-0-0 0-1-1 0-2-2 2-1-3 0-1-1	6.0 4.0 3.0 2.5 2.0 1.8 1.9 2.0 1.9	2 3 4 2 1 3 0 3 5	2 3 3 5 2 0 0	2 1 2 7 1 1 1 2 1	0 0 0 0 1 0 0	1 1 3 2 0 1 1	14 7 6 13 6 3 1 9
OPPONENT (DATE) Montana (11-14) Northern Colorado (11-18) Minnesota (11-22) Saint Martin's (11-24) New Orleans (11-26) at San Francisco (11-29) Nevada (12-2) at Boise State (12-6) at Colorado (12-10) Stanford (12-14)	* * *	20 18 32 35 32 22 36 25 19	2-3 3-8 1-2 4-13 1-3 1-5 0-5 3-6 4-7 3-4	.667 .375 .500 .308 .333 .200 .000 .500 .571 .750	1-2 1-4 1-2 3-9 1-3 1-4 0-3 1-4 4-7 1-2	.500 .250 .500 .333 .333 .250 .000 .250 .571	9-10 0-0 3-4 2-2 3-4 0-0 1-2 2-2 0-2	.900 .000 .750 1.000 .750 .000 .500 1.000 .000	1-5-6 1-1-2 0-1-1 0-1-1 0-0-0 0-1-1 0-2-2 2-1-3 0-1-1 0-0-0	6.0 4.0 3.0 2.5 2.0 1.8 1.9 2.0 1.9	2 3 4 2 1 3 0 3 5	2 3 3 5 2 0 0 2	2 1 2 7 1 1 1 2 1 3	0 0 0 0 1 0 0 1 0	1 1 1 3 2 0 1 1 0 2	14 7 6 13 6 3 1 9 12 7
OPPONENT (DATE) Montana (11-14) Northern Colorado (11-18) Minnesota (11-22) Saint Martin's (11-24) New Orleans (11-26) at San Francisco (11-29) Nevada (12-2) at Boise State (12-6) at Colorado (12-10) Stanford (12-14) at Denver (12-20)	* * *	20 18 32 35 32 22 36 25 19 10 22	2-3 3-8 1-2 4-13 1-3 1-5 0-5 3-6 4-7 3-4 2-3	.667 .375 .500 .308 .333 .200 .000 .500 .571 .750 .667	1-2 1-4 1-2 3-9 1-3 1-4 0-3 1-4 4-7 1-2 0-1	.500 .250 .500 .333 .333 .250 .000 .250 .571 .500	9-10 0-0 3-4 2-2 3-4 0-0 1-2 2-2 0-2 0-0	.900 .000 .750 1.000 .750 .000 .500 1.000 .000	1-5-6 1-1-2 0-1-1 0-1-1 0-0-0 0-1-1 0-2-2 2-1-3 0-1-1 0-0-0 1-0-1	6.0 4.0 3.0 2.5 2.0 1.8 1.9 2.0 1.9 1.7	2 3 4 2 1 3 0 3 5 0 4	2 3 3 5 2 0 0 2 0 3	2 1 2 7 1 1 1 2 1 3 0	0 0 0 0 1 0 0 1 0 0	1 1 1 3 2 0 1 1 0 2 0	14 7 6 13 6 3 1 9 12 7 4
OPPONENT (DATE) Montana (11-14) Northern Colorado (11-18) Minnesota (11-22) Saint Martin's (11-24) New Orleans (11-26) at San Francisco (11-29) Nevada (12-2) at Boise State (12-6) at Colorado (12-10) Stanford (12-14)	* * *	20 18 32 35 32 22 36 25 19	2-3 3-8 1-2 4-13 1-3 1-5 0-5 3-6 4-7 3-4	.667 .375 .500 .308 .333 .200 .000 .500 .571 .750	1-2 1-4 1-2 3-9 1-3 1-4 0-3 1-4 4-7 1-2	.500 .250 .500 .333 .333 .250 .000 .250 .571	9-10 0-0 3-4 2-2 3-4 0-0 1-2 2-2 0-2	.900 .000 .750 1.000 .750 .000 .500 1.000 .000	1-5-6 1-1-2 0-1-1 0-1-1 0-0-0 0-1-1 0-2-2 2-1-3 0-1-1 0-0-0	6.0 4.0 3.0 2.5 2.0 1.8 1.9 2.0 1.9	2 3 4 2 1 3 0 3 5	2 3 3 5 2 0 0 2	2 1 2 7 1 1 1 2 1 3	0 0 0 0 1 0 0 1 0	1 1 1 3 2 0 1 1 0 2	14 7 6 13 6 3 1 9 12 7
OPPONENT (DATE) Montana (11-14) Northern Colorado (11-18) Minnesota (11-22) Saint Martin's (11-24) New Orleans (11-26) at San Francisco (11-29) Nevada (12-2) at Boise State (12-6) at Colorado (12-10) Stanford (12-14) at Denver (12-20) at Hawai'i (12-27) vs. Vermont (12-29) vs. Buffalo (12-30)	* * * * *	20 18 32 35 32 22 36 25 19 10 22 21 31 28	2-3 3-8 1-2 4-13 1-3 1-5 0-5 3-6 4-7 3-4 2-3 4-8 3-8 3-6	.667 .375 .500 .308 .333 .200 .000 .500 .571 .750 .667 .500 .375	1-2 1-4 1-2 3-9 1-3 1-4 0-3 1-4 4-7 1-2 0-1 1-4 2-5 2-5	.500 .250 .500 .333 .333 .250 .000 .250 .571 .500 .000 .250 .400	9-10 0-0 3-4 2-2 3-4 0-0 1-2 2-2 0-2 0-0 0-2 0-0 4-6 1-1	.900 .000 .750 1.000 .750 .000 .500 1.000 .000 .000 .000 .667 1.000	1-5-6 1-1-2 0-1-1 0-0-1 0-0-0 0-1-1 0-2-2 2-1-3 0-1-1 0-0-0 1-0-1 0-3-3 1-3-4 1-0-1	6.0 4.0 3.0 2.5 2.0 1.8 1.9 2.0 1.7 1.6 1.8 1.9	2 3 4 2 1 3 0 3 5 0 4 3 4 5	2 3 3 5 2 0 0 2 0 3 4 4 2	2 1 2 7 1 1 1 2 1 3 0 1 1	0 0 0 0 1 0 0 1 0 0 0 0 0	1 1 1 3 2 0 1 1 0 2 0 0 0 0 0 0 0 0 0 0 0 0 0 0	14 7 6 13 6 3 1 9 12 7 4 9
OPPONENT (DATE) Montana (11-14) Northern Colorado (11-18) Minnesota (11-22) Saint Martin's (11-24) New Orleans (11-26) at San Francisco (11-29) Nevada (12-2) at Boise State (12-6) at Colorado (12-10) Stanford (12-14) at Denver (12-20) at Hawai'i (12-27) vs. Vermont (12-29) vs. Buffalo (12-30) at TCU (1-3)	* * *	20 18 32 35 32 22 36 25 19 10 22 21 31 28 31	2-3 3-8 1-2 4-13 1-3 1-5 0-5 3-6 4-7 3-4 2-3 4-8 3-8 3-6 2-8	.667 .375 .500 .308 .333 .200 .000 .500 .571 .750 .667 .500 .375 .500	1-2 1-4 1-2 3-9 1-3 1-4 0-3 1-4 4-7 1-2 0-1 1-4 2-5 2-5 0-5	.500 .250 .500 .333 .250 .000 .250 .571 .500 .000 .250 .400 .400	9-10 0-0 3-4 2-2 3-4 0-0 1-2 2-2 0-0 0-2 0-0 4-6 1-1 1-2	.900 .000 .750 1.000 .750 .000 .500 1.000 .000 .000 .000 .667 1.000 .500	1-5-6 1-1-2 0-1-1 0-0-1 0-0-1 0-2-2 2-1-3 0-1-1 0-0-0 1-0-1 0-3-3 1-3-4 1-0-1 1-3-4	6.0 4.0 3.0 2.5 2.0 1.8 1.9 2.0 1.7 1.6 1.8 1.9 1.9	2 3 4 2 1 3 0 3 5 0 4 3 4 5 2	2 3 3 5 2 0 0 2 0 3 4 4 2 5	2 1 2 7 1 1 1 2 1 3 0 1 1 1 2	0 0 0 0 1 0 0 0 1 0 0 0 0 0	1 1 1 3 2 0 1 1 0 2 0 0 3 1 2 0 0 3	14 7 6 13 6 3 1 9 12 7 4 9 12 9
OPPONENT (DATE) Montana (11-14) Northern Colorado (11-18) Minnesota (11-22) Saint Martin's (11-24) New Orleans (11-26) at San Francisco (11-29) Nevada (12-2) at Boise State (12-6) at Colorado (12-10) Stanford (12-14) at Denver (12-20) at Hawai'i (12-27) vs. Vermont (12-29) vs. Buffalo (12-30) at TCU (1-3) BYU (1-10)	* * * * * * * * * * * * * * * * * * * *	20 18 32 35 32 22 36 25 19 10 22 21 31 28 31	2-3 3-8 1-2 4-13 1-3 1-5 0-5 3-6 4-7 3-4 2-3 4-8 3-8 3-6 2-8 1-4	.667 .375 .500 .308 .333 .200 .000 .500 .571 .750 .667 .500 .375 .500 .250	1-2 1-4 1-2 3-9 1-3 1-4 0-3 1-4 4-7 1-2 0-1 1-4 2-5 2-5 0-5 0-1	.500 .250 .500 .333 .250 .000 .250 .571 .500 .000 .250 .400 .400 .000	9-10 0-0 3-4 2-2 3-4 0-0 1-2 2-2 0-2 0-0 0-2 0-0 4-6 1-1 1-2 1-2	.900 .000 .750 1.000 .750 .000 .500 1.000 .000 .000 .000 .667 1.000 .500	1-5-6 1-1-2 0-1-1 0-0-0 0-1-1 0-2-2 2-1-3 0-1-1 0-0-0 1-0-1 0-3-3 1-3-4 1-0-1 1-3-4 0-1-1	6.0 4.0 3.0 2.5 2.0 1.8 1.9 2.0 1.7 1.6 1.8 1.9 2.0 1.9	2 3 4 2 1 3 0 3 5 0 4 3 4 5 2 1	2 3 3 5 2 0 0 2 0 3 4 4 2 5 1	2 1 2 7 1 1 1 2 1 3 0 1 1 1 2 2 2	0 0 0 0 1 0 0 1 0 0 0 0 0 0	1 1 1 3 2 0 1 1 0 2 0 0 3 1 2 0	14 7 6 13 6 3 1 9 12 7 4 9 12 9 12 9
OPPONENT (DATE) Montana (11-14) Northern Colorado (11-18) Minnesota (11-22) Saint Martin's (11-24) New Orleans (11-26) at San Francisco (11-29) Nevada (12-2) at Boise State (12-6) at Colorado (12-10) Stanford (12-14) at Denver (12-20) at Hawai'i (12-27) vs. Vermont (12-29) vs. Buffalo (12-30) at TCU (1-3)	* * * * * * * * * * * * * * * * * * * *	20 18 32 35 32 22 36 25 19 10 22 21 31 28 31	2-3 3-8 1-2 4-13 1-3 1-5 0-5 3-6 4-7 3-4 2-3 4-8 3-8 3-6 2-8	.667 .375 .500 .308 .333 .200 .000 .500 .571 .750 .667 .500 .375 .500	1-2 1-4 1-2 3-9 1-3 1-4 0-3 1-4 4-7 1-2 0-1 1-4 2-5 2-5 0-5	.500 .250 .500 .333 .250 .000 .250 .571 .500 .000 .250 .400 .400	9-10 0-0 3-4 2-2 3-4 0-0 1-2 2-2 0-0 0-2 0-0 4-6 1-1 1-2	.900 .000 .750 1.000 .750 .000 .500 1.000 .000 .000 .000 .667 1.000 .500	1-5-6 1-1-2 0-1-1 0-0-1 0-0-1 0-2-2 2-1-3 0-1-1 0-0-0 1-0-1 0-3-3 1-3-4 1-0-1 1-3-4	6.0 4.0 3.0 2.5 2.0 1.8 1.9 2.0 1.7 1.6 1.8 1.9 1.9	2 3 4 2 1 3 0 3 5 0 4 3 4 5 2	2 3 3 5 2 0 0 2 0 3 4 4 2 5	2 1 2 7 1 1 1 2 1 3 0 1 1 1 2	0 0 0 0 1 0 0 0 1 0 0 0 0 0	1 1 1 3 2 0 1 1 0 2 0 0 3 1 2 0 0 3	14 7 6 13 6 3 1 9 12 7 4 9 12 9
OPPONENT (DATE) Montana (11-14) Northern Colorado (11-18) Minnesota (11-22) Saint Martin's (11-24) New Orleans (11-26) at San Francisco (11-29) Nevada (12-2) at Boise State (12-6) at Colorado (12-10) Stanford (12-14) at Denver (12-20) at Hawai'i (12-27) vs. Vermont (12-29) vs. Buffalo (12-30) at TCU (1-3) BYU (1-10) UNLV (1-14) at Utah (1-17) Air Force (1-20)	* * * * * * * * * * * * * * * * * * * *	20 18 32 35 32 22 23 6 25 19 10 22 21 31 28 31 19 27 29 25	2-3 3-8 1-2 4-13 1-3 1-5 0-5 3-6 4-7 3-4 2-3 4-8 3-8 3-6 2-8 1-4 2-2 5-7 6-10	.667 .375 .500 .308 .333 .200 .000 .500 .571 .750 .667 .500 .250 .250 1.000 .714 .600	1-2 1-4 1-2 3-9 1-3 1-4 0-3 1-4 4-7 1-2 0-1 1-4 2-5 0-5 0-5 0-1 1-1 1-1 5-8	.500 .250 .500 .333 .250 .000 .250 .571 .500 .000 .250 .400 .000 .000 1.000 1.000 .625	9-10 0-0 3-4 2-2 3-4 0-0 1-2 2-2 0-2 0-0 0-2 0-0 4-6 1-1 1-2 1-2 0-0 0-0	.900 .000 .750 1.000 .750 .000 .500 1.000 .000 .000 .000 .667 1.000 .500 .500 .000	1-5-6 1-1-2 0-1-1 0-1-1 0-0-0 0-1-1 0-2-2 2-1-3 0-1-1 0-0-0 1-0-1 0-3-3 1-3-4 1-0-1 1-3-4 0-1-1 0-5-5 0-3-3 0-0-0	6.0 4.0 3.0 2.5 2.0 1.8 1.9 2.0 1.7 1.6 1.8 1.9 2.0 1.9 2.0 1.9 2.0 2.0 2.0 2.0 2.0 2.0 2.0 2.0 2.0 2.0	2 3 4 2 1 3 0 3 5 0 4 3 4 5 2 1 4 3 0 4 5 0 0 0 0 0 0 0 0 0 0 0 0 0 0 0 0 0	2 3 3 5 2 0 0 2 0 3 4 4 2 5 1 2 1 1 1 1 1 1 1 1 1 1 1 1 1 1 1 1	2 1 2 7 1 1 1 2 1 3 0 1 1 1 2 2 2 2 1 3	0 0 0 0 1 0 0 0 0 0 0 0 0 0	1 1 1 3 2 0 1 1 0 2 0 0 3 1 2 0 0 0 0 0 0 0 0 0 0 0 0 0	14 7 6 13 6 3 1 9 12 7 4 9 12 9 5 3 5 11 17
OPPONENT (DATE) Montana (11-14) Northern Colorado (11-18) Minnesota (11-22) Saint Martin's (11-24) New Orleans (11-26) at San Francisco (11-29) Nevada (12-2) at Boise State (12-6) at Colorado (12-10) Stanford (12-14) at Denver (12-20) at Hawai'i (12-27) vs. Vermont (12-29) vs. Buffalo (12-30) at TCU (1-3) BYU (1-10) UNLV (1-14) at Utah (1-17) Air Force (1-20) at Wyoming (1-24)	* * * * * * * * * * * * * * * * * * * *	20 18 32 35 32 22 36 25 19 10 22 21 31 28 31 19 27 29 25 36	2-3 3-8 1-2 4-13 1-5 0-5 3-6 4-7 3-4 2-3 4-8 3-6 2-8 1-4 2-2 5-7 6-10 8-15	.667 .375 .500 .308 .333 .200 .000 .500 .571 .750 .667 .500 .250 .250 1.000 .714 .600 .533	1-2 1-4 1-2 3-9 1-3 1-4 0-3 1-4 4-7 1-2 0-1 1-4 2-5 2-5 0-5 1-1 1-1 5-8 3-8	.500 .250 .500 .333 .250 .000 .250 .571 .500 .000 .250 .400 .000 .000 1.000 .625 .375	9-10 0-0 3-4 2-2 3-4 0-0 1-2 2-2 0-2 0-0 0-2 0-0 1-1 1-2 1-2 0-0 0-0 0-0 0-0	.900 .000 .750 1.000 .750 .000 .500 1.000 .000 .000 .000 .667 1.000 .500 .000 .000	1-5-6 1-1-2 0-1-1 0-0-0 0-1-1 0-2-2 2-1-3 0-1-1 0-0-1 1-0-1 1-3-4 1-0-1 1-3-4 0-1-1 0-5-5 0-3-3 0-0-0	6.0 4.0 3.0 2.5 2.0 1.8 1.9 2.0 1.7 1.6 1.8 1.9 2.0 1.9 2.1 2.2 2.1 2.2	2 3 4 2 1 3 0 3 5 0 4 3 4 5 2 1 4 3 0 5 2 1 5 2 1 5 2 1 5 2 1 5 2 5 5 5 5 5 5	2 3 3 3 5 2 0 0 2 0 2 0 3 4 4 2 5 1 1 1 1 1 2 1 1 1 1 1 1 1 1 1 1 1 1	2 1 2 7 1 1 1 1 2 1 3 0 1 1 1 2 2 2 1 3 2 2 2 2 2 2 2 2 2 2 2 2	0 0 0 0 1 0 0 0 0 0 0 0 0 0 0 0	1 1 1 3 2 0 1 1 1 0 2 0 0 3 1 2 0 0 0 0 0 0 0 0 0 0 0 0 0 0	14 7 6 13 6 3 1 9 12 7 4 9 12 9 5 3 5 11 17 21
OPPONENT (DATE) Montana (11-14) Northern Colorado (11-18) Minnesota (11-22) Saint Martin's (11-24) New Orleans (11-26) at San Francisco (11-29) Nevada (12-2) at Boise State (12-6) at Colorado (12-10) Stanford (12-14) at Denver (12-20) at Hawai'i (12-27) vs. Vermont (12-29) vs. Buffalo (12-30) at TCU (1-3) BYU (1-10) UNLV (1-14) at Utah (1-17) Air Force (1-20) at Wooming (1-24) at New Mexico (1-28)	* * * * * * * * * * * * * * * * * * * *	20 18 32 35 32 22 36 25 19 10 22 21 31 28 31 19 27 29 25 36 33 33 33 34 35 36 37 37 38 39 30 30 30 30 30 30 30 30 30 30	2-3 3-8 1-2 4-13 1-5 0-5 3-6 4-7 3-4 2-3 4-8 3-8 3-6 2-8 1-4 2-2 5-7 6-10 8-15 5-12	.667 .375 .500 .308 .333 .200 .500 .571 .750 .667 .500 .250 .250 1.000 .714 .600 .533 .417	1-2 1-4 1-2 3-9 1-3 1-4 0-3 1-4 4-7 1-2 0-1 1-4 2-5 0-5 0-1 1-1 1-1 5-8 3-8 2-5	.500 .250 .500 .333 .333 .250 .000 .571 .500 .000 .250 .400 .000 .000 1.000 1.000 .625 .375	9-10 0-0 3-4 2-2 3-4 0-0 1-2 2-2 0-0 0-2 0-0 4-6 1-1 1-2 1-2 0-0 0-0 0-0 2-3 3-4	.900 .000 .750 1.000 .750 .000 .500 1.000 .000 .000 .000 .500 .5	1-5-6 1-1-2 0-1-1 0-0-0 0-1-1 0-2-2 2-1-3 0-1-1 0-0-0 1-0-1 1-3-4 1-0-1 1-3-4 0-1-1 0-5-5 0-3-3 0-0-0 1-3-4 1-2-3	6.0 4.0 3.0 2.5 2.0 1.8 1.9 2.0 1.7 1.6 1.8 1.9 2.0 1.9 2.0 2.0 2.0 2.0 2.0 2.0 2.0 2.0 2.0 2.0	2 3 4 2 1 3 0 3 5 0 4 3 4 5 2 1 4 3 0 5 3 4 5 3 6 5 3 6 5 3 6 5 3 6 5 3 6 5 3 6 5 3 6 5 3 5 3	2 3 3 5 2 0 0 2 0 3 4 4 2 5 1 1 2 1 1 2 1 1 2 1 1 1 1 2 1 1 1 1	2 1 2 7 1 1 1 2 1 3 0 1 1 1 2 2 2 2 2 1 3 3 2 3 2 3 2 3 2 3 2	0 0 0 0 1 0 0 0 0 0 0 0 0 0 0 0 0 0 0 0	1 1 1 3 2 0 0 1 1 0 2 0 0 0 3 1 2 0 0 0 0 0 0 0 0 0 0 0 0 0 0 0 0 0 0	14 7 6 13 6 3 1 9 12 7 4 9 12 9 5 3 5 11 17 21 15
OPPONENT (DATE) Montana (11-14) Northern Colorado (11-18) Minnesota (11-22) Saint Martin's (11-24) New Orleans (11-26) at San Francisco (11-29) Nevada (12-2) at Boise State (12-6) at Colorado (12-10) Stanford (12-14) at Denver (12-20) at Hawai'i (12-27) vs. Vermont (12-29) vs. Buffalo (12-30) at TCU (1-3) BYU (1-10) UNLV (1-14) at Utah (1-17) Air Force (1-20) at Wyoming (1-24)	* * * * * * * * * * * * * * * * * * * *	20 18 32 35 32 22 36 25 19 10 22 21 31 28 31 19 27 29 25 36	2-3 3-8 1-2 4-13 1-5 0-5 3-6 4-7 3-4 2-3 4-8 3-6 2-8 1-4 2-2 5-7 6-10 8-15	.667 .375 .500 .308 .333 .200 .000 .500 .571 .750 .667 .500 .250 .250 1.000 .714 .600 .533	1-2 1-4 1-2 3-9 1-3 1-4 0-3 1-4 4-7 1-2 0-1 1-4 2-5 2-5 0-5 1-1 1-1 5-8 3-8	.500 .250 .500 .333 .250 .000 .250 .571 .500 .000 .250 .400 .000 .000 1.000 .625 .375	9-10 0-0 3-4 2-2 3-4 0-0 1-2 2-2 0-2 0-0 0-2 0-0 1-1 1-2 1-2 0-0 0-0 0-0 0-0	.900 .000 .750 1.000 .750 .000 .500 1.000 .000 .000 .000 .667 1.000 .500 .000 .000	1-5-6 1-1-2 0-1-1 0-0-0 0-1-1 0-2-2 2-1-3 0-1-1 0-0-1 1-0-1 1-3-4 1-0-1 1-3-4 0-1-1 0-5-5 0-3-3 0-0-0	6.0 4.0 3.0 2.5 2.0 1.8 1.9 2.0 1.7 1.6 1.8 1.9 2.0 1.9 2.1 2.2 2.1 2.2	2 3 4 2 1 3 0 3 5 0 4 3 4 5 2 1 4 3 0 5 2 1 5 2 1 5 2 1 5 2 1 5 2 5 5 5 5 5 5	2 3 3 3 5 2 0 0 2 0 2 0 3 4 4 2 5 1 1 1 1 1 2 1 1 1 1 1 1 1 1 1 1 1 1	2 1 2 7 1 1 1 1 2 1 3 0 1 1 1 2 2 2 1 3 2 2 2 2 2 2 2 2 2 2 2 2	0 0 0 0 1 0 0 0 0 0 0 0 0 0 0 0	1 1 1 3 2 0 1 1 1 0 2 0 0 3 1 2 0 0 0 0 0 0 0 0 0 0 0 0 0 0	14 7 6 13 6 3 1 9 12 7 4 9 12 9 5 3 5 11 17 21
OPPONENT (DATE) Montana (11-14) Northern Colorado (11-18) Minnesota (11-22) Saint Martin's (11-24) New Orleans (11-26) at San Francisco (11-29) Nevada (12-2) at Boise State (12-6) at Colorado (12-10) Stanford (12-14) at Denver (12-20) at Hawai'i (12-27) vs. Vermont (12-29) vs. Buffalo (12-30) at TCU (1-3) BYU (1-10) UNLV (1-14) at Utah (1-17) Air Force (1-20) at Wyoming (1-24) at New Mexico (1-28) San Diego State (1-31) TCU (2-7) at BYU (2-11)		20 18 32 35 32 22 36 25 10 22 21 31 28 31 19 27 29 25 36 33 25 36 37 29 29 20 20 20 20 20 20 20 20 20 20	2-3 3-8 1-2 4-13 1-5 0-5 3-6 4-7 3-4 2-3 4-8 3-6 2-8 1-4 2-2 5-7 6-10 8-15 5-12 1-6 4-7 8-15 5-12 1-6 1-8 4-10	.667 .375 .500 .308 .333 .200 .500 .571 .750 .667 .500 .250 .250 1.000 .250 1.000 .714 .600 .533 .417 .625 .400	1-2 1-4 1-2 3-9 1-3 1-4 0-3 1-4 4-7 1-2 0-1 1-4 2-5 0-5 0-1 1-1 1-5-8 3-8 2-5 0-1 1-4	.500 .250 .500 .333 .333 .250 .000 .250 .571 .500 .000 .250 .400 .000 .000 1.000 .625 .375 .400 .000 .000	9-10 0-0 3-4 0-0 1-2 2-2 0-0 0-2 0-0 0-2 0-0 1-1 1-2 1-2 1-2 0-0 0-0 0-0 2-3 3-4 0-0 6-8 0-0	.900 .000 .750 1.000 .750 .000 .500 1.000 .000 .000 .000 .667 1.000 .500 .000 .000 .000 .000 .000 .00	1-5-6 1-1-2 0-1-1 0-0-0 0-1-1 0-2-2 2-1-3 0-1-1 0-0-1 1-0-1 0-3-3 1-3-4 1-0-1 1-3-4 0-1-1 0-5-5 0-3-3 0-0-0 1-3-4 1-2-3 0-0-1	6.0 4.0 3.0 2.5 2.0 1.8 1.9 2.0 1.7 1.6 1.8 1.9 2.0 1.9 2.0 2.1 2.2 2.1 2.2 2.1 2.2 2.2 2.2	2 3 4 2 1 3 0 3 5 0 4 3 4 5 2 1 4 3 0 5 3 1 0 0 5 3 1 0 0 0 0 0 0 0 0 0 0 0 0 0 0 0 0 0 0	2 3 3 3 5 2 0 0 2 0 3 4 4 4 2 5 1 1 1 1 4 4 4 2 2 3 3 1 1 1 4 4 4 4 4 4 4 4 4 4 4 4 4 4 4	2 1 2 7 1 1 1 1 2 1 3 0 0 1 1 1 2 2 2 2 2 1 3 2 3 2 3 2 3 2 3 3 2 3 2	0 0 0 0 1 1 0 0 0 0 0 0 0 0 0 0 0 0 0 0	1 1 1 1 3 2 0 0 1 1 0 0 2 0 0 0 0 0 0 0 0 0 0 0 0	14 7 6 13 6 3 1 9 12 7 4 9 12 9 5 3 5 11 17 21 15 2
OPPONENT (DATE) Montana (11-14) Northern Colorado (11-18) Minnesota (11-22) Saint Martin's (11-24) New Orleans (11-26) at San Francisco (11-29) Nevada (12-2) at Boise State (12-6) at Colorado (12-10) Stanford (12-10) Stanford (12-14) at Denver (12-20) at Hawai'i (12-27) vs. Vermont (12-29) vs. Buffalo (12-30) at TCU (1-3) BYU (1-10) UNLV (1-14) at Utah (1-17) Air Force (1-20) at Wyoming (1-24) at New Mexico (1-28) San Diego State (1-31) TCU (2-7) at BYU (2-11) at UNLV (2-14)		20 18 32 35 32 22 36 25 19 10 22 21 31 28 31 19 27 29 25 36 33 25 36	2-3 3-8 1-2 4-13 1-3 1-5 0-5 3-6 4-7 3-4 2-3 4-8 3-6 2-8 1-4 2-2 5-7 6-10 8-15 5-12 1-6 5-8	.667 .375 .500 .308 .333 .333 .500 .500 .571 .750 .667 .500 .250 .250 .250 .250 .250 .250 .417 .603 .417 .625	1-2 1-4 1-2 3-9 1-3 1-4 0-3 1-4 4-7 1-2 0-1 1-4 2-5 2-5 0-5 0-1 1-1 1-1 5-8 3-8 2-5 0-3 0-1	.500 .250 .500 .333 .333 .250 .000 .250 .000 .250 .400 .000 .000 .000 .000 .000 .000 .0	9-10 0-0 3-4 2-2 3-4 0-0 1-2 2-2 0-0 0-2 0-0 4-6 1-1 1-2 1-2 0-0 0-0 0-0 2-3 3-4 0-0 6-8	.900 .000 .750 1.000 .750 .000 .500 1.000 .000 .000 .000 .000	1-5-6 1-1-2 0-1-1 0-1-1 0-0-0 0-1-1 0-2-2 2-1-3 0-1-1 0-3-3 1-3-4 1-0-1 1-3-4 0-1-1 0-5-5 0-3-3 0-0-0 1-3-4 1-2-3 0-0-0 0-1-1	6.0 4.0 3.0 2.5 2.0 1.8 1.9 2.0 1.7 1.6 1.8 1.9 2.0 2.0 1.2 2.1 2.2 2.1 2.2 2.1 2.2	2 3 4 2 1 3 0 3 5 0 4 3 4 5 2 1 4 3 0 5 5 1 1 4 5 5 1 1 1 1 1 0 1 1 1 1 1 1 1 1 1 1 1 1	2 3 3 5 5 2 0 0 2 0 3 4 4 4 2 5 1 1 1 1 1 1 1 1 4 4 2 1 1 1 1 1 1 1 1 1	2 1 2 7 1 1 1 1 2 1 3 0 0 1 1 1 2 2 2 2 2 1 3 3 2 3 3 3 3 3 3 3 3	0 0 0 0 1 1 0 0 0 0 0 0 0 0 0 0 0 0 0 0	1 1 1 1 3 2 0 0 1 1 1 0 0 0 0 0 0 0 0 0 0 0 0 0 0	14 7 6 13 6 3 1 9 12 7 4 9 12 9 5 3 5 11 17 21 15 2
OPPONENT (DATE) Montana (11-14) Northern Colorado (11-18) Minnesota (11-22) Saint Martin's (11-24) New Orleans (11-26) at San Francisco (11-29) Nevada (12-2) at Boise State (12-6) at Colorado (12-10) Stanford (12-14) at Denver (12-20) at Hawai'i (12-27) vs. Vermont (12-29) vs. Buffalo (12-30) at TCU (1-3) BYU (1-10) UNLV (1-14) at Utah (1-17) Air Force (1-20) at Wyoming (1-24) at New Mexico (1-28) San Diego State (1-31) TCU (2-7) at BYU (2-11) at UNLV (2-14) Utah (2-18)	* * * * * * * * * * * * * * * * * * *	20 18 32 35 32 22 36 25 10 22 21 31 28 31 19 27 29 25 36 33 25 36 32 29 29 29 29 20 20 20 20 20 20 20 20 20 20 20 20 20	2-3 3-8 1-2 4-13 1-5 0-5 3-6 4-7 3-4 2-3 4-8 3-6 2-8 1-4 2-2 5-7 6-10 8-15 5-12 1-6 4-7 8-15 5-12 1-6 1-8 4-10	.667 .375 .500 .308 .333 .200 .500 .571 .750 .667 .500 .250 .250 1.000 .250 1.000 .714 .600 .533 .417 .625 .400	1-2 1-4 1-2 3-9 1-3 1-4 0-3 1-4 4-7 1-2 0-1 1-4 2-5 0-5 0-1 1-1 1-5-8 3-8 2-5 0-1 1-4	.500 .250 .500 .333 .333 .250 .000 .250 .571 .500 .000 .250 .400 .000 .000 1.000 .625 .375 .400 .000 .000	9-10 0-0 3-4 0-0 1-2 2-2 0-0 0-2 0-0 0-2 0-0 1-1 1-2 1-2 1-2 0-0 0-0 0-0 2-3 3-4 0-0 6-8 0-0	.900 .000 .750 1.000 .750 .000 .500 1.000 .000 .000 .000 .667 1.000 .500 .000 .000 .000 .000 .000 .00	1-5-6 1-1-2 0-1-1 0-0-0 0-1-1 0-2-2 2-1-3 0-1-1 0-0-1 1-0-1 0-3-3 1-3-4 1-0-1 1-3-4 0-1-1 0-5-5 0-3-3 0-0-0 1-3-4 1-2-3 0-0-1	6.0 4.0 3.0 2.5 2.0 1.8 1.9 2.0 1.7 1.6 1.8 1.9 2.0 1.9 2.0 2.1 2.2 2.1 2.2 2.1 2.2 2.2 2.2	2 3 4 2 1 3 0 3 5 0 4 3 4 5 2 1 4 3 0 5 3 1 0 0 5 3 1 0 0 0 0 0 0 0 0 0 0 0 0 0 0 0 0 0 0	2 3 3 3 5 2 0 0 2 0 3 4 4 4 2 5 1 1 1 1 4 4 4 2 2 3 3 1 1 1 4 4 4 4 4 4 4 4 4 4 4 4 4 4 4	2 1 2 7 1 1 1 1 2 1 3 0 0 1 1 1 2 2 2 2 2 1 3 2 3 2 3 2 3 2 3 3 2 3 2	0 0 0 0 1 1 0 0 0 0 0 0 0 0 0 0 0 0 0 0	1 1 1 1 3 2 0 0 1 1 0 0 2 0 0 0 0 0 0 0 0 0 0 0 0	14 7 6 13 6 3 1 9 12 7 4 9 12 9 5 3 5 11 17 21 15 2
OPPONENT (DATE) Montana (11-14) Northern Colorado (11-18) Minnesota (11-22) Saint Martin's (11-24) New Orleans (11-26) at San Francisco (11-29) Nevada (12-2) at Boise State (12-6) at Colorado (12-10) Stanford (12-14) at Denver (12-20) at Hawai'i (12-27) vs. Vermont (12-29) vs. Buffalo (12-30) at TCU (1-3) BYU (1-10) UNLV (1-14) at Idha (1-17) Air Force (1-20) at Wyoming (1-24) at New Mexico (1-28) San Diego State (1-31) TCU (2-7) at BYU (2-11) at UNLV (2-14) Utah (2-18) at Air Force (2-21)	* * * * * * * * * * * * * * * * * * *	20 18 32 35 32 22 36 25 10 22 21 31 28 31 19 27 29 25 36 33 25 36 32 29 29 29 29 20 20 20 20 20 20 20 20 20 20 20 20 20	2-3 3-8 1-2 4-13 1-5 0-5 3-6 4-7 3-4 2-3 4-8 3-6 2-8 1-4 2-2 5-7 6-10 8-15 5-12 1-6 4-7 8-15 5-12 1-6 1-8 4-10	.667 .375 .500 .308 .333 .200 .500 .571 .750 .667 .500 .250 .250 1.000 .250 1.000 .714 .600 .533 .417 .625 .400	1-2 1-4 1-2 3-9 3-9 1-3 1-4 0-3 1-4 4-7 1-2 0-1 1-4 2-5 0-5 0-1 1-1 1-5-8 3-8 2-5 0-1 1-4	.500 .250 .500 .333 .333 .250 .000 .250 .571 .500 .000 .250 .400 .000 .000 1.000 .625 .375 .400 .000 .000	9-10 0-0 3-4 0-0 1-2 2-2 0-0 0-2 0-0 0-2 0-0 1-1 1-2 1-2 1-2 0-0 0-0 0-0 2-3 3-4 0-0 6-8 0-0	.900 .000 .750 1.000 .750 .000 .500 1.000 .000 .000 .000 .667 1.000 .500 .000 .000 .000 .000 .000 .00	1-5-6 1-1-2 0-1-1 0-0-0 0-1-1 0-2-2 2-1-3 0-1-1 0-0-1 1-0-1 0-3-3 1-3-4 1-0-1 1-3-4 0-1-1 0-5-5 0-3-3 0-0-0 1-3-4 1-2-3 0-0-1	6.0 4.0 3.0 2.5 2.0 1.8 1.9 2.0 1.7 1.6 1.8 1.9 2.0 1.9 2.0 2.1 2.2 2.1 2.2 2.1 2.2 2.2 2.2	2 3 4 2 1 3 0 3 5 0 4 3 4 5 2 1 4 3 0 5 3 1 0 0 5 3 1 0 0 0 0 0 0 0 0 0 0 0 0 0 0 0 0 0 0	2 3 3 3 5 2 0 0 2 0 3 4 4 4 2 5 1 1 1 1 4 4 4 2 2 3 3 1 1 1 4 4 4 4 4 4 4 4 4 4 4 4 4 4 4	2 1 2 7 1 1 1 1 2 1 3 0 0 1 1 1 2 2 2 2 2 1 3 2 3 2 3 2 3 2 3 3 2 3 2	0 0 0 0 1 1 0 0 0 0 0 0 0 0 0 0 0 0 0 0	1 1 1 1 3 2 0 0 1 1 0 0 2 0 0 0 0 0 0 0 0 0 0 0 0	14 7 6 13 6 3 1 9 12 7 4 9 12 9 5 3 5 11 17 21 15 2
OPPONENT (DATE) Montana (11-14) Northern Colorado (11-18) Minnesota (11-22) Saint Martin's (11-24) New Orleans (11-26) at San Francisco (11-29) Nevada (12-2) at Boise State (12-6) at Colorado (12-10) Stanford (12-14) at Denver (12-20) at Hawai'i (12-27) vs. Vermont (12-29) vs. Buffalo (12-30) at TCU (1-3) BYU (1-10) UNLV (1-14) at Utah (1-17) Air Force (1-20) at Wyoming (1-24) at New Mexico (1-28) San Diego State (1-31) TCU (2-7) at BYU (2-11) at UNLV (2-14) Utah (2-18) Utah (2-19) UNLV (2-11) Expression of the color of	* * * * * * * * * * * * * * * * * * *	20 18 32 35 32 22 36 25 10 22 21 31 28 31 19 27 29 25 36 33 25 36 32 29 29 29 29 20 20 20 20 20 20 20 20 20 20 20 20 20	2-3 3-8 1-2 4-13 1-5 0-5 3-6 4-7 3-4 2-3 4-8 3-6 2-8 1-4 2-2 5-7 6-10 8-15 5-12 1-6 4-7 8-15 5-12 1-6 1-8 4-10	.667 .375 .500 .308 .333 .200 .500 .571 .750 .667 .500 .250 .250 1.000 .250 1.000 .714 .600 .533 .417 .625 .400	1-2 1-4 1-2 3-9 3-9 1-3 1-4 0-3 1-4 4-7 1-2 0-1 1-4 2-5 0-5 0-1 1-1 1-5-8 3-8 2-5 0-1 1-4	.500 .250 .500 .333 .333 .250 .000 .250 .571 .500 .000 .250 .400 .000 .000 1.000 .625 .375 .400 .000 .000	9-10 0-0 3-4 0-0 1-2 2-2 0-0 0-2 0-0 0-2 0-0 1-1 1-2 1-2 1-2 0-0 0-0 0-0 2-3 3-4 0-0 6-8 0-0	.900 .000 .750 1.000 .750 .000 .500 1.000 .000 .000 .000 .667 1.000 .500 .000 .000 .000 .000 .000 .00	1-5-6 1-1-2 0-1-1 0-0-0 0-1-1 0-2-2 2-1-3 0-1-1 0-0-1 1-0-1 0-3-3 1-3-4 1-0-1 1-3-4 0-1-1 0-5-5 0-3-3 0-0-0 1-3-4 1-2-3 0-0-1	6.0 4.0 3.0 2.5 2.0 1.8 1.9 2.0 1.7 1.6 1.8 1.9 2.0 1.9 2.0 2.1 2.2 2.1 2.2 2.1 2.2 2.2 2.2	2 3 4 2 1 3 0 3 5 0 4 3 4 5 2 1 4 3 0 5 3 1 0 0 5 3 1 0 0 0 0 0 0 0 0 0 0 0 0 0 0 0 0 0 0	2 3 3 3 5 2 0 0 2 0 3 4 4 4 2 5 1 1 1 1 4 4 4 2 2 3 3 1 1 1 4 4 4 4 4 4 4 4 4 4 4 4 4 4 4	2 1 2 7 1 1 1 1 2 1 3 0 0 1 1 1 2 2 2 2 2 1 3 2 3 2 3 2 3 2 3 3 2 3 2	0 0 0 0 1 1 0 0 0 0 0 0 0 0 0 0 0 0 0 0	1 1 1 1 3 2 0 0 1 1 0 0 2 0 0 0 0 0 0 0 0 0 0 0 0	14 7 6 13 6 3 1 9 12 7 4 9 12 9 5 3 5 11 17 21 15 2
OPPONENT (DATE) Montana (11-14) Morthern Colorado (11-18) Minnesota (11-22) Saint Martin's (11-24) New Orleans (11-26) at San Francisco (11-29) Nevada (12-2) at Boise State (12-6) at Colorado (12-10) Stanford (12-14) at Denver (12-20) at Hawai'i (12-27) vs. Vermont (12-29) vs. Buffalo (12-30) at TCU (1-3) BYU (1-10) UNLV (1-14) at Utah (1-17) Air Force (1-20) at Wyoming (1-24) at New Mexico (1-28) San Diego State (1-31) TCU (2-7) at BYU (2-11) at UNLV (2-14) Utah (2-18) at Air Force (2-21) Wyoming (2-25) New Mexico (2-28) at San Diego State (3-4)	· · · · · · · · · · · · · · · · · · ·	20 18 32 35 32 22 36 25 10 22 21 31 28 31 19 27 29 25 36 33 25 36 32 29 29 29 29 20 20 20 20 20 20 20 20 20 20 20 20 20	2-3 3-8 1-2 4-13 1-5 0-5 3-6 4-7 3-4 2-3 4-8 3-6 2-8 1-4 2-2 5-7 6-10 8-15 5-12 1-6 4-7 8-15 5-12 1-6 1-8 4-10	.667 .375 .500 .308 .333 .200 .500 .571 .750 .667 .500 .250 .250 1.000 .250 1.000 .714 .600 .533 .417 .625 .400	1-2 1-4 1-2 3-9 3-9 1-3 1-4 0-3 1-4 4-7 1-2 0-1 1-4 2-5 0-5 0-1 1-1 1-5-8 3-8 2-5 0-1 1-4	.500 .250 .500 .333 .333 .250 .000 .250 .571 .500 .000 .250 .400 .000 .000 1.000 .625 .375 .400 .000 .000	9-10 0-0 3-4 0-0 1-2 2-2 0-0 0-2 0-0 0-2 0-0 1-1 1-2 1-2 1-2 0-0 0-0 0-0 2-3 3-4 0-0 6-8 0-0	.900 .000 .750 1.000 .750 .000 .500 1.000 .000 .000 .000 .667 1.000 .500 .000 .000 .000 .000 .000 .00	1-5-6 1-1-2 0-1-1 0-0-0 0-1-1 0-2-2 2-1-3 0-1-1 0-0-1 1-0-1 0-3-3 1-3-4 1-0-1 1-3-4 0-1-1 0-5-5 0-3-3 0-0-0 1-3-4 1-2-3 0-0-1	6.0 4.0 3.0 2.5 2.0 1.8 1.9 2.0 1.7 1.6 1.8 1.9 2.0 1.9 2.0 2.1 2.2 2.1 2.2 2.1 2.2 2.2 2.2	2 3 4 2 1 3 0 3 5 0 4 3 4 5 2 1 4 3 0 5 3 1 0 0 5 3 1 0 0 0 0 0 0 0 0 0 0 0 0 0 0 0 0 0 0	2 3 3 3 5 2 0 0 2 0 3 4 4 4 2 5 1 1 1 1 4 4 4 2 2 3 3 1 1 1 4 4 4 4 4 4 4 4 4 4 4 4 4 4 4	2 1 2 7 1 1 1 1 2 1 3 0 0 1 1 1 2 2 2 2 2 1 3 2 3 2 3 2 3 2 3 2 3	0 0 0 0 1 1 0 0 0 0 0 0 0 0 0 0 0 0 0 0	1 1 1 1 3 2 0 0 1 1 0 0 2 0 0 0 0 0 0 0 0 0 0 0 0	14 7 6 13 6 3 1 9 12 7 4 9 12 9 5 3 5 11 17 21 15 2
OPPONENT (DATE) Montana (11-14) Northern Colorado (11-18) Minnesota (11-22) Saint Martin's (11-24) New Orleans (11-26) at San Francisco (11-29) Nevada (12-2) at Boise State (12-6) at Colorado (12-10) Stanford (12-14) at Denver (12-20) at Hawai'i (12-27) vs. Vermont (12-29) vs. Buffalo (12-30) at TCU (1-3) BYU (1-10) UNLV (1-14) at Utah (1-17) Air Force (1-20) at Wyoming (1-24) at New Mexico (1-28) San Diego State (1-31) TCU (2-7) at BYU (2-11) at UNLV (2-14) Utah (2-18) at Air Force (2-21) Wyoming (2-25) New Mexico (2-28) at San Diego State (3-4) vs. Air Force (3-11)		20 18 32 35 35 32 22 36 25 19 10 22 21 31 19 27 29 25 36 33 25 36 25 25 25 27 29 29 20 20 20 20 20 20 20 20 20 20 20 20 20	2-3 3-8 1-2 4-13 1-5 0-5 3-6 4-7 3-4 2-3 4-8 3-6 2-8 1-4 2-2 5-7 6-10 8-15 5-12 1-6 4-7 8-15 5-12 1-6 1-8 4-10	.667 .375 .500 .000 .571 .750 .667 .500 .375 .500 .250 .714 .600 .714 .600 .533 .417 .167 .625 .400 .250	1-2 1-4 1-2 3-9 1-3 1-4 4-7 1-2 1-4 2-5 2-5 0-1 1-1 1-1 1-1 1-5-8 3-8 2-5 0-3 0-1 1-4 1-4	.500 .250 .500 .333 .333 .250 .000 .571 .500 .000 .000 .000 .000 .000 .000 .00	9-10 0-0 3-4 0-0 1-2 2-2 0-0 0-2 0-0 0-2 0-0 1-1 1-2 1-2 1-2 0-0 0-0 0-0 2-3 3-4 0-0 6-8 0-0	.900 .000 .750 1.000 .750 .000 .500 1.000 .000 .000 .000 .667 1.000 .500 .000 .000 .000 .000 .000 .00	1-5-6 1-1-2 0-1-1 0-1-1 0-0-0 0-1-1 0-2-2 2-1-3 0-1-1 0-3-3 1-3-4 1-0-1 1-3-4 0-1-1 0-5-5 0-3-3 0-0-0 1-3-4 1-2-3 0-0-0	6.0 4.0 3.0 2.5 2.0 1.8 1.9 2.0 1.7 1.6 1.8 1.9 2.0 1.9 2.0 2.1 2.2 2.1 2.2 2.1 2.2 2.2 2.2	2 3 4 2 1 3 0 3 5 0 4 3 4 5 2 1 4 3 0 5 3 1 0 0 5 3 1 0 0 0 0 0 0 0 0 0 0 0 0 0 0 0 0 0 0	2 3 3 3 5 2 0 0 2 0 3 4 4 4 2 5 1 1 1 1 4 4 4 2 2 3 3 1 1 1 4 4 4 4 4 4 4 4 4 4 4 4 4 4 4	2 1 2 7 1 1 1 1 2 1 3 0 0 1 1 1 2 2 2 2 2 1 3 2 3 2 3 2 3 2 3 2 3	0 0 0 0 1 1 0 0 0 0 0 0 0 0 0 0 0 0 0 0	1 1 1 1 3 2 0 0 1 1 0 0 2 0 0 0 0 0 0 0 0 0 0 0 0	14 7 6 13 6 3 1 9 12 7 4 9 12 9 5 3 5 11 17 21 15 2





CAREER HIGHS Minutes

38 vs. San Francisco (11/29/09)

Points 24 vs. San Francisco (11/29/09)

Rebounds

10 on two occasions

Assists

5 on three occasions

Blocks 3 at UNLV (02/20/10)

Steals

3 on three occasions

Field Goals

7 on three occasions

Field-Goal Attempts 13 vs. Vermont (12/29/08)

Three-Pointers

Free Throws

12 on two occasions

TOTAL......60-33

1328 22.1 155 316 .491



2009-10 (JUNIOR): Averaged double figures in scoring at 10.5 points a contest, which ranked third on the team and in the top 20 in the Mountain West Conference...Scored in every game, including double figures 16 times and 20 or more points four times...Connected on more than half of his shots, successfully making 51.8 percent (102-of-197)...Scored a career-high 24 points vs. San Francisco on Nov. 29, shooting 12-of-14 from the free-throw line...Attempted 244 free throws, seventh most in CSU history...Averaged 5.0 rebounds a contest, second on the team...Ranked seventh in the MWC with 68 offensive rebounds... Blocked nine shots...Recorded 35 steals, second most on the team...Appeared in 32 games, starting 31 for the Rams... Averaged 25.8 minutes a game.

2008-09 (SOPHOMORE): Recorded playing time in 28 games, including two starts... Averaged 18 minutes per game... Shot .445 from the floor, good for second best on the team among players with at least 100 attempts... Averaged 6.5 points per game... Scored in final 27 games, failing to score in just the first game of the season... Scored in double figures seven times, including 18 points against Nevada on Dec. 2... During a three-game stretch from Dec. 20-29, scored in double figures each game, averaging 11.33 points... One of three players to pull down more than 100 rebounds on the season (102)... Recorded nearly as many offensive rebounds (49) as defensive (53).

2007-08 (FRESHMAN): Attended Colby Community College in Colby, Kan.

HIGH SCHOOL: Attended Broadmoor High School in Baton Rouge, La...Was a two-time all-district and all-metro player for the Buccaneers...All-state honorable mention...Team captain in 2005-06...Totaled over 1,000 points and 500 rebounds in his career.

PERSONAL: Born Oct. 8, 1988, in Baton Rouge, La...Son of Regina Franklin...Has three brothers, Eric (22), Darrell Campbell (16) and Dervon Campbell (11)...Has three sisters, Camille Campbell (13), Regina Campbell (14) and Makayla Campbell (9)...Liberal arts major with a minor in sociology.

FRANKLIN'S CAREER TOTALS AT CSU TOTAL 3-PTS REBOUNDS Year GP-GS Min Avg 3FG FGA Pct FG FGA Pct Off Def Tot Avg PF-FO A TO Blk Stl Pts Avg FT FTA Pct 18.0 53 119 .445 .000 75 110 .682 102 3.6 65-1 17 41 7 18 181 6.5 2009-10 32-31 .000 133 244 824 25.8 102 197 .518 93 161 5.0 81-2 42 72 9 35 337 10.5

208 354

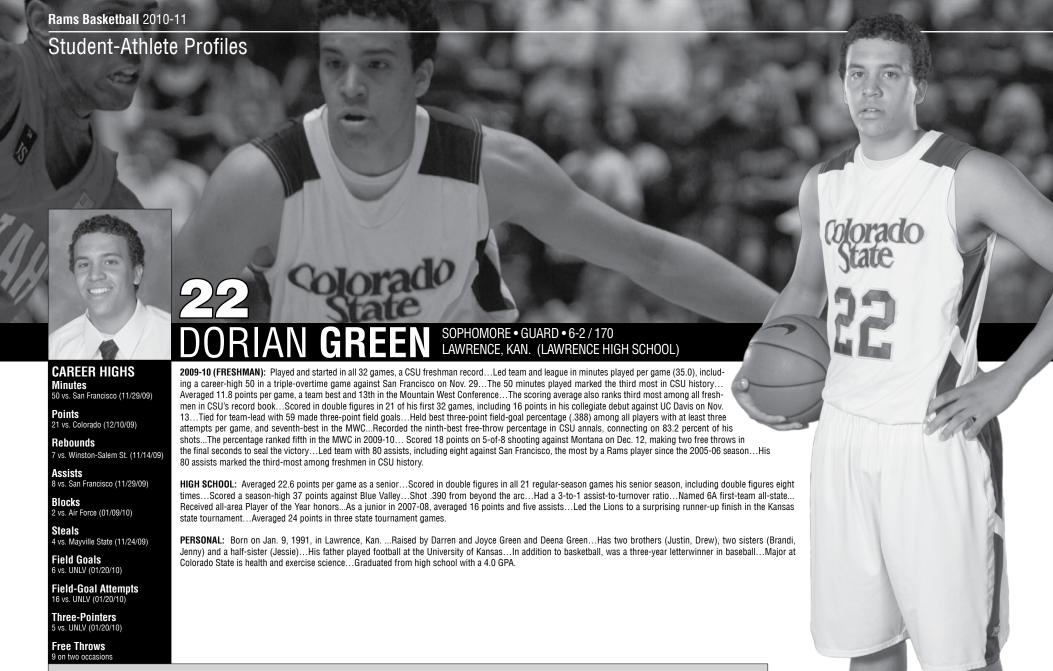
.000

Colorado State University Basketball [38]

117 146 263 4.4 146-3 59 113 16 53 518

0000 40 / 11	uuuon)																
2009-10 (J		CTADT	ВЛІВІ	EC EA	пст	20.24	пст	ET ETA	пст	OD DD T	AVC	DE		то	DI V	еті	пте
OPPONENT		START	MIN		PCT.	3G-3A		FT-FTA	PCT.	OR-DR-T	AVG	PF	A	T0	BLK	STL	PTS
vs UC Davis	s (11-13) Salem St. (11-14	1) *	19 29	1-3 1-3	.333	0-0 0-0	.000	5-8 5-7	.625 .714	2-3-5 5-4-9	5.0 7.0	4	1	0 4	0	3 2	7 7
at Oregon (*	28	3-10	.300	0-0	.000	2-3	.667	4-4-8	7.3	3	0	3	2	1	8
	State (11-20)	*	20	1-1	1.000	0-0	.000	4-9	.444	1-1-2	6.0	4	0	1	0	1	6
Mayville Sta	. ,	*	19	4-7	.571	0-0	.000	1-5	.200	1-3-4	5.6	1	1	2	0	1	9
San Francis	, ,	*	38	6-10	.600	0-0	.000	12-14	.857	5-2-7	5.8	4	2	3	2	0	24
at Northern	Colorado (12-1	1) *	27	3-8	.375	0-0	.000	4-9	.444	8-2-10	6.4	3	2	2	0	1	10
Denver (12-	-5)		14	3-3	1.000	0-0	.000	1-2	.500	2-2-4	6.1	2	0	0	0	1	7
Colorado (1	12-10)	*	34	7-9	.778	0-0	.000	8-10	.800	2-8-10	6.6	3	0	1	1	2	22
Montana (1		*	22	4-7	.571	0-0	.000	3-7	.429	0-3-3	6.2	2	0	3	0	0	11
	rizona (12-20)	*	32	6-7	.857	0-0	.000	10-13	.769	2-4-6	6.2	2	0	3	0	1	22
at UCLA (12		*	29	4-10	.400	0-0	.000	5-10	.500	0-1-1	5.8	0	1	1	0	1	13
	tate (12-28)		20	2-7	.286	0-0	.000	0-0	.000	3-1-4	5.6	0	1	1	0	0	4
Yale (12-31		*	22	5-7	.714	0-0	.000	7-9	.778	2-1-3	5.4	1	3	1	0	1	17
at Wyoming	- ' '	*	24 25	2-3 3-5	.667 .600	0-0 0-0	.000	6-8	.750	1-4-5	5.4	4 3	1 3	1 2	0	2 2	10
Air Force (1 at BYU (1-1	,	*	23	3-5 2-6	.333	0-0	.000	5-10 0-1	.500	0-5-5 3-1-4	5.4 5.3	3	0	6	0	0	11 4
UNLV (1-20	,	*	32	7-12	.583	0-0	.000	3-14	.214	4-5-9	5.5	5	5	1	0	1	17
at New Mex	,	*	25	1-4	.250	0-0	.000	2-5	.400	0-2-2	5.3	2	1	1	0	1	4
TCU (1-27)	. ,	*	28	2-5	.400	0-0	.000	3-7	.429	1-8-9	5.5	2	1	4	0	3	7
San Diego S		*	24	4-7	.571	0-0	.000	2-8	.250	4-3-7	5.6	3	1	8	0	1	10
at Utah (2-3	, ,	*	18	2-5	.400	0-0	.000	1-2	.500	2-0-2	5.4	2	0	3	0	1	5
Wyoming (,	*	27	4-8	.500	0-0	.000	12-19	.632	1-5-6	5.4	3	0	2	1	1	20
at Air Force		*	19	1-1	1.000	0-0	.000	5-6	.833	0-2-2	5.3	4	2	2	0	0	7
BYU (2-17)		*	29	3-9	.333	0-0	.000	8-14	.571	2-5-7	5.4	3	5	2	0	0	14
at UNLV (2-	-20)	*	27	0-3	.000	0-0	.000	1-4	.250	1-2-3	5.3	0	0	2	3	1	1
New Mexico	0 (2-23)	*	28	3-6	.500	0-0	.000	1-6	.167	3-3-6	5.3	0	3	2	0	1	7
at TCU (2-2		*	33	4-10	.400	0-0	.000	4-7	.571	2-3-5	5.3	2	2	1	0	0	12
-	o State (3-3)	*	25	1-5	.200	0-0	.000	4-8	.500	2-0-2	5.2	3	0	2	0	0	6
Utah (3-6)		*	24	5-6	.833	0-0	.000	6-11	.545	0-0-0	5.0	5	2	4	0	2	16
	go State (3-11)		30	3-5	.600	0-0	.000	3-5	.600	4-3-7	5.1	4	3	1	0	2	9
	d State (3-17)	31	29	5-5 102-197	1.000	0-0	.000	0-3 133-244	.000 . 545	1-3-4 68-93-161	5.0 5.0	1 81	2 42	3 72	0 9	2 35	10
Totals			024	102-197	.010	0-0	.000					01	42	12	9	งง	337
2008-09 (S	OPHOMORE)																
2008-09 (S Opponent	,	START	MIN	FG-FA	PCT.	3G-3A		FT-FTA	PCT.		AVG	PF	A	TO	BLK	STL	PTS
OPPONENT Montana (1	(DATE) 1-14)	START				3G-3A 0-0							A 0	TO	BLK 0	STL 0	PTS 0
OPPONENT Montana (1 Northern Co	T (DATE) 1-14) olorado (11-18)	START DNP	MIN	FG-FA	PCT.		PCT.	FT-FTA	PCT.	OR-DR-T	AVG	PF					
OPPONENT Montana (1 Northern Co Minnesota	T (DATE) 1-14) olorado (11-18) (11-22)	START	MIN 4	FG-FA 0-0	PCT. .000	0-0	PCT. .000	FT-FTA 0-0	PCT. .000	OR-DR-T 0-1-1	AVG 1.0	PF 0	0	1	0	0	0
OPPONENT Montana (1 Northern Co Minnesota Saint Martin	(DATE) (1-14) olorado (11-18) (11-22) n's (11-24)	START DNP DM{	MIN	FG-FA	PCT.		PCT.	FT-FTA	PCT.	OR-DR-T	AVG	PF					
OPPONENT Montana (1 Northern Co Minnesota Saint Martii New Orlean	((DATE) 1-14) olorado (11-18) (11-22) n's (11-24) is (11-26)	START DNP	MIN 4	FG-FA 0-0	PCT. .000	0-0	PCT. .000	FT-FTA 0-0	PCT. .000	OR-DR-T 0-1-1	AVG 1.0	PF 0	0	1	0	0	3
OPPONENT Montana (1 Northern Co Minnesota Saint Martii New Orlean at San Fran	((DATE) 1-14) olorado (11-18) (11-22) n's (11-24) is (11-26) cisco (11-29)	START DNP DM{	MIN 4 4 11	FG-FA 0-0 1-2 0-1	PCT000	0-0 0-0 0-0	PCT000	FT-FTA 0-0 1-2 3-4	PCT000	0R-DR-T 0-1-1 1-0-1 1-0-1	AVG 1.0 1.0	PF 0 1 2	0 0 0	1 1 2	0 0	0 0 0	3 3
OPPONENT Montana (1 Northern Co Minnesota Saint Martin New Orlean at San Fran Nevada (12	(DATE) 1-14) olorado (11-18) (11-22) n's (11-24) is (11-26) cisco (11-29) 1-2)	START DNP DM{	MIN 4 4 11 13	FG-FA 0-0 1-2 0-1 6-8	PCT000 .500 .000 .750	0-0 0-0 0-0 0-0	PCT000 .000 .000 .000	FT-FTA 0-0 1-2 3-4 6-8	PCT000 .500 .750 .750	0R-DR-T 0-1-1 1-0-1 1-0-1 1-5-6	AVG 1.0 1.0 1.0 2.3	PF 0 1 2 5	0 0 0 1	1 1 2 2 2	0 0 0 0	0 0 0 2	0 3 3 18
OPPONENT Montana (1 Northern Co Minnesota Saint Martin New Orlean at San Fran Nevada (12 at Boise Sta	(DATE) 1-14) olorado (11-18) (11-22) n's (11-24) is (11-26) cisco (11-29) (-2) ate (12-6)	START DNP DM{	MIN 4 4 11 13 13	FG-FA 0-0 1-2 0-1 6-8 2-6	PCT000 .500 .750 .333	0-0 0-0 0-0 0-0 0-0	PCT000 .000 .000 .000 .000	FT-FTA 0-0 1-2 3-4 6-8 2-2	PCT000 .500 .750 .750 1.000	0R-DR-T 0-1-1 1-0-1 1-0-1 1-5-6 3-0-3	AVG 1.0 1.0 1.0 2.3 2.4	PF 0 1 2 5 2	0 0 1 0	1 1 2 2 2	0 0 0 0 0	0 0 0 2 0	3 3 18 6
OPPONENT Montana (1 Northern Co Minnesota Saint Martii New Orlean at San Fran Nevada (12 at Boise Sta at Colorado	(IDATE) 1-14) olorado (11-18) (11-22) n's (11-24) is (11-26) cisco (11-29) i-2) ate (12-6) o (12-10)	START DNP DM{	MIN 4 4 11 13 13 25	FG-FA 0-0 1-2 0-1 6-8 2-6 3-7	PCT000 .500 .750 .333 .429	0-0 0-0 0-0 0-0 0-0 0-0	.000 .000 .000 .000 .000	FT-FTA 0-0 1-2 3-4 6-8 2-2 1-2	PCT000 .500 .750 .750 1.000 .500	0R-DR-T 0-1-1 1-0-1 1-0-1 1-5-6 3-0-3 5-4-9	1.0 1.0 2.3 2.4 3.5	PF 0 1 2 5 2 3	0 0 0 1 0 5	1 1 2 2 2 2	0 0 0 0 0	0 0 0 2 0 2	3 3 18 6 7
OPPONENT Montana (1 Northern Cc Minnesota Saint Martii New Orlean at San Fran Nevada (12 at Boise Sta at Colorado Stanford (1	(DATE) 1-14) olorado (11-18) (11-22) n's (11-24) nis (11-26) cisco (11-29) 2) ate (12-6) o (12-10) 2-14)	START DNP DM{	MIN 4 4 11 13 13	FG-FA 0-0 1-2 0-1 6-8 2-6	PCT000 .500 .750 .333 .429 .500	0-0 0-0 0-0 0-0 0-0	PCT000 .000 .000 .000 .000	FT-FTA 0-0 1-2 3-4 6-8 2-2	PCT000 .500 .750 .750 1.000	0R-DR-T 0-1-1 1-0-1 1-0-1 1-5-6 3-0-3	AVG 1.0 1.0 1.0 2.3 2.4	PF 0 1 2 5 2	0 0 1 0	1 1 2 2 2	0 0 0 0 0	0 0 0 2 0	3 3 18 6
OPPONENT Montana (1 Northern Co Minnesota Saint Martii New Orlean at San Fran Nevada (12 at Boise Sta at Colorado	1-14) 1-14) 10lorado (11-18) (11-22) n's (11-24) is (11-26) cisco (11-29) -2) ate (12-6) i (12-10) 2-14) 12-20)	START DNP DM{	MIN 4 4 11 13 13 25 12	FG-FA 0-0 1-2 0-1 6-8 2-6 3-7 1-2	PCT000 .500 .750 .333 .429	0-0 0-0 0-0 0-0 0-0 0-0 0-0	.000 .000 .000 .000 .000 .000	FT-FTA 0-0 1-2 3-4 6-8 2-2 1-2 0-1	PCT000 .500 .750 .750 1.000 .500 .000	0R-DR-T 0-1-1 1-0-1 1-0-1 1-5-6 3-0-3 5-4-9 0-0-0	1.0 1.0 2.3 2.4 3.5 3.0	PF 0 1 2 5 2 3 2	0 0 0 1 0 5	1 1 2 2 2 2 2 2	0 0 0 0 0 1	0 0 0 2 0 2 0	3 3 18 6 7 2
OPPONENT Montana (1 Northern Co Minnesota Saint Martin New Orlean at San Fran Nevada (12 at Boise at Golorado Stanford (1 at Denver (1	(DATE) 1-14) 1-19) oliorado (11-18) (11-22) n's (11-24) is (11-26) cisco (11-29)2) ate (12-6) (12-10) 2-14) 12-20) (12-27)	START DNP DM{	MIN 4 4 11 13 13 25 12 19	FG-FA 0-0 1-2 0-1 6-8 2-6 3-7 1-2 4-8	PCT000 .500 .000 .750 .333 .429 .500 .500	0-0 0-0 0-0 0-0 0-0 0-0 0-0	.000 .000 .000 .000 .000 .000 .000	FT-FTA 0-0 1-2 3-4 6-8 2-2 1-2 0-1 3-5	PCT000 .500 .750 .750 1.000 .500 .000 .600	0R-DR-T 0-1-1 1-0-1 1-5-6 3-0-3 5-4-9 0-0-0 2-4-6	1.0 1.0 2.3 2.4 3.5 3.0 3.4	PF 0 1 2 5 2 3 2 2 2	0 0 0 1 0 5 0	1 1 2 2 2 2 2 2 0	0 0 0 0 0 1	0 0 0 2 0 2 0 0	3 3 18 6 7 2
OPPONENT Montana (1 Northern Co Minnesota Saint Martin New Orlean at San Fall All All All All All All All All All	f (DATE) 1-14) 1-19) n's (11-24) n's (11-24) ns (11-26) cisco (11-29) 1-2) ate (12-6) 1 (12-10) 2-14) 12-20) 1 (12-27) 1 (12-29)	START DNP DM{	MIN 4 4 11 13 13 25 12 19 27	FG-FA 0-0 1-2 0-1 6-8 2-6 3-7 1-2 4-8 4-7	PCT000 .500 .000 .750 .333 .429 .500 .500 .571	0-0 0-0 0-0 0-0 0-0 0-0 0-0 0-0	.000 .000 .000 .000 .000 .000 .000	FT-FTA 0-0 1-2 3-4 6-8 2-2 1-2 0-1 3-5 5-8	PCT000 .500 .750 .750 1.000 .500 .000 .600 .625	0R-DR-T 0-1-1 1-0-1 1-5-6 3-0-3 5-4-9 0-0-0 2-4-6 3-4-7	1.0 1.0 2.3 2.4 3.5 3.0 3.4 3.8	PF 0 1 2 5 2 3 2 2 1 1	0 0 0 1 0 5 0 0	1 1 2 2 2 2 2 2 0 2	0 0 0 0 0 1 0 1	0 0 0 2 0 2 0 0 2	3 3 18 6 7 2 11
OPPONENT Montana (1 Northern Ci Minnesota Saint Martin New Orlean at San Fran Nevada (12 at Boise Sta at Colorado Stanford (1 at Denver (i at Hawai'i vs. Vermon	f (DATE) 114) 010rado (11-18) (11-22) n's (11-24) is (11-26) 010rado (11-29) 1-2) ate (12-6) 01(12-10) 2-14) 112-20) 112-20) 112-27) it (12-27) it (12-30)	START DNP DM{	MIN 4 4 11 13 13 25 12 19 27 29	FG-FA 0-0 1-2 0-1 6-8 2-6 3-7 1-2 4-8 4-7 1-13	.500 .500 .750 .333 .429 .500 .571	0-0 0-0 0-0 0-0 0-0 0-0 0-0 0-0	.000 .000 .000 .000 .000 .000 .000 .00	FT-FTA 0-0 1-2 3-4 6-8 2-2 1-2 0-1 3-5 5-8 8-10	PCT000 .500 .750 .750 1.000 .500 .000 .600 .625 .800	0R-DR-T 0-1-1 1-0-1 1-5-6 3-0-3 5-4-9 0-0-0 2-4-6 3-4-7 6-1-7	1.0 1.0 2.3 2.4 3.5 3.0 3.4 3.8 4.1	PF 0 1 2 5 2 3 2 2 1 2	0 0 0 1 0 5 0 0 1	1 1 2 2 2 2 2 2 0 2 1 0 4	0 0 0 0 0 1 0 1 0	0 0 0 2 0 2 0 0 2 0	3 3 18 6 7 2 11 13
OPPONENT Montana (1 Northern Co Minnesota Saint Martin New Orlean at San Fran Nevada (12 at Boise Sta at Colorado Stanfton (1 at Denver (1 at Hawai'i (1 vs. Vermon vs. Buffalo at TCU (1-3 BYU (1-10)	(DATE) 1-14) 1-19) 01orado (11-18) (11-22) n's (11-24) is (11-26) is (11-26) is (11-27) is (11-28) is (11-29) is (12-10) 2-14) 12-20) (12-27) it (12-29) (12-30) is (11-30) is (11-30) is (11-30) is (11-30)	START DNP DM{	MIN 4 4 11 13 13 25 12 19 27 29 23 21 20	FG-FA 0-0 1-2 0-1 6-8 2-6 3-7 1-2 4-8 4-7 1-13 2-7 1-2 2-4	PCT000 .500 .500 .500 .500 .571 .077 .286 .500 .500 .500	0-0 0-0 0-0 0-0 0-0 0-0 0-0 0-0	.000 .000 .000 .000 .000 .000 .000 .00	7-2 3-4 6-8 2-2 1-2 0-1 3-5 5-8 8-10 0-0 2-4 0-1	PCT000 .500 .750 .750 1.000 .500 .000 .600 .625 .800 .000 .500 .000	0R-DR-T 0-1-1 1-0-1 1-5-6 3-0-3 5-4-9 0-0-0 2-4-6 3-4-7 6-1-7 0-3-3 4-1-5 1-0-1	1.0 1.0 2.3 2.4 3.5 3.0 3.4 3.8 4.1 4.0 4.1 3.8	PF 0 1 2 5 2 3 2 2 1 1 2 3 3 1 1	0 0 0 1 0 5 0 0 1 0 0 2 1	1 1 2 2 2 2 2 2 0 2 1 0 4 2	0 0 0 0 0 1 0 1 0 0 0	0 0 0 2 0 2 0 0 2 0 1	0 3 3 18 6 7 2 11 13 10 4 4 4
OPPONENT Montana (1 Northern Co Minnesota Saint Martin New Orlean at San Fran Nevada (12 at Boise Sta at Colorado Stanford (1 at Denver (1 at Hawai'i (vs. Vermon vs. Buffalo at TCU (1-3 BYU (1-10) UNLV (1-14	f (DATE) 1-14) (11-22) n's (11-24) is (11-24) is (11-26) cisco (11-29) -22) ate (12-6) i (12-10) 2-14) 12-20) (12-27) it (12-29) (12-30) 3)	START DNP DM{	MIN 4 4 11 13 13 25 12 19 27 29 23 21 20 9	FG-FA 0-0 1-2 0-1 6-8 2-6 3-7 1-2 4-8 4-7 1-13 2-7 1-2 2-4 1-3	PCT000 .500 .500 .750 .500 .500 .500 .501 .077 .286 .500 .500 .500 .333	0-0 0-0 0-0 0-0 0-0 0-0 0-0 0-0 0-0 0	.000 .000 .000 .000 .000 .000 .000 .00	7-2 3-4 6-8 2-2 1-2 0-1 3-5 5-8 8-10 0-0 2-4 0-1 0-3	PCT000 .500 .750 .750 1.000 .500 .000 .602 .800 .000 .500 .000 .000	0R-DR-T 0-1-1 1-0-1 1-0-1 1-5-6 3-0-3 5-4-9 0-0-0 2-4-6 3-4-7 6-1-7 0-3-3 4-1-5 1-0-1	1.0 1.0 2.3 2.4 3.5 3.0 3.4 4.1 4.0 4.1 3.8 3.6	PF 0 1 2 5 2 3 2 2 1 2 3 3 1 3	0 0 1 0 5 0 0 1 0 0 2 1	1 1 2 2 2 2 2 2 0 2 1 0 4 2	0 0 0 0 0 1 0 1 0 0 0	0 0 2 0 2 0 0 2 0 0 1 0	0 3 3 18 6 7 2 11 13 10 4 4 4 2
OPPONENT Montana (1 Northern Co Minnesota Saint Martin New Orlean at San Fran Nevada (12 at Boise Sta at Colorado Stanford (1 at Denver (at Hawai'i (vs. Vermon vs. Buffalo at TCU (1-3 BYU (1-10) UNLV (1-14 at Utah (1-1	F (DATE) 1-14) 010-140 (11-18) (11-22) n's (11-24) is (11-26) 0-15-160 01-160 0	START DNP DM{	MIN 4 4 11 13 13 25 12 19 27 29 23 21 20 9 6	FG-FA 0-0 1-2 0-1 6-8 2-6 3-7 1-2 4-8 4-7 1-13 2-7 1-2 2-4 1-3 0-1	PCT000 .500 .000 .750 .333 .429 .500 .571 .077 .286 .500 .500 .333 .000	0-0 0-0 0-0 0-0 0-0 0-0 0-0 0-0 0-0 0	.000 .000 .000 .000 .000 .000 .000 .00	FT-FTA 0-0 1-2 3-4 6-8 2-2 1-2 0-1 3-5 5-8 8-10 0-0 2-4 0-1 0-3 1-2	PCT000 .500 .750 .750 1.000 500 .600 .625 .800 .000 .500 .000 .000 .500	0R-DR-T 0-1-1 1-0-1 1-0-1 1-5-6 3-0-3 5-4-9 0-0-0 2-4-6 3-4-7 0-3-3 4-1-5 1-0-1 0-0-0	1.0 1.0 2.3 2.4 3.5 3.0 3.4 4.1 4.0 4.1 3.8 3.6 3.4	PF 0 1 2 5 2 3 3 2 2 1 2 3 3 3 1 3 0	0 0 1 0 5 0 0 1 0 0 2 1 1	1 1 2 2 2 2 2 2 0 2 1 0 4 2 0 0	0 0 0 0 0 1 0 0 1 0 0 0 0 0 0 0 0 0 0 0	0 0 0 2 0 2 0 0 2 0 0 1 0 0	0 3 18 6 7 2 11 13 10 4 4 4 2 1
OPPONENT Montana (1 Northern Co Minnesota Saint Martin New Orlean at San Fran Nevada (12 at Boise Sta at Colorado Stanfford (1 at Denver (at Hawai'i (vs. Vermon vs. Buffalo at TCU (1-3 BYU (1-10) UNLV (1-14 at Utah (1-1	f (DATE) 1-14) 1-14) 01orado (11-18) (11-22) n's (11-24) is (11-26) cisco (11-29)2) ate (12-6) (12-10) 2-14) 12-20) (12-27) it (12-29) (12-30) 3) 14) 1-20)	START DNP DM{	MIN 4 4 11 13 13 25 12 19 27 29 23 21 20 9 6 25	FG-FA 0-0 1-2 0-1 6-8 2-6 3-7 1-2 4-8 4-7 1-13 2-7 1-2 2-4 1-3 0-1 4-5	.500 .500 .750 .333 .429 .500 .571 .077 .286 .500 .333 .000	0-0 0-0 0-0 0-0 0-0 0-0 0-0 0-0	.000 .000 .000 .000 .000 .000 .000 .00	FT-FTA 0-0 1-2 3-4 6-8 2-2 1-2 0-1 3-5 5-8 8-10 0-0 2-4 0-1 0-3 1-2 4-5	PCT000 .500 .750 .750 1.000 .600 .602 .800 .000 .500 .000 .500 .800	0R-DR-T 0-1-1 1-0-1 1-5-6 3-0-3 5-4-9 0-0-0 2-4-6 3-4-7 6-1-7 0-3-3 4-1-5 1-0-1 1-0-1 1-0-0 2-5-7	1.0 1.0 2.3 2.4 3.5 3.0 3.4 4.1 4.0 4.1 3.8 3.6 3.4 3.6	PF 0 1 2 5 2 3 2 2 1 1 2 3 3 1 1 3 0 4	0 0 0 1 0 5 0 0 0 1 0 0 2 1 1 0	1 1 2 2 2 2 2 2 0 2 1 0 4 2 0 0 1	0 0 0 0 0 1 0 1 0 0 0 0 0 0 0 0 0 0 0 0	0 0 0 2 0 2 0 0 2 0 0 1 0 0 1	0 3 18 6 7 2 11 13 10 4 4 4 2 1
OPPONENT Montana (1 Northern Co Minnesota Saint Martin New Orlean at San Fall San Stant Nevadra (12 at Boise Sta at Colorado Stanfodd (14 at Denver (14 at Hawai'i (14 vs. Vermon vs. Buffalo at TCU (1-3 BYU (1-10) UNLV (1-14 at Utah (1-7 at Hyoming	(DATE) 1-14) 1-14) 1-14) 1-14) 1(11-22) n's (11-24) is (11-26)	START DNP DM{	MIN 4 11 13 13 25 12 19 27 29 23 21 20 9 6 25 25	FG-FA 0-0 1-2 0-1 6-8 2-6 3-7 1-2 4-8 4-7 1-13 2-7 1-2 2-4 1-3 0-1 4-5 7-10	PCT000 .500 .500 .500 .500 .500 .500 .50	0-0 0-0 0-0 0-0 0-0 0-0 0-0 0-0	.000 .000 .000 .000 .000 .000 .000 .00	FT-FTA 0-0 1-2 3-4 6-8 2-2 1-2 0-1 3-5 5-8 8-10 0-0 2-4 0-1 0-3 1-2 4-5 3-6	PCT000 .500 .750 .750 1.000 .600 .602 .800 .500 .000 .500 .800 .500 .800 .500 .500 .500 .500 .500	0R-DR-T 0-1-1 1-0-1 1-5-6 3-0-3 5-4-9 0-0-0 2-4-6 3-4-7 6-1-7 0-3-3 4-1-5 1-0-1 1-0-1 0-0-0 2-5-7 3-2-5	1.0 1.0 2.3 2.4 3.5 3.0 3.4 4.1 4.0 4.1 3.8 3.6 3.4 3.6 3.7	PF 0 1 2 5 2 3 3 2 2 1 2 3 3 3 1 3 0	0 0 1 0 5 0 0 1 0 0 2 1 1	1 1 2 2 2 2 2 2 0 2 1 0 4 2 0 0 1 7	0 0 0 0 0 1 0 0 0 0 0 0 0 0 0 0 0 0 0 0	0 0 0 2 0 2 0 0 2 0 0 1 0 0	0 3 18 6 7 2 11 13 10 4 4 4 4 2 1 12 17
OPPONENT Montana (1 Northern Cc Minnesota Saint Martin New Orlean at San Fran Nevada (12 at Boise Sta at Colorado Stanford (1 at Denver (at Hawai'i (vs. Vermon vs. Buffalo at TCU (1-3 BYU (1-10) UNLV (1-14 at Utah (1-7 Air Force (1 at New Mex	f (DATE) 1-14) 1-14) 1-14) 1-14) 1(11-22) 1's (11-24) 1s (11-26) 1s (11-26) 1s (11-26) 1s (11-27) 1t (12-10) 12-14) 12-20) 12-27) 1t (12-29) 1(12-30) 18) 19 117) 1-20) 19 (1-24) 11 (1-24) 11 (1-28)	START DNP DM{	MIN 4 11 13 13 25 12 12 19 27 29 23 21 20 9 6 25 25 24	FG-FA 0-0 1-2 0-1 6-8 2-6 3-7 1-2 4-8 4-7 1-13 2-7 1-2 2-4 1-3 0-1 4-5 7-10 1-1	PCT000 .500 .500 .500 .333 .429 .571 .077 .286 .500 .503 .333 .429 .571 .077 .286 .500 .500 .500 .500 .500 .500 .500 .50	0-0 0-0 0-0 0-0 0-0 0-0 0-0 0-0	.000 .000 .000 .000 .000 .000 .000 .00	FT-FTA 0-0 1-2 3-4 6-8 2-2 1-2 0-1 3-5 5-8 8-10 0-0 2-4 0-1 0-3 1-2 4-5 3-6 4-4	PCT000 .500 .750 .750 1.000 .500 .600 .625 .800 .000 .500 .000 .500 .500 .500 .50	0R-DR-T 0-1-1 1-0-1 1-0-1 1-5-6 3-0-3 5-4-9 0-0-0 2-4-6 3-4-7 6-1-7 0-3-3 4-1-5 1-0-1 1-0-1 0-0-0 2-5-7 3-2-5 0-1-1	1.0 1.0 2.3 2.4 3.5 3.0 3.4 4.1 4.0 4.1 3.8 3.6 3.7 3.6	PF 0 1 2 5 2 3 2 2 2 1 1 2 2 3 3 1 1 3 0 0 4 2 2 1	0 0 0 1 0 5 0 0 0 1 0 0 2 1 1 0 0 0 1	1 1 2 2 2 2 2 2 0 2 1 0 4 2 0 0 1 7 5	0 0 0 0 0 1 0 0 0 0 0 0 0 0 0 0 0 0 0 0	0 0 0 2 0 2 0 0 2 0 1 0 0 1 0 0 1	3 3 18 6 7 2 11 13 10 4 4 4 2 1 1 12 17 6
OPPONENT Montana (1 Northern Co Minnesota Saint Martin New Orlean at San Fran Nevada (12 at Boise Sta at Colorado Stanford (1 at Denver (at Hawai'i (vs. Vermon vs. Buffalo at TCU (1-3 BYU (1-10) UNLV (1-14 at Utah (1-7 Air Force (1 at Wyoming at New Mey San Diego s	(DATE) 1-14) 1-14) 1-14) 1-14) 1(11-22) n's (11-24) is (11-26)	START DNP DM{	MIN 4 11 13 13 25 12 19 27 29 23 21 20 9 6 25 25 24 22	FG-FA 0-0 1-2 0-1 6-8 2-6 3-7 1-2 4-8 4-7 1-13 2-7 1-2 2-4 1-3 0-1 4-5 7-10 1-1 2-4	PCT0000 .500 .500 .500 .500 .500 .571 .286 .500 .500 .333 .000 .800 .700 1.000 .500	0-0 0-0 0-0 0-0 0-0 0-0 0-0 0-0	.000 .000 .000 .000 .000 .000 .000 .00	FT-FTA 0-0 1-2 3-4 6-8 2-2 1-2 0-1 3-5 8-10 0-0 2-4 0-1 3-6 3-6 3-6 4-4 1-1	PCT	0R-DR-T 0-1-1 1-0-1 1-0-1 1-5-6 3-0-3 5-4-9 0-0-0 2-4-6 3-4-7 0-3-3 4-1-5 1-0-1 0-0-0 2-5-7 3-2-5 0-1-1 4-1-5	1.0 1.0 2.3 2.4 3.5 3.0 3.4 4.1 4.0 4.1 3.8 3.6 3.4 3.6 3.6 3.7 3.6 3.6	PF 0 1 2 5 2 3 3 2 2 2 1 1 2 3 3 3 1 1 3 0 0 4 2 1 1 3	0 0 0 1 0 5 0 0 0 1 0 0 2 1 1 0 0 1 0 0 1	1 1 2 2 2 2 2 2 2 0 0 4 2 0 0 0 1 1 7 5 5 2	0 0 0 0 0 1 1 0 0 0 0 0 0 0 0 0 0 0 0 0	0 0 2 0 2 0 0 2 0 0 1 0 0 1 0 1	0 3 18 6 7 2 11 13 10 4 4 4 2 1 1 12 17 6 5
OPPONENT Montana (1 Northern Ca Minnesota Saint Martin New Orlean at San Fan Nevad (12 at Boise Sta at Colorado Stanfod (1 at Denver (* at Hawai*i (vs. Vermon vs. Buffalo at TCU (1-3 BYU (1-10) UNLV (1-14 at Utah (1-7 Air Force (1 at Wyomin at New Mes San Diego 3 TCU (2-7)	f (DATE) 1-14) 1-14) 01orado (11-18) (11-22) n's (11-24) is (11-26) cisco (11-29)2) ate (12-6) (12-10) 2-14) 12-20) (12-27) it (12-29) (12-27) it (12-29) (12-30) 3) 1-20) g (1-24) dico (1-28) State (1-31)	START DNP DM{	MIN 4 4 11 13 13 25 12 19 27 29 6 25 25 24 22 22	FG-FA 0-0 1-2 0-1 6-8 2-6 3-7 1-2 4-8 4-7 1-13 2-7 1-2 2-4 1-3 0-1 1-1 2-4 1-3	PCT000 .500 .500 .500 .500 .500 .500 .50	0-0 0-0 0-0 0-0 0-0 0-0 0-0 0-0 0-0 0-0	.000 .000 .000 .000 .000 .000 .000 .00	FT-FTA 0-0 1-2 3-4 6-8 2-2-2 1-2 0-1 3-5 5-8 8-10 0-0 0-1 0-3 1-2 4-5 3-6 4-4 1-1 3-4	PCT000 .7500 .7500 1.000 .750 1.000 .600 .600 .600 .500 .000 .500 .800 .500 .800 1.000 .750	0R-DR-T 0-1-1 1-0-1 1-5-6 3-0-3 5-4-9 0-0-0 2-4-6 3-4-7 6-1-7 0-3-3 4-1-5 1-0-1 1-0-1 0-0-0 2-5-7 3-2-5 0-1-1 4-1-5 0-3-3	1.0 1.0 2.3 2.4 3.5 3.0 3.4 4.1 4.0 4.1 3.8 3.6 3.7 3.6 3.6 3.7 3.6 3.6 3.6	PF 0 1 2 5 2 3 3 2 2 2 1 2 3 3 3 1 3 0 0 4 4 2 1 1 3 3 4	0 0 0 1 0 5 0 0 0 1 0 0 2 1 1 0 0 2 1 1 0 0 0 0 0 0	1 1 2 2 2 2 2 2 0 0 2 1 1 0 0 1 7 5 5 2 0 0 0 1 0 0 0 0 0 0 0 0 0 0 0 0 0 0 0	0 0 0 0 0 0 1 1 0 0 0 0 0 0 0 0 0 0 0 0	0 0 2 0 2 0 0 2 0 0 1 0 0 1 0 0 1	0 3 18 6 7 2 11 13 10 4 4 4 4 2 1 12 17 6 5 5
OPPONENT Montana (1 Northern Ca Minnesota Saint Martin New Orlean at San Fran Nevada (12 at Boise Sta at Colorado Stanfton (1 at Denver (1 at Hawai'i (1 vs. Vermon vs. Buffalo at TCU (1-3 BYU (1-10) UNLV (1-14 at Utah (1-1 Air Force (1 at Wyomin at New Mey San Diego (1 C2-7) at BYU (2-1	F (DATE) 1-14) 1-19 1-19 1010rado (11-18) (11-22) n's (11-24) is (11-26) is (11-26) is (11-26) is (11-27) ate (12-6) is (12-10) 2-14) 12-20) (12-27) it (12-29) (12-30) is (12-27) it (12-29) is (12-20) is (12-27) it (12-29) is (12-30) is (12-27) is (12-28)	START DNP DM{	MIN 4 4 11 13 13 25 12 19 27 29 23 21 20 9 6 25 25 24 22 21	FG-FA 0-0 1-2 0-1 6-8 2-6 3-7 1-2 4-8 4-7 1-13 2-7 1-2-4 1-3 0-1 1-1 2-4 1-3 1-1	PCT000 .500 .500 .750 .333 .429 .500 .507 .286 .500 .500 .500 .800 .700 1.000 .333 .333 .333	0-0 0-0 0-0 0-0 0-0 0-0 0-0 0-0 0-0 0-0	PCT0000 .0000	FT-FTA 0-0 1-2 3-4 6-8 2-2 1-2 0-1 3-5 8 8-10 0-0 2-4 4-5 3-6 4-4 1-1 3-5 3-6 3-4 3-5	.500 .750 .750 .750 .000 .000 .600 .625 .800 .000 .500 .500 .500 .500 .500 .50	0R-DR-T 0-1-1 1-0-1 1-0-1 1-5-6 3-0-3 5-4-9 0-0-0 2-4-6 3-4-7 6-1-7 0-3-3 4-1-5 1-0-1 1-0-1 0-0-0 2-5-7 3-2-5 0-1-1 4-1-5 0-3-3 2-0-2	1.0 1.0 2.3 2.4 3.5 3.0 4.1 4.0 4.1 3.6 3.4 3.6 3.7 3.6 3.6 3.7 3.6 3.6 3.5 3.6 3.6 3.5	PF 0 1 2 5 2 3 3 2 2 2 1 1 2 2 3 3 0 4 4 2 1 1 3 3 4 4 4	0 0 0 1 0 5 0 0 0 1 0 0 2 1 1 0 0 1 0 0 1 0 0 0 0 0	1 1 2 2 2 2 2 2 0 2 1 1 0 4 4 2 0 0 1 7 5 5 0 0 1 1 7 5 0 0 1 1 7 5 0 0 1 1 7 5 0 0 1 1 1 1 1 1 1 1 1 1 1 1 1 1 1 1 1	0 0 0 0 0 0 1 0 0 0 0 0 0 0 0 0 0 0 0 0	0 0 2 0 2 0 0 2 0 0 1 0 0 1 0 0 1 0 0 1 0 0 1 0 0 1 0 0 1 0 0 1 0 0 1 0 0 1 0 0 1 0 0 1 0 0 1 0 0 1 0 0 1 0 0 1 0 0 1 0 0 1 0 0 0 0 1 0 0 0 0 1 0 0 0 0 0 1 0	0 3 18 6 7 2 11 13 10 4 4 4 2 17 6 5 5 5
OPPONENT Montana (1 Northern Co Minnesota Saint Martin New Orlean at San Fran Nevada (12 at Boise Sta at Colorado Stanford (1 at Denver (1 vs. Vermon vs. Buffalo at TCU (1-3 BYU (1-10) UNLV (1-14 at Utah (1-7 Air Force (1 at New Mex San Diego (2 at New Mex San Diego (2 at YU (2-7) at BYU (2-7) at BYU (2-7)	f (DATE) 1-14)	START DNP DM{	MIN 4 4 11 13 13 25 12 19 27 29 23 21 20 9 6 25 25 24 22 21 1 9	FG-FA 0-0 1-2 0-1 6-8 2-6 3-7 1-2 4-8 4-7 1-13 2-7 1-2 2-4 1-3 0-1 4-5 7-10 1-1 2-4 1-3 2-3	.500 .500 .500 .500 .500 .500 .500 .500	0-0 0-0 0-0 0-0 0-0 0-0 0-0 0-0 0-0 0-0	PCT000 .000 .000 .000 .000 .000 .000 .0	FT-FTA 0-0 1-2 3-4 6-8 8-10 0-0 2-4 4-5 6-6 4-4 1-1 3-5 5-5 5-5	.500 .750 .750 .750 .750 .600 .600 .600 .500 .000 .500 .000 .500 .5	0R-DR-T 0-1-1 1-0-1 1-0-1 1-5-6 3-0-3 5-4-9 0-0-0 2-4-6 3-4-7 6-1-7 0-3-3 4-1-5 1-0-1 1-0-1 0-0-0 2-5-7 3-2-5 0-1-1 4-1-5 0-3-3 2-0-2 2-3-5	1.0 1.0 2.3 2.4 3.5 3.0 3.4 4.1 4.0 4.1 3.8 3.6 3.6 3.6 3.6 3.5 3.6 3.6 3.5 3.6	PF 0 1 1 2 5 2 3 3 2 2 2 2 3 3 3 1 1 3 0 0 4 2 1 1 3 3 4 4 4 2 2	0 0 1 0 5 0 0 0 1 1 0 0 2 1 1 0 1 0 0 0 0 0 0 0 0	1 1 2 2 2 2 2 2 2 0 0 2 1 0 0 0 1 7 5 2 0 0 0 0 0 0 1 0 0 0 0 0 0 0 0 0 0 0 0	0 0 0 0 0 1 1 0 0 0 0 0 0 0 0 0 0 0 0 0	0 0 0 2 0 0 2 0 0 1 0 0 1 0 1 0 1 1 0 1 0	3 3 18 6 7 2 11 13 10 4 4 4 4 2 1 1 7 6 5 5 5 5 5 5 5 5 7 7 7 6 6 7 7 7 6 6 7 7 7 7
OPPONENT Montana (1 Northern Co Minnesota Saint Martii New Orlean at San Fran Nevada (12 at Boise Sta at Colorado Stanfford (1 at Denver (at Hawai'i (vs. Vermon vs. Buffalo at TCU (1-3 BYU (1-10) UNLV (1-14 at Utah (1-1 Air Force (1 at Wyoming at New Mey San Diego S TCU (2-7) at BYU (2-1 at UHA) (2-18)	F (DATE) 1-14) 01orado (11-18) (11-22) n's (11-24) is (11-26) 0icisco (11-29) 1-2) ate (12-6) (12-10) 2-14) 12-20) (12-27) it (12-29) (12-27) it (12-30) 3) 4) 177) 1-20) g (1-24) xico (1-28) State (1-31) 11) 1-11) 1-11)	START DNP DM{	MIN 4 4 11 13 13 25 12 19 27 29 23 21 20 9 6 25 25 24 22 21	FG-FA 0-0 1-2 0-1 6-8 2-6 3-7 1-2 4-8 4-7 1-13 2-7 1-2-4 1-3 0-1 1-1 2-4 1-3 1-1	PCT000 .500 .500 .750 .333 .429 .500 .500 .571 .077 .286 .500 .500 .500 .500 .500 .500 .333 .607 .667	0-0 0-0 0-0 0-0 0-0 0-0 0-0 0-0 0-0 0-0	PCT0000 .0000	FT-FTA 0-0 1-2 3-4 6-8 2-2 1-2 0-1 3-5 8 8-10 0-0 2-4 4-5 3-6 4-4 1-1 3-5 3-6 3-4 3-5	.500 .750 .750 .750 .000 .000 .600 .625 .800 .000 .500 .500 .500 .500 .500 .50	0R-DR-T 0-1-1 1-0-1 1-0-1 1-0-1 1-5-6 3-0-3 5-4-9 0-0-0 2-4-6 3-4-7 0-3-3 4-1-5 1-0-1 0-0-0 2-5-7 3-2-5 0-1-1 4-1-5 0-3-3 2-0-2 2-3-5 1-1-2	1.0 1.0 2.3 2.4 3.5 3.0 3.4 4.1 4.0 3.6 3.6 3.6 3.6 3.6 3.6 3.5 3.5	PF 0 1 2 5 2 3 3 2 2 2 1 1 2 2 3 3 0 4 4 2 1 1 3 3 4 4 4	0 0 0 1 0 5 0 0 0 1 0 0 2 1 1 0 0 1 0 0 1 0 0 0 0 0	1 1 2 2 2 2 2 2 0 2 1 1 0 4 4 2 0 0 1 7 5 5 0 0 1 1 7 5 0 0 1 1 7 5 0 0 1 1 7 5 0 0 1 1 1 1 1 1 1 1 1 1 1 1 1 1 1 1 1	0 0 0 0 0 0 1 0 0 0 0 0 0 0 0 0 0 0 0 0	0 0 2 0 2 0 0 2 0 0 1 0 0 1 0 0 1 0 0 1 0 0 1 0 0 1 0 0 1 0 0 1 0 0 1 0 0 1 0 0 1 0 0 1 0 0 1 0 0 1 0 0 1 0 0 1 0 0 1 0 0 1 0 0 0 0 1 0 0 0 0 1 0 0 0 0 0 1 0	0 3 18 6 7 2 11 13 10 4 4 4 2 17 6 5 5 5
OPPONENT Montana (1 Northern Co Minnesota Saint Martin New Orlean at San Fran Nevada (12 at Boise Sta at Colorado Stanford (1 at Denver (1 vs. Vermon vs. Buffalo at TCU (1-3 BYU (1-10) UNLV (1-14 at Utah (1-7 Air Force (1 at New Mex San Diego (2 at New Mex San Diego (2 at YU (2-7) at BYU (2-7) at BYU (2-7)	F (DATE) 1-14) 1-14) 1-14) 1-14) 1(11-22) n's (11-24) n's (11-26) 1-12) 1-13) 1-14) 1-14) 1-15	START DNP DM{	MIN 4 4 11 13 13 25 12 19 27 29 23 21 20 9 6 25 25 24 22 21 11 9 20	FG-FA 0-0 1-2 0-1 6-8 2-6 3-7 1-2 4-8 4-7 1-13 2-7 1-2 2-4 1-3 0-1 4-5 7-10 1-1 2-4 1-3 1-3 2-3 2-3	.500 .500 .500 .500 .500 .500 .500 .500	0-0 0-0 0-0 0-0 0-0 0-0 0-0 0-0 0-0 0-0	PCT0000 .0000	FT-FTA 0-0 1-2 3-4 6-8 2-2 1-2 0-1 3-5 8-810 0-0 2-4 0-1 3-6 3-6 4-4 1-1 3-4 3-5 5-5 6-7	PCT000 .500 .500 .500 .500 .500 .500 .600 .6	0R-DR-T 0-1-1 1-0-1 1-0-1 1-5-6 3-0-3 5-4-9 0-0-0 2-4-6 3-4-7 6-1-7 0-3-3 4-1-5 1-0-1 1-0-1 0-0-0 2-5-7 3-2-5 0-1-1 4-1-5 0-3-3 2-0-2 2-3-5	1.0 1.0 2.3 2.4 3.5 3.0 3.4 4.1 4.0 4.1 3.8 3.6 3.6 3.6 3.6 3.5 3.6 3.6 3.5 3.6	PF 0 1 2 5 2 3 3 2 2 2 1 1 2 3 3 3 1 1 3 0 0 4 4 2 1 1 3 3 4 4 4 2 2 2	0 0 0 1 0 5 0 0 0 1 0 0 2 1 1 0 0 0 1 0 0 0 1 0 0 0 0	1 1 2 2 2 2 2 2 2 0 4 2 0 0 1 7 5 5 2 0 0 1 0 0 0 0 0 0 0 0 0 0 0 0 0 0 0 0	0 0 0 0 0 0 1 1 0 0 0 0 0 0 0 0 0 0 0 0	0 0 0 2 0 0 2 0 0 0 1 0 0 1 0 0 1 0 0 1 0 0 1 0 1	3 3 18 6 7 2 11 13 10 4 4 4 4 2 11 12 7 6 5 5 5 5 9 9 9 9 9 9 9 9 9 9 9 9 9 9 9
OPPONENT Montana (1 Northern Ca Minnesota Saint Martii New Orlean at San Fran Nevada (12 at Boise Sta at Colorado Stanffod to Hawai'i (vs. Vermon vs. Buffalo at TCU (1-3 BYU (1-10) UNLV (1-14 at Utah (1-7 Air Force (1 at Wyomin at New Mey San Diego 3 TCU (2-7) at BYU (2-1 at UNLV (2-1 at UNLV (2-1 at UNLV (2-1 at Air Force	F (DATE) 1-14) 1-14) 010-129 n's (11-24) n's (11-24) n's (11-26) 010-129 1-29 ate (12-6) 0 (12-10) 2-14) 12-20) (12-27) tt (12-29) (12-30) 8) 1) 177 1-20) g (1-24) xico (1-28) State (1-31) 11) 1-14) 0 (2-21) (2-25)	START DNP DM{	MIN 4 11 13 13 25 12 19 27 29 23 21 20 9 6 25 25 24 22 22 11 9 20 17	FG-FA 0-0 1-2 0-1 6-8 2-6 3-7 1-2 4-8 4-7 1-13 2-7 1-2 2-4 1-3 0-1 1-1 2-4 1-3 2-7 1-12 2-3 2-3 2-3 2-5	PCT000 .500 .500 .500 .500 .500 .500 .571 .286 .500 .500 .500 .500 .500 .500 .333 .000 .800 .700 .303 .333 .333 .667 .400	0-0 0-0 0-0 0-0 0-0 0-0 0-0 0-0 0-0 0-0	PCT0000 .0000	FT-FTA 0-0 1-2 3-4 6-8 2-2 1-2 0-1 3-5 5-8 8-10 0-0 1-2 4-5 3-6 4-4 1-1 3-5 5-5-6 7 2-3	PCT000 .500 .750 .000 .500 .000 .625 .800 .000 .500 .500 .500 .500 .500 .50	0R-DR-T 0-1-1 1-0-1 1-5-6 3-0-3 5-4-9 0-0-0 2-4-6 3-4-7 6-1-7 0-3-3 4-1-5 1-0-1 1-0-1 0-0-0 2-5-7 3-2-5 0-1-1 4-1-5 0-3-3 2-0-2 2-3-5 1-1-2 1-2-3	1.0 1.0 2.3 2.4 3.5 3.0 3.4 4.1 4.0 4.1 3.6 3.6 3.7 3.6 3.6 3.5 3.6 3.5 3.6 3.5 3.6 3.5 3.6 3.5 3.6 3.6 3.6 3.6 3.6 3.6 3.6 3.6 3.6 3.6	PF 0 1 2 5 2 3 2 2 1 1 2 2 3 3 1 1 3 0 4 4 2 2 2 3 3	0 0 1 0 5 0 0 1 0 0 2 1 1 0 0 0 1 0 0 0 0 0 0 0 0	1 1 2 2 2 2 2 2 2 0 2 1 0 4 4 2 0 0 0 1 7 5 5 0 0 1 0 0 0 1 0 0 0 1 0 0 0 1 0 0 0 1 0 0 0 1 0 0 0 1 0 0 0 0 1 0 0 0 0 1 0 0 0 0 0 1 0 0 0 0 1	0 0 0 0 0 0 1 0 0 0 0 0 0 0 0 0 0 0 0 0	0 0 0 2 0 2 0 0 0 1 0 0 1 0 0 1 1 0 0 1 1 0 0 1	3 3 18 6 7 2 11 13 10 4 4 4 4 2 1 12 17 6 5 5 5 9 9 9 9 10 10 10 10 10 10 10 10 10 10 10 10 10
OPPONENT Montana (1 Northern Ca Minnesota Saint Martin New Orlean at San Fran Nevada (12 at Boise Sta at Colorado Stanfford (1 at Denver (at Hawai'i (vs. Vermon vs. Buffalo at TCU (1-3 BYU (1-10) UNLV (1-14 at Utah (1-7 Air Force (1 at Wyoming (1 at BYU (2-7) at BYU (2-1 at UNLV (2-1 at UNLV (2-1 at UNLV (2-1 at Air Force Wyoming (1 New Mexica at San Diego at San D	F (DATE) 1-14) 1-14) 01orado (11-18) (11-22) n's (11-24) is (11-26) 01cisco (11-29)2) ate (12-6) (12-10) 2-14) 12-20) (12-27) it (12-29) (12-27) it (12-30) 3) 14) 177) 1-20) g (1-24) xictio (1-28) State (1-31) 11) -14) 15 (2-21) 16 (2-21) 17 (2-28) 19 (2-28) 19 (State (3-4)	START DNP DM{	MIN 4 11 13 13 13 25 12 19 27 29 23 21 20 9 6 25 25 24 22 21 11 9 20 17 16	FG-FA 0-0 1-2 0-1 6-8 2-6 3-7 1-2 4-8 4-7 1-13 2-7 1-2-4 1-3 0-1 1-1 2-4 1-3 2-3 2-3 2-3 2-3 2-5 1-2	PCT000 .500 .500 .500 .333 .429 .500 .571 .077 .286 .500 .500 .500 .333 .000 .800 .700 1.000 .500 .667 .667 .400 .500	0-0 0-0 0-0 0-0 0-0 0-0 0-0 0-0 0-0 0-0	PCT000 .000 .000 .000 .000 .000 .000 .0	FT-FTA 0-0 1-2 3-4 6-8 2-2 1-2 0-1 3-5-8 8-10 0-0 2-4 4-5 4-4 1-1 3-5-5 6-7 5-5 6-7 2-3 2-2 2-2	PCT000 .500 .750 .750 1.000 .500 .500 .600 .600 .600 .500 .000 .500 .000 .500 1.000 .500 1.000 .8807 .750 667 1.000	0R-DR-T 0-1-1 1-0-1 1-0-1 1-5-6 3-0-3 5-4-9 0-0-0 2-4-6 3-4-7 6-1-7 0-3-3 4-1-5 1-0-1 1-0-1 0-0-0 2-5-7 3-2-5 0-1-1 4-1-5 0-3-3 2-0-2 2-3-5 1-1-2 1-2-3 0-3-3	1.0 1.0 2.3 2.4 3.5 3.0 3.4 4.1 4.0 3.6 3.6 3.6 3.6 3.5 3.6 3.5 3.6 3.5 3.6 3.5 3.6 3.5 3.6 3.5 3.6 3.5 3.6 3.6 3.6 3.6 3.6 3.6 3.6 3.6 3.6 3.6	PF 0 1 2 5 2 3 3 2 2 2 1 1 2 2 3 3 0 4 4 4 4 2 2 2 3 3 2	0 0 0 1 0 5 0 0 0 1 1 0 0 2 1 1 0 0 0 1 0 0 0 0 0 0	1 1 2 2 2 2 2 2 2 2 0 0 4 4 2 0 0 0 0 1 1 7 5 5 0 0 0 0 0 0 0 0 0 0 0 0 0 0 0 0 0	0 0 0 0 0 1 1 0 0 0 0 0 0 0 0 0 0 0 0 0	0 0 0 2 0 0 2 0 0 1 0 0 1 0 0 1 0 0 1 0 0 1 0 0 1 0	3 3 18 6 7 2 11 13 10 4 4 4 4 2 1 1 1 2 1 7 6 5 5 5 5 5 5 5 7 6 6 6 7 6 6 6 7 6 7
OPPONENT Montana (1 Northern Co Minnesota Saint Martin New Orlean at San	F (DATE) 1-14) 1-14) 01orado (11-18) (11-22) n's (11-24) is (11-26) 01cisco (11-29)2) ate (12-6) (12-10) 2-14) 12-20) (12-27) it (12-29) (12-27) it (12-30) 3) 14) 177) 1-20) g (1-24) xictio (1-28) State (1-31) 11) -14) 15 (2-21) 16 (2-21) 17 (2-28) 19 (2-28) 19 (State (3-4)	START DNP DM(DNP	MIN 4 4 11 13 25 12 19 27 29 23 21 20 9 6 25 24 22 21 11 9 20 17 16 30 30 4 23	FG-FA 0-0 1-2 0-1 6-8 2-6 3-7 1-2 4-8 4-7 1-13 2-7 1-2 2-4 1-3 0-1 1-1 2-4 1-3 2-3 2-3 2-3 2-3 2-5 1-2 1-2	PCT000 .500 .500 .500 .333 .429 .500 .571 .077 .286 .500 .500 .500 .333 .000 .700 1.000 .500 .500 .500 .500 .500 .500 .	0-0 0-0 0-0 0-0 0-0 0-0 0-0 0-0 0-0 0-0	PCT000 .000 .000 .000 .000 .000 .000 .0	FT-FTA 0-0 1-2 3-4 6-8 8-2 1-2 0-1 3-5 5-8 8-10 0-0 1-2 4-5 3-6 4-4 1-1 3-5 5-5 5-7 2-3 2-2 5-7 2-3 2-2 5-7 2-3 2-2	PCT000 .500 .750 .750 1.000 .500 .600 .625 .800 .000 .500 .500 .500 .500 .500 .600 1.000 .750 .600 1.000 .750 .600 1.000 .750 .600 1.000 .500 .500 .500 .500 .500 .500 .	0R-DR-T 0-1-1 1-0-1 1-5-6 3-0-3 5-4-9 0-0-0 2-4-6 3-4-7 6-1-7 0-3-3 4-1-5 1-0-1 1-0-1 0-0-0 2-5-7 3-2-5 0-1-1 4-1-5 0-3-3 2-0-2 2-3-5 1-1-2 1-2-3 0-3-3 2-4-6 3-5-8 1-0-1	1.0 1.0 2.3 2.4 3.5 3.0 3.4 4.1 4.0 3.6 3.6 3.6 3.5 3.6 3.5 3.6 3.5 3.6 3.5 3.6 3.5 3.6 3.6 3.5 3.6 3.6 3.6 3.6 3.6 3.6 3.6 3.6 3.6 3.6	PF 0 1 2 5 2 3 2 2 2 1 1 2 2 3 3 1 1 3 3 0 4 4 2 2 2 3 3 4 4 1 1	0 0 1 0 5 0 0 1 0 0 2 1 1 0 0 0 0 1 0 0 0 0 0 0 0	1 1 2 2 2 2 2 2 2 1 0 0 0 0 1 7 5 2 0 0 0 1 1 0 0 0 1 1 0 0 0 1 1 0 0 0 0	0 0 0 0 0 1 1 0 0 0 0 0 0 0 0 0 0 0 0 0	0 0 0 2 0 0 2 0 0 1 0 0 1 0 0 1 0 0 1 0 0 0 0	3 3 18 6 7 2 11 13 10 4 4 4 4 2 1 17 6 5 5 5 9 9 10 10 10 10 10 10 10 10 10 10 10 10 10
OPPONENT Montana (1 Northern Ca Minnesota Saint Martin New Orlean at San Fran Nevada (12 at Boise Sta at Colorado Stanfford (1 at Denver (at Hawai'i (vs. Vermon vs. Buffalo at TCU (1-3 BYU (1-10) UNLV (1-14 at Utah (1-7 Air Force (1 at Wyoming (1 at BYU (2-7) at BYU (2-1 at UNLV (2-1 at UNLV (2-1 at UNLV (2-1 at Air Force Wyoming (1 New Mexica at San Diego at San D	F (DATE) 1-14) 1-14) 01orado (11-18) (11-22) n's (11-24) is (11-26) 01cisco (11-29)2) ate (12-6) (12-10) 2-14) 12-20) (12-27) it (12-29) (12-27) it (12-30) 3) 14) 177) 1-20) g (1-24) xictio (1-28) State (1-31) 11) -14) 15 (2-21) 16 (2-21) 17 (2-28) 19 (2-28) 19 (State (3-4)	START DNP DM{	MIN 4 11 13 13 25 12 19 27 29 23 21 20 9 6 25 25 24 22 22 11 9 20 17 16 30 24	FG-FA 0-0 1-2 0-1 6-8 2-6 3-7 1-2 4-8 4-7 1-13 2-7 1-2 2-4 1-3 1-3 1-3 2-3 2-3 2-5 1-5 1-3	PCT000 .500 .500 .500 .333 .429 .500 .571 .077 .286 .500 .500 .500 .333 .000 .700 1.000 .500 .500 .500 .500 .500 .500 .	0-0 0-0 0-0 0-0 0-0 0-0 0-0 0-0 0-0 0-0	PCT000 .000 .000 .000 .000 .000 .000 .0	FT-FTA 0-0 1-2 3-4 6-8 2-2 1-2 0-1 3-5 5-8 8-10 0-0 1-2 4-5 3-6 4-4 4-5 3-6 4-4 3-5 5-5-7 2-3 2-2 2-3 2-3 3-5 3-5	PCT000 .750 .750 .000 .000 .600 .600 .500 .000 .500 .000 .500 .000 .750 .600 .750 .714 .600	0R-DR-T 0-1-1 1-0-1 1-5-6 3-0-3 5-4-9 0-0-0 2-4-6 3-4-7 6-1-7 0-3-3 4-1-5 1-0-1 1-0-1 1-0-1 2-5-7 3-2-5 0-3-3 2-0-2 2-3-2 1-1-2 1-2-3 0-3-3 2-4-6 3-3-3 2-4-6 3-3-3 2-4-6 3-3-3 2-4-6 3-3-3 2-4-6 3-3-3 2-3-5 0-3-3 0-3-	1.0 1.0 2.3 2.4 3.5 3.0 3.4 4.1 4.0 3.6 3.6 3.6 3.5 3.6 3.5 3.6 3.5 3.6 3.5 3.6 3.5 3.6 3.6 3.5 3.6 3.6 3.6 3.6 3.6 3.6 3.6 3.6 3.6 3.6	PF 0 1 2 5 2 3 3 2 2 2 1 1 2 2 3 3 3 1 1 3 3 0 4 4 2 2 2 3 2 2 3 3 4 4 4 4 2 2 3 3 2 3 3 4	0 0 0 1 0 5 0 0 0 1 0 0 2 1 1 0 0 0 0 1 0 0 0 0 0 0	1 1 2 2 2 2 2 2 0 0 4 2 0 0 1 7 5 5 2 0 0 1 0 0 1 0 0 1 0 0 1 0 1 0 0 1 0 1	0 0 0 0 0 0 1 1 0 0 0 0 0 0 0 0 0 0 0 0	0 0 0 2 0 0 2 0 0 1 1 0 0 1 1 0 0 1 1 0 0 1 1 0	3 3 18 6 7 2 11 13 10 4 4 4 4 2 1 1 1 2 1 7 6 5 5 5 5 5 7 6 7 6 7 6 7 6 7 6 7 6 7





GREEN'S CAREER TOTALS AT CSU


	TOTAL 3-PTS	REBOUNDS	
Year GP-GS Min Avg	FG FGA Pct 3FG FGA	Pct FT FTA Pct Off Def Tot Avg	PF-FO A TO Blk Stl Pts Avg
2009-10 32-32 1120 35.0) 104 291 .357 59 152	388 109 131 .832 11 67 78 2.4	82-2 80 74 9 29 376 11.8
TOTAL 32-32 1120 35.0) 104 291 .357 59 152	388 109 131 .832 11 67 78 2.4	82-2 80 74 9 29 376 11.8

2009-10 (FRESHMAN)																
OPPONENT (DATE) STAR		FG-FA	PCT.	3G-3A		FT-FTA	PCT.	OR-DR-T	AVG	PF	Α	TO	BLK	STL	PTS	
vs UC Davis (11-13) *	34	4-12	.333	3-6	.500	5-7	.714	2-4-6	6.0	2	5	3	0	-0	16	
vs Winston-Salem St (11-14) *	33	2-10	.200	0-4	.000	4-4	1.000	1-6-7	6.5	2	4	5	0	2	8	
at Oregon (11-15) *	39	4-13	.308	2-8	.250	2-2	1.000	0-4-4	5.7	2	0	1	7	1	12	
at Indiana State (11-20) *	36	5-12	.417	2-5	.400	6-8	.750	0-3-3	5.0	4	0	4	4	0	18	
MAYVILLE STATE (11-24) *	29	5-8	.625	3-3	1.000	4-4	1.000	0-2-2	4.4	2	0	2	2	0	17	
SAN FRANCISCO (11-29) *	50	5-19	.263	3-11	.273	4-4	1.000	0-1-1	3.8	2	0	8	3	2	17	
at Northern Colorado (12-01) *	34	3-11	.273	1-4	.250	6-7	.857	1-2-3	3.7	4	0	1	4	1	13	
DENVER (12-05) *	17	1-2	.500	1-2	.500	6-6	1.000	0-1-1	3.4	5	1	0	1	0	9	
COLORADO (12-10) *	37	5-13	.385	2-6	.333	9-11	.818	1-4-5	3.6	2	0	1	3	1	21	
MONTANA (12-12) *	38	5-8	.625	3-4	.750	5-9	.556	1-4-5	3.7	3	0	2	1	0	18	
NORTHERN ARIZONA (12-20)*	34	5-15	.333	2-8	.250	6-8	.750	1-3-4	3.7	2	0	0	1	1	18	
at UCLA (12-22) *	34	2-10	.200	2-5	.400	2-2	1.000	0-1-1	3.5	3	0	0	2	0	8	
at Fresno State (12-28) *	34	4-14	.286	2-7	.286	2-2	1.000	0-1-1	3.3	4	0	4	6	1	12	
YALE (12-31) *	28	2-3	.667	1-2	.500	0-0	.000	0-0-0	3.1	3	0	2	1	0	5	
at Wyoming (01-06) *	27	5-11	.455	3-5	.600	2-2	1.000	0-0-0	2.9	2	0	1	2	0	15	
AIR FORCE (01-09) *	32	2-7	.286	2-4	.500	3-3	1.000	1-0-1	2.8	1	0	2	1	2	9	
at BYU (01-16) *	29	2-8	.250	0-2	.000	3-6	.500	0-3-3	2.8	2	0	2	1	0	7	
UNLV (01-20) *	31	6-16	.375	5-8	.625	3-3	1.000	0-2-2	2.7	5	1	1	1	0	20	
at New Mexico (01-23) *	38	5-10	.500	3-7	.429	0-0	.000	0-0-0	2.6	1	0	2	4	0	13	
TCU (01-27) *	37	2-10	.200	0-5	.000	3-4	.750	0-1-1	2.5	4	0	3	0	0	7	
SAN DIEGO STATE (01-30) *	40	2-9	.222	0-2	.000	5-5	1.000	0-2-2	2.5	2	0	1	2	0	9	
at Utah (02-03) *	40	2-9	.222	0-3	.000	9-9	1.000	0-4-4	2.5	2	0	3	1	0	13	
WYOMING (02-06) *	37	4-5	.800	3-3	1.000	0-1	.000	0-3-3	2.6	2	0	5	1	0	11	
at Air Force (02-09)	39	2-5	.400	2-5	.400	4-5	.800	1-3-4	2.6	2	0	1	0	0	10	
BYU (02-17) *	38	2-6	.333	2-5	.400	4-4	1.000	0-2-2	2.6	1	0	1	1	0	10	
at UNLV (02-20) *	34	2-7	.286	2-5	.400	0-0	.000	0-1-1	2.5	2	0	1	2	0	6	
NEW MEXICO (02-23) *	40	3-8	.375	2-4	.500	3-4	.750	0-1-1	2.5	4	0	6	3	1	11	
at TCU (02-27) *	36	4-4	1.000	2-2	1.000		1.000	0-2-2	2.5	3	0	4	2	0	14	
at San Diego State (03-03) *	33	0-4	.000	0-4	.000	0-0	.000	1-1-2	2.4	2	0	3	3	0	0	
UTAH (03-06) *	35	1-5	.200	0-2	.000	3-4	.750	0-4-4	2.5	3	0	1	1	0	5	
vs. San Diego State (03-11) *	39	4-9	.444	2-3	.667	2-3	.667	0-1-1	2.5	1	0	4	2	1	12	
at Morehead State (03-17) *	38	4-8	.500	4-8	.500	0-0	.000	1-1-2	2.4	3	0	5	4	0	12	
Totals	32	104-291	.357	59-152	.388	109-131	.832	11-67-78	2.4	82	80	74	9	29	376	

2000 10 (EDECUMAN)









CAREER HIGHS

Minutes

33 vs. Northern Arizona (12/20/09)

Points 15 vs. Yale (12/31/09)

Rebounds

17 vs. San Francisco (11/29/09)

4 on two occassions

Blocks

2 on two occasions

Steals

3 on two occasions

Field Goals

6 vs. Yale (12/31/09)

Field-Goal Attempts 6 vs. Yale (12/31/09)

Three-Pointers 1 vs. Wyoming (02/06/10)

Free Throws

3 on two occasions

SOPHOMORE • FORWARD • 6-5 / 200 ARVADA, COLO. (RALSTON VALLEY HIGH SCHOOL) PIERCE HORN

2009-10 (FRESHMAN): Tied for second all-time among CSU freshmen, appearing in 32 games... Averaged 20.3 minutes a contest, fifth most on the team... Connected on more than half (52.9 percent) of his shots...Averaged 2.6 points per game...Held the third-best rebounding average on the team (4.2 points per game)...Tied for thea high with 12 blocks...Recorded 32 steals, third most on the team...Shot a perfect 6-for-6 from the floor and scored a career-high 15 points in a win over Yale on Dec. 31...Became the first Ram in more than two years to record 15-or-more rebounds with 17 against San Francisco on Nov. 29, one rebound shy of the MWC freshman single-game record.

HIGH SCHOOL: As a senior, averaged 15.6 points a contest while shooting .794 from the field (127-of-160)... Rated Colorado's No. 1 small forward by Scouts, Inc. ... In his junior season, averaged 18.6 points, 10.7 rebounds, 4.7 assists and 3.3 steals per game... During his sophomore campaign, scored the game-winning basket in the semifinal contest of the 4A state tournament for Ralston Valley.


PERSONAL: Born to Stan and Jennifer Hornung on April 27, 1991... Born in Long Beach, Calif., and raised in Arvada, Colo. ... One of four siblings (Brock, 21: Grant. 17: Elizabeth: 15) ... Father played football at the University of Colorado and Colorado State... Grandfather played basketball at Marquette... Majoring in business at Colorado State.

HORNUNG'S CAREER TOTALS AT CSU

				TOTAL			3-PTS					- 1	REBOU	JNDS								
Year GP-GS	Min	Avg	FG	FGA	Pct	3FG	FGA	Pct	FT	FTA	Pct	Off	Def	Tot	Avg	PF-FO	Α	TO	Blk	Stl	Pts	Avg
2009-10 32-10	648	20.3	36	68	.529	2	9	.222	9	17	.529	57	76	133	4.2	110-9	42	30	12	32	83	2.6
TOTAL32-10	648	20.3	36	68	.529	2	9	.222	9	17	.529	57	76	133	4.2	110-9	42	30	12	32	83	2.6

2009-10 (FRESHMAN)																
OPPONENT (DATE) S	TART	MIN	FG-FA	PCT.	3G-3A	PCT.	FT-FTA	PCT.	OR-DR-T	AVG	PF	Α	TO	BLK	STL	PTS
vs UC Davis (11-13)		23	0-0	.000	0-0	.000	0-0	.000	0-2-2	2.0	3	0	4	1	3	0
vs Winston-Salem St (11-14))	17	0-0	.000	0-0	.000	0-0	.000	0-2-2	2.0	5	1	1	0	2	0
at Oregon (11-15)		20	1-3	.333	0-0	.000	0-0	.000	3-3-6	3.3	4	0	2	0	0	2
at Indiana State (11-20)		20	1-1	1.000	0-0	.000	0-0	.000	1-6-7	4.3	2	0	1	1	0	2
MAYVILLE STATE (11-24)		19	2-4	.500	0-0	.000	0-2	.000	1-3-4	4.2	2	0	1	1	0	4
SAN FRANCISCO (11-29)		29	2-4	.500	0-0	.000	3-4	.750	9-8-17	6.3	5	1	2	0	1	7
at Northern Colorado (12-01))	20	0-0	.000	0-0	.000	0-0	.000	2-3-5	6.1	5	1	1	2	1	0
DENVER (12-5)	*	17	0-0	.000	0-0	.000	0-0	.000	1-1-2	5.6	4	1	0	0	1	0
COLORADO (12-10)		9	0-1	.000	0-0	.000	0-0	.000	2-1-3	5.3	5	2	0	0	2	0
MONTANA (12-12)		24	1-1	1.000	0-0	.000	1-2	.500	2-6-8	5.6	4	1	3	0	1	3
NORTHERN ARIZONA (12-20	0)*	33	0-0	.000	0-0	.000	1-2	.500	2-4-6	5.6	3	1	2	0	1	1
at UCLA (12-22)	*	27	1-3	.333	0-0	.000	0-0	.000	3-1-4	5.5	5	4	1	1	1	2
at Fresno State (12-28)	*	26	2-3	.667	0-0	.000	0-0	.000	0-2-2	5.2	3	2	0	0	2	4
YALE (12-31)	*	21	6-6	1.000	0-0	.000	3-3	1.000	3-3-6	5.3	4	2	1	0	0	15
at Wyoming (01-06)	*	30	1-1	1.000	0-0	.000	0-0	.000	2-4-6	5.3	3	3	2	1	0	2
AIR FORCE (01-09)	*	28	3-4	.750	0-0	.000	0-2	.000	3-3-6	5.4	1	0	0	1	3	6
at BYU (01-16)	*	29	2-2	1.000	0-0	.000	0-0	.000	2-2-4	5.3	4	0	1	0	1	4
UNLV (01-20)	*	27	2-4	.500	0-0	.000	1-2	.500	4-1-5	5.3	2	3	1	0	1	5
at New Mexico (01-23)	*	13	2-3	.667	0-0	.000	0-0	.000	2-1-3	5.2	5	1	0	0	0	4
TCU (01-27)		19	1-1	1.000	0-0	.000	0-0	.000	0-1-1	5.0	0	0	3	1	2	2
SAN DIEGO STATE (01-30)		19	1-4	.250	0-1	.000	0-0	.000	3-4-7	5.0	5	1	3	2	1	2
at Utah (02-03)		19	1-1	1.000	0-0	.000	0-0	.000	2-0-2	4.9	2	0	1	0	1	2
WYOMING (02-06)		13	1-1	1.000	1-1	1.000	0-0	.000	2-0-2	4.8	5	0	0	1	0	3
at Air Force (02-09)		19	0-1	.000	0-1	.000	0-0	.000	0-3-3	4.7	3	1	0	0	0	0
BYU (02-17)		18	0-1	.000	0-1	.000	0-0	.000	0-2-2	4.6	1	3	0	0	1	0
at UNLV (02-20)		13	0-4	.000	0-2	.000	0-0	.000	1-0-1	4.5	3	1	1	1	1	0
NEW MEXICO (02-23)		21	1-3	.333	0-1	.000	0-0	.000	1-3-4	4.4	4	1	2	0	1	2
at TCU (02-27)		12	2-2	1.000	0-0	.000	0-0	.000	0-2-2	4.4	5	0	1	0	0	4
at San Diego State (03-03)		13	1-3	.333	0-1	.000	0-0	.000	2-0-2	4.3	3	1	1	0	1	2
UTAH (03-06)		18	1-1	1.000	0-0	.000	0-0	.000	3-3-6	4.3	4	0	0	0	1	2
vs. San Diego State (03-11)		15	1-4	.250	1-1	1.000	0-0	.000	1-0-1	4.2	3	1	1	0	1	3
at Morehead State (03-17)		17	0-2	.000	0-0	.000	0-0	.000	0-2-2	4.2	2	1	1	0	0	0
Totals	10	631	36-66	.545	2-9	.222	9-17	.529	57-74-131	4.2	108	41	29	12	32	83







McFARLAND'S CAREER TOTALS AT CSU

TOTAL 3-PTS REBOUNDS FG FGA Pct 3FG FGA Pct Off Def Tot Ava Ava FT FTA Pct PF-FO TO Blk Stl Pts Ava 2007-08 32-31 29.0 95 228 .417 94 .750 145 4.5 11 8 266 2008-09 31-31 28.3 83 208 .399 55 130 .423 38 47 126 4.1 8 10 259 2009-10 23-3 333 14.5 40 99 .404 74 .405 13 22 31 1.3 18-0 5 121 11 16 1 TOTAL.....86-65 2139 24.9 218 535 125 298 108 222 302 3.5 69 95

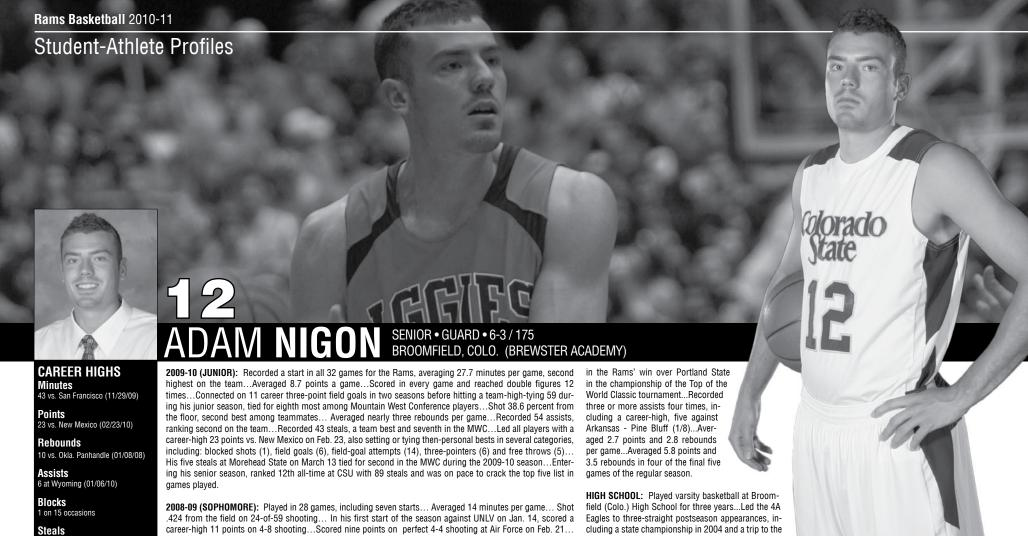
(32)... Allen played basketball at Western Illinois... Nickname: Dre... Was AAU teammates with Marcus Lawrence (UNLV)...Lists his favorite music group as Outkast and favorite TV show as The Fresh Prince of Bel-Air.

	2009-10 (JUNIOR)															
	OPPONENT (DATE) START	MIN	FG-FA	PCT.	3G-3A	PCT.	FT-FTA	PCT.	OR-DR-T	AVG	PF	Α	TO	BLK	STL	PTS
	vs UC Davis (11-13)	23	7-10	.700	6-9	.667	0-1	.000	0-1-1	1.0	1	1	1	0	0	20
	vs Winston-Salem St (11-14)	25	5-11	.455	3-6	.500	0-0	.000	2-2-4	2.5	1	0	0	0	0	13
	at Oregon (11-15)	28	2-6	.333	2-4	.500	2-3	.667	1-3-4	3.0	0	0	0	0	1	8
	at Indiana State (11-20)	23	4-8	.500	3-5	.600	0-0	.000	0-2-2	2.8	2	0	0	0	0	11
	MAYVILLE STATE (11-24) *	22	1-4	.250	1-4	.250	0-0	.000	0-2-2	2.6	1	1	1	0	0	3
	SAN FRANCISCO (11-29) *	32	4-8	.500	1-3	.333	1-1	1.000	0-0-0	2.2	2	0	2	0	1	10
	at Northern Colorado (12-01) *	26	3-11	.273	2-9	.222	2-2	1.000	2-3-5	2.6	1	1	4	0	0	10
	DENVER (12-05)	22	0-1	.000	0-1	.000	4-4	1.000	0-2-2	2.5	3	0	2	1	1	4
	COLORADO (12-10)	DNP														
	MONTANA (12-12)	DNP														
	NORTHERN ARIZONA (12-20)	DNP														
	at UCLA (12-22)	DNP														
	at Fresno State (12-28)	12	1-4	.250	1-3	.333	0-0	.000	1-0-1	2.3	2	0	0	0	0	3
	YALE (12-31)	14	3-5	.600	3-5	.600	0-0	.000	0-1-1	2.2	1	1	0	0	0	9
	at Wyoming (01-06)	6	0-3	.000	0-3	.000	0-0	.000	0-1-1	2.1	0	0	0	0	0	0
	AIR FORCE (01-09)	7	0-1	.000	0-1	.000	0-0	.000	0-1-1	2.0	0	0	0	0	1	0
	at BYU (01-16)	14	0-4	.000	0-2	.000	0-0	.000	0-0-0	1.8	2	0	1	0	0	0
	UNLV (01-20)	DNP														
	at New Mexico (01-23)	13	2-4	.500	2-4	.500	2-2	1.000	0-1-1	1.8	2	0	1	0	0	8
	TCU (01-27)	DNP														
	SAN DIEGO STATE (01-30)	DNP														
	at Utah (02-03)	7	0-1	.000	0-1	.000	0-0	.000	1-0-1	1.7	0	0	0	0	1	0
	WYOMING (02-06)	13	4-5	.800	3-4	.750	0-0	.000	1-0-1	1.7	0	1	0	0	0	11
	at Air Force (02-09)	11	1-3	.333	1-3	.333	0-0	.000	0-2-2	1.7	0	1	1	0	0	3
	BYU (02-17)	2	0-1	.000	0-1	.000	0-0	.000	0-0-0	1.6	0	0	0	0	0	0
	at UNLV (02-20)	14	2-5	.400	2-4	.500	0-0	.000	0-0-0	1.5	0	0	0	0	0	6
	NEW MEXICO (02-23)	DNP														
	at TCU (02-27)	7	0-2	.000	0-1	.000	0-0	.000	0-0-0	1.5	0	0	2	0	0	0
	at San Diego State (03-03)	7	0-0	.000	0-0	.000	0-0	.000	0-1-1	1.4	0	0	0	0	0	0
	UTAH (03-06)	DNP									_			_	_	_
	vs. San Diego State (03-11)	3	1-2	.500	0-1	.000	0-0	.000	1-0-1	1.4	0	1	1	0	0	2
	at Morehead State (03-17)	2	0-0	.000	0-0	.000	0-0	.000	0-0-0	1.3	0	0	0	0	0	0
	Totals 3	333	40-99	.404	30-74	.405	11-13	.846	9-22-31	1.3	18	7	16	1	5	121
_	2008-09 (SOPHOMORE)															



2008-09 (SOPHOMORE)																	_
OPPONENT (DATE)	START	MIN	FG-FA	PCT.	3G-3A		FT-FTA			AVG	PF	Α	TO	BLK	STL	PTS	
Montana (11-14)	*	24	3-5	.600	3-5	.600	0-0	.000	0-2-2	2.0	2	0	0	0	1	9	
Northern Colorado (11-18)	* (29	1-8	.125	0-3	.000	5-5	1.000	3-5-8	5.0	3	0	4	0	2	7	
Minnesota (11-22)	*	27	6-8	.750	4-4	1.000	0-0	.000	1-2-3	4.3	0	1	1	0	0	16	
Saint Martin's (11-24)	*	34	8-11	.727	4-5	.800	3-3	1.000	2-8-10	5.8	2	1	0	0	0	23	
New Orleans (11-26)	*	35	6-10	.600	2-5	.400	1-2	.500	0-4-4	5.4	2	2	0	0	2	15	
San Francisco (11-29)	*	27	5-10	.500	4-7	.571	0-0	.000	1-4-5	5.3	4	1	1	0	0	14	
Nevada (12-2)	*	34	3-7	.429	2-3	.667	6-6	1.000	3-3-6	5.4	2	1	2	0	0	14	
at Boise State (12-6)	*	30	3-8	.375	1-3	.333	0-0	.000	2-3-5	5.4	3	1	2	0	0	7	
at Colorado (12-10)	*	20	0-3	.000	0-3	.000	1-4	.250	0-3-3	5.1	2	1	1	0	0	1	
Stanford (12-14)	*	30	2-7	.286	2-5	.400	0-0	.000	1-2-3	4.9	1	0	1	0	0	6	
at Denver (12-20)	*	29	2-7	.286	1-2	.500	0-0	.000	3-4-7	5.1	1	0	0	1	1	5	
at Hawai`i (12-27)	*	31	1-4	.250	1-3	.333	1-2	.500	0-2-2	4.8	2	1	3	0	0	4	
vs. Vermont (12-29)	*	30	3-6	.500	2-4	.500	2-2	1.000	3-6-9	5.2	2	2	2	0	0	10	
vs. Buffalo (12-30)	*	31	3-10	.300	3-6	.500	0-0	.000	2-1-3	5.0	2	2	0	0	0	9	
at TCU (1-3)	*	30	3-8	.375	1-3	.333	0-0	.000	3-2-5	5.0	2	3	0	1	1	7	
BYU (1-10)	*	25	1-7	.143	0-4	.000	0-0	.000	2-2-4	4.9	0	1	0	1	0	2	
UNLV (1-14)	*	34	3-8	.375	1-5	.200	3-4	.750	0-1-1	4.7	1	0	1	0	0	10	
at Utah (1-17)	*	28	1-5	.200	1-4	.250	0-0	.000	0-1-1	4.5	1	2	1	0	0	3	
Air Force (1-20)	*	28	3-4	.750	1-2	.500	0-0	.000	1-5-6	4.6	1	1	2	2	0	7	
at Wyoming (1-24)	*	25	3-8	.375	2-4	.500	0-0	.000	1-5-6	4.7	2	1	0	0	1	8	
at New Mexico (1-28)	*	26	2-3	.667	2-3	.667	0-0	.000	0-5-5	4.7	1	0	2	0	0	6	
San Diego State (1-31)	*	18	1-6	.167	0-2	.000	0-0	.000	1-3-4	4.6	2	1	0	2	0	2	
TCU (2-7)	*	16	1-3	.333	1-3	.333	0-0	.000	0-2-2	4.5	2	0	0	0	0	3	
at BYU (2-11)	*	25	1-6	.167	1-6	.167	1-2	.500	0-1-1	4.4	0	1	0	0	2	4	
at UNLV (2-14)	*	27	2-6	.333	1-2	.500	6-6	1.000	0-1-1	4.2	3	2	0	0	0	11	
Utah (2-18)	*	27	2-7	.286	1-4	.250	0-0	.000	2-1-3	4.2	2	0	0	0	0	5	
at Air Force (2-21)	*	26	4-7	.571	4-7	.571	1-2	.500	0-2-2	4.1	3	0	1	0	0	13	
Wyoming (2-25)	*	35	5-10	.500	5-9	.556	1-2	.500	0-4-4	4.1	4	2	0	0	0	16	
New Mexico (2-28)	*	47	2-7	.286	2-6	.333	5-5	1.000	0-5-5	4.1	3	0	2	0	0	11	
at San Diego State (3-4)	*	25	1-3	.333	1-3	.333	2-2	1.000	0-4-4	4.1	2	3	1	0	0	5	
vs. Air Force (3-11)	*	25	2-6	.333	2-5	.400	0-0	.000	1-1-2	4.1	3	1	1	1	0	6	
Totals	31	878	83-208	.399	55-130	.423	38-47	.809	32-94-126	4.1	60	31	28	8	10	259	

2007-08 (FRESHMAN)																
()	TART	MIN	FG-FA	PCT.	3G-3A		FT-FTA	PCT.	OR-DR-T	AVG	PF	A	TO	BLK	STL	PTS
at Montana (11-9)	*	24	0-5	.000	0-0	.000	0-0	.000	0-3-3	3.0	2	1	3	0	0	0
vs. Oregon State (11-15)	*	28	5-8	.625	0-0	.000	1-2	.500	2-2-4	3.5	1	2	1	0	0	11
vs. Tennessee State (11-17)	*	34	4-8	.500	2-3	.667	1-1	1.000	1-2-3	3.3	0	1	1	0	1	11
vs. Portland State (11-18)	*	25	2-7	.286	1-1	1.000	0-0	.000	0-2-2	3.0	2	0	2	0	0	5
at Stanford (11-24)	*	31	3-6	.500	1-2	.500	2-4	.500	2-6-8	4.0	0	1	1	0	0	9
Arkansas-Pine Bluff (11-28)	*	26	2-3	.667	0-0	.000	3-4	.750	0-2-2	3.7	2	0	1	0	0	7
at Northern Colorado (12-1)	*	29	2-6	.333	0-1	.000	1-1	1.000	2-2-4	3.7	4	1	3	1	1	5
Denver (12-5)	*	22	0-2	.000	0-1	.000	0-0	.000	0-4-4	3.8	0	0	2	0	0	0
at Minnesota (12-8)		27	3-4	.750	0-0	.000	4-5	.800	2-3-5	3.9	1	2	1	0	0	10
at North Dakota State (12-15)	*	32	2-6	.333	0-1	.000	0-0	.000	1-3-4	3.9	2	2	1	0	0	4
at Nevada (12-19)	*	33	6-10	.600	4-5	.800	1-1	1.000	1-2-3	3.8	1	1	1	2	1	17
Colorado (12-22)	*	35	3-5	.600	2-3	.667	0-0	.000	0-4-4	3.8	3	1	1	0	0	8
Western State College (12-29)	*	19	2-5	.400	2-2	1.000	2-2	1.000	0-4-4	3.8	0	1	0	0	1	8
UNLV (1-5)	*	30	6-11	.545	2-3	.667	0-0	.000	4-2-6	4.0	1	1	4	1	0	14
Oklahoma Panhandle (1-8)	*	36	5-8	.625	2-5	.400	1-2	.500	0-5-5	4.1	2	0	1	0	0	13
at BYU (1-12)	*	22	1-5	.200	0-2	.000	2-2	1.000	0-4-4	4.1	5	2	2	0	0	4
TCU (1-19)	*	34	4-9	.444	1-5	.200	0-0	.000	2-1-3	4.0	1	0	1	0	0	9
at Air Force (1-22)	*	34	1-6	.167	1-3	.333	2-2	1.000	0-5-5	4.1	4	1	0	0	1	5
at Wyoming (1-26)	*	33	2-11	.182	1-5	.200	2-2	1.000	2-5-7	4.2	1	1	1	1	0	7
San Diego State (1-29)	*	27	1-5	.200	0-3	.000	2-4	.500	2-3-5	4.3	4	2	0	0	1	4
Utah (2-2)	*	25	1-5	.200	0-4	.000	0-0	.000	1-0-1	4.1	2	0	2	0	1	2
at New Mexico (2-5)	*	25	3-7	.429	1-4	.250	0-0	.000	1-3-4	4.1	1	1	4	0	0	7
at UNLV (2-9)	*	26	0-2	.000	0-2	.000	1-2	.500	0-6-6	4.2	1	0	1	0	0	1
BYU (2-13)	*	24	5-7	.714	3-3	1.000	2-2	1.000	0-3-3	4.1	3	2	0	0	1	15
at TCU (2-20)	*	34	2-6	.333	0-3	.000	3-4	.750	4-4-8	4.3	0	2	4	0	0	7
Air Force (2-23)	*	33	4-9	.444	4-6	.667	2-4	.500	1-5-6	4.3	0	2	2	3	0	14
Wyoming (2-27)	*	30	2-9	.222	0-3	.000	0-0	.000	2-4-6	4.4	3	1	2	0	0	4
at San Diego State (3-1)	*	30	5-10	.500	1-1	1.000	2-2	1.000	4-2-6	4.5	1	1	0	0	0	13
at Utah (3-4)	*	31	6-17	.353	3-9	.333	0-0	.000	0-1-1	4.3	2	0	2	0	0	15
New Mexico (3-8)	*	26	4-7	.571	2-2	1.000	0-0	.000	3-7-10	4.5	3	1	4	1	0	10
vs. Wyoming (3-12)	*	30	6-10	.600	4-6	.667	2-2	1.000	1-4-5	4.5	4	1	1	2	0	18
vs. BYU (3-13)	*	33	3-9	.333	3-6	.500	0-0	.000	1-3-4	4.5	0	0	2	0	0	9
	31	928	95-228	.417	40-94	.426	36-48	.750	39-106-145	4.5	56	31	51	11	8	266



5 on two occasions

Field Goals

7 vs. San Diego State (03/11/10)

Field-Goal Attempts 14 vs. New Mexico (02/23/10)

Three-Pointers 6 vs. New Mexico (02/23/10)

Free Throws 5 on two occasions Over a four-game stretch from Dec. 20-30 (Denver, Hawaii, Vermont, Buffalo), was a key factor off of the bench, averaging 5.8 points on .900 (9-10) shooting...Recorded season highs in rebounds (6) and assists (4) against Air Force on Jan. 20...Recorded at least one steal in 15 games, including a stretch of nine games from Dec. 20 to Jan. 17, averaging 2.0 steals per game during that span... Became the first player in nearly two years to collect five steals in a single game when he did so against UNLV on Jan. 14, a career high... His 27 steals on the season ranked second on the team... He was two steals shy of first place, despite playing less than half the time as the leader

2007-08 (FRESHMAN): Became a key contributor, playing in all 32 games and starting 19 games...Averaged 20.3 minutes per game...Recorded a career-high 37 minutes played and 10 rebounds against Oklahoma Panhandle State...Led all Rams guards with a 48.4 percent shooting percentage from the field...Made a key rebound

final four in 2006... Was named second-team all-state in 2005...Was named second-team all-state and firstteam all-district in 2006

PERSONAL: Born Nov. 8, 1987, in Denver, Colo...Son. of Nathan Nigon and Pam Cutler...One of three children...Has two sisters: Marissa (24) and Sarah (23)... Majoring in business...Lists his favorite TV show as Entourage and his favorite professional athlete as Michael

NIGON'S CAREER TOTALS AT CSU

	TOT	AL	3-PTS	F	REBOUNDS	
Year GP-GS Min	Avg FG FG	A Pct 3FG	FGA Pct FT	Γ FTA Pct Off	Def Tot Avg PF-FO	A TO Blk Stl Pts Avg
2007-08 32-19 658	20.6 42 8	4 .500 5	12 .417 10	0 20 .500 24	64 88 2.8 56-0	35 37 4 19 99 3.1
2008-09 28-7 391	14.0 25 5	9 .424 6	24 .250 17	7 23 .739 9	31 40 1.4 36-1	23 26 2 27 73 2.6
2009-10 32-32 886	27.7 92 22	9 .402 59	153 .386 36	5 53 .679 14	78 92 2.9 75-1	54 62 9 43 279 8.7
TOTAL92-58 1935	21.0 159 37	2 .427 70	189 .370 63	3 96 .656 47	173 220 2.4 167-2	112 125 15 89 451 4.9

2009-10 (JUNIOR)																
. ,	START	MIN	FG-FA	PCT.	3G-3A		FT-FTA	PCT.	OR-DR-T	AVG	PF	Α	TO	BLK	STL	PTS
vs UC Davis (11-13)	*	31	4-7	.571	3-6	.500	0-0	.000	0-4-4	4.0	3	2	2	0	3	11
vs Winston-Salem St (11-1-	4) *	31	4-8	.500	2-4	.500	1-3	.333	0-6-6	5.0	2	0	4	0	0	11
at Oregon (11-15)	*	30	1-4	.250	1-3	.333	0-0	.000	0-0-0	3.3	2	5	5	0	0	3
at Indiana State (11-20)	*	30	1-6	.167	0-2	.000	2-2	1.000	2-0-2	3.0	1	1	1	0	0	4
MAYVILLE STATE (11-24)	*	20	1-3	.333	0-2	.000	0-0	.000	1-1-2	2.8	1	0	1	0	2	2
SAN FRANCISCO (11-29)	*	43	4-11	.364	2-6	.333	1-3	.333	0-7-7	3.5	2	3	2	0	1	11
at Northern Colorado (12-0	1) *	24	2-5	.400	2-4	.500	1-2	.500	1-3-4	3.6	5	0	1	0	0	7
DENVER (12-05)	*	32	3-6	.500	3-4	.750	5-8	.625	0-5-5	3.8	2	3	4	0	2	14
COLORADO (12-10)	*	22	2-8	.250	1-5	.200	4-4	1.000	1-3-4	3.8	2	3	2	1	4	9
MONTANA (12-12)	*	34	6-9	.667	4-7	.571	1-2	.500	0-2-2	3.6	3	1	2	1	2	17
NORTHERN ARIZONA (12-2	20)*	27	0-2	.000	0-1	.000	1-2	.500	0-3-3	3.5	4	5	2	0	0	1
at UCLA (12-22)	*	31	4-6	.667	2-4	.500	0-0	.000	0-1-1	3.3	1	1	1	0	1	10
at Fresno State (12-28)	*	29	1-8	.125	0-4	.000	0-0	.000	0-2-2	3.2	2	1	2	0	2	2
YALE (12-31)	*	16	4-7	.571	3-6	.500	1-1	1.000	0-0-0	3.0	4	0	0	0	3	12
at Wyoming (01-06)	*	35	5-11	.455	3-8	.375	3-5	.600	0-4-4	3.1	2	6	2	0	0	16
AIR FORCE (01-09)	*	25	2-8	.250	2-6	.333	0-0	.000	0-2-2	3.0	2	1	3	1	0	6
at BYU (01-16)	*	23	1-6	.167	1-4	.250	3-4	.750	0-2-2	2.9	1	0	2	0	2	6
UNLV (01-20)	*	35	4-11	.364	2-7	.286	2-2	1.000	1-3-4	3.0	2	1	4	0	1	12
at New Mexico (01-23)	*	28	4-7	.571	1-4	.250	0-0	.000	0-2-2	2.9	3	2	2	0	2	9
TCU (01-27)	*	21	2-4	.500	2-3	.667	1-2	.500	0-1-1	2.9	2	2	1	1	0	7
SAN DIEGO STATE (01-30)	*	29	2-4	.500	2-4	.500	0-0	.000	0-1-1	2.8	1	2	2	0	3	6
at Utah (02-03)	*	21	3-4	.750	3-4	.750	0-0	.000	1-2-3	2.8	4	0	0	0	1	9
WYOMING (02-06)	*	26	2-7	.286	2-6	.333	0-0	.000	0-3-3	2.8	2	3	1	0	0	6
at Air Force (02-09)	*	32	2-7	.286	1-5	.200	0-3	.000	1-6-7	3.0	2	0	1	0	2	5
BYU (02-17)	*	20	2-6	.333	2-5	.400	0-0	.000	0-1-1	2.9	3	2	2	0	0	6
at UNLV (02-20)	*	21	2-7	.286	1-3	.333	1-1	1.000	1-2-3	2.9	1	0	1	0	1	6
NEW MEXICO (02-23)	*	30	6-14	.429	6-13	.462	5-5	1.000	2-1-3	2.9	4	2	0	1	1	23
at TCU (02-27)	*	28	4-12	.333	1-9	.111	0-0	.000	1-1-2	2.9	3	2	1	1	0	9
at San Diego State (03-03)	*	27	2-9	.222	0-1	.000	0-0	.000	1-2-3	2.9	1	2	2	1	4	4
UTAH (03-06)	*	25	0-3	.000	0-1	.000	4-4	1.000	0-5-5	2.9	2	1	2	1	1	4
vs. San Diego State (03-11)	*	34	7-12	.583	4-7	.571	0-0	.000	1-1-2	2.9	2	1	4	0	0	18
at Morehead State (03-17)	*	26	5-7	.714	3-5	.600	0-0	.000	0-2-2	2.9	4	2	3	1	5	13
Totals	32	886	92-229	.402	59-153	.386	36-53	.679	14-78-92	2.9	75	54	62	9	43	279
0000 00 (000000000)																



2008-09 (SOPHOMORE)																
OPPONENT (DATE)	START	MIN	FG-FA	PCT.	3G-3A		FT-FTA	PCT.	OR-DR-T	AVG	PF	Α	TO	BLK	STL	PΊ
Montana (11-14)		15	0-2	.000	0-1	.000	0-0	.000	0-1-1	1.0	0	0	1	0	0	
Northern Colorado (11-18		6	0-1	.000	0-1	.000	0-0	.000	0-0-0	0.5	0	0	0	0	1	
Minnesota (11-22)	DNP															
Saint Martin's (11-24)		8	0-0	.000	0-0	.000	0-0	.000	0-1-1	0.7	0	0	1	0	0	
New Orleans (11-26)		11	1-3	.333	1-2	.500	0-0	.000	1-1-2	1.0	2	1	1	0	0	
at San Francisco (11-29)		21	1-2	.500	1-2	.500	0-0	.000	1-1-2	1.2	1	1	0	0	0	
Nevada (12-2)		0	0-0	.000	0-0	.000	0-0	.000	0-0-0	1.0	1	0	0	0	0	
at Boise State (12-6)	DNP															
at Colorado (12-10)		1	0-0	.000	0-0	.000	0-0	.000	0-0-0	0.9	0	0	0	0	0	
Stanford (12-14)	DNP															
at Denver (12-20)		13	4-4	1.000	1-1	1.000	0-0	.000	0-0-0	8.0	5	2	1	0	1	
at Hawai`i (12-27)		24	2-3	.667	0-1	.000	2-2	1.000	2-1-3	1.0	2	2	0	0	1	
vs. Vermont (12-29)		23	1-1	1.000	1-1	1.000	0-0	.000	1-3-4	1.3	3	2	2	0	3	
vs. Buffalo (12-30)		22	2-2	1.000	1-1	1.000	0-2	.000	1-2-3	1.5	1	0	2	0	1	
at TCU (1-3)		19	1-3	.333	0-0	.000	0-0	.000	0-1-1	1.4	2	1	1	0	2	
BYU (1-10)		18	0-4	.000	0-3	.000	1-2	.500	1-2-3	1.5	1	0	1	1	1	
UNLV (1-14)	*	30	4-8	.500	1-2	.500	2-4	.500	0-3-3	1.6	3	1	1	0	5	
at Utah (1-17)	*	20	0-3	.000	0-2	.000	0-0	.000	1-0-1	1.6	2	1	0	0	3	
Air Force (1-20)	*	30	0-3	.000	0-1	.000	4-4	1.000	0-6-6	1.9	4	4	3	0	1	
at Wyoming (1-24)	*	23	2-5	.400	0-2	.000	1-1	1.000	0-0-0	1.8	3	3	0	1	0	
at New Mexico (1-28)	*	18	1-1	1.000	0-0	.000	0-0	.000	0-0-0	1.7	0	0	5	0	0	
San Diego State (1-31)	*	11	0-1	.000	0-0	.000	3-4	.750	0-0-0	1.6	1	0	2	0	1	
TCU (2-7)	*	10	0-3	.000	0-2	.000	2-2	1.000	0-0-0	1.5	1	0	1	0	1	
at BYU (2-11)		10	0-2	.000	0-2	.000	0-0	.000	0-2-2	1.5	2	2	0	0	3	
at UNLV (2-14)		12	1-1	1.000	0-0	.000	1-1	1.000	0-3-3	1.6	1	0	1	0	0	
Utah (2-18)		4	1-1	1.000	0-0	.000	0-0	.000	0-0-0	1.5	0	0	1	0	1	
at Air Force (2-21)		25	4-4	1.000	0-0	.000	1-1	1.000	0-2-2	1.5	1	2	2	0	2	
Wyoming (2-25)		2	0-0	.000	0-0	.000	0-0	.000	0-0-0	1.5	0	0	0	0	0	
New Mexico (2-28)		6	0-0	.000	0-0	.000	0-0	.000	1-1-2	1.5	0	0	0	0	0	
at San Diego State (3-4)		4	0-1	.000	0-0	.000	0-0	.000	0-1-1	1.5	0	0	0	0	0	
vs. Air Force (3-11)		5	0-1	.000	0-0	.000	0-0	.000	0-0-0	1.4	0	1	0	0	0	
Totals	7	391	25-59	424	6-24	250	17-23	739	9-31-40	14	36	23	26	2	27	

2007-08 (FRESHMAN)																
OPPONENT (DATE) ST	ART	MIN	FG-FA	PCT.	3G-3A	PCT.	FT-FTA	PCT.	OR-DR-T	AVG	PF	Α	TO	BLK	STL	PTS
at Montana (11-9)		8	0-1	.000	0-0	.000	0-0	.000	0-0-0	0.0	1	0	0	0	0	0
vs. Oregon State (11-15)		19	2-3	.667	0-1	.000	0-0	.000	1-0-1	0.5	4	1	1	0	0	4
vs. Tennessee State (11-17)		24	0-1	.000	0-0	.000	0-0	.000	1-5-6	2.3	2	0	1	1	0	0
vs. Portland State (11-18)		24	2-5	.400	0-0	.000	0-0	.000	1-2-3	2.5	1	3	1	0	2	4
at Stanford (11-24)		15	0-2	.000	0-1	.000	0-0	.000	1-1-2	2.4	1	0	0	0	0	0
Arkansas-Pine Bluff (11-28)	*	24	1-4	.250	0-0	.000	0-0	.000	0-5-5	2.8	2	5	0	0	1	2
at Northern Colorado (12-1)	*	24	1-2	.500	0-0	.000	0-0	.000	0-2-2	2.7	3	2	0	0	1	2
Denver (12-5)	*	24	1-1	1.000	0-0	.000	0-1	.000	2-3-5	3.0	1	1	2	0	1	2
at Minnesota (12-8)	*	17	3-4	.750	0-0	.000	0-0	.000	0-0-0	2.7	0	1	2	0	0	6
at North Dakota State (12-15)	*	7	1-2	.500	0-0	.000	0-0	.000	0-1-1	2.5	0	0	1	0	0	2
at Nevada (12-19)		14	1-1	1.000	0-0	.000	0-0	.000	0-2-2	2.5	2	1	0	0	0	2
Colorado (12-22)		15	0-1	.000	0-0	.000	1-2	.500	0-0-0	2.3	0	0	1	0	1	1
Western State (Colo.) (12-29))	14	1-4	.250	0-0	.000	0-0	.000	0-1-1	2.2	2	2	1	0	0	2
UNLV (1-5)	*	26	1-1	1.000	0-0	.000	2-2	1.000	0-3-3	2.2	0	1	0	1	0	4
Oklahoma Panhandle (1-8)	*	37	3-4	.750	0-0	.000	0-2	.000	4-6-10	2.7	1	4	3	0	2	6
at BYU (1-12)	*	18	0-1	.000	0-0	.000	0-0	.000	0-2-2	2.7	4	1	2	0	0	0
TCU (1-19)	*	26	2-3	.667	0-0	.000	2-2	1.000	1-4-5	2.8	0	1	1	0	1	6
at Air Force (1-22)	*	21	1-2	.500	0-0	.000	0-0	.000	0-0-0	2.7	2	1	1	1	0	2
at Wyoming (1-26)	*	30	2-3	.667	0-0	.000	0-2	.000	6-2-8	2.9	3	2	2	0	0	4
San Diego State (1-29)	*	17	1-2	.500	0-0	.000	0-0	.000	1-4-5	3.1	1	1	0	0	0	2
Utah (2-2)	*	21	0-1	.000	0-0	.000	0-0	.000	0-3-3	3.0	1	0	1	0	0	0
at New Mexico (2-5)	*	19	0-0	.000	0-0	.000	0-0	.000	0-1-1	3.0	3	0	1	0	0	0
at UNLV (2-9)	*	17	0-2	.000	0-1	.000	0-0	.000	1-1-2	2.9	1	0	3	1	0	0
BYU (2-13)	*	22	0-0	.000	0-0	.000	0-0	.000	0-0-0	2.8	0	2	2	0	1	0
at TCU (2-20)		19	2-3	.667	1-1	1.000	1-2	.500	0-1-1	2.7	3	0	3	0	2	6
Air Force (2-23)		23	2-3	.667	0-0	.000	1-3	.333	1-2-3	2.7	2	1	0	0	1	5
Wyoming (2-27)		25	3-6	.500	1-2	.500	1-2	.500	1-3-4	2.8	3	1	1	0	1	8
at San Diego State (3-1)		18	2-4	.500	0-1	.000	0-0	.000	1-1-2	2.8	3	0	0	0	1	4
at Utah (3-4)	*	25	2-3	.667	2-2	1.000	0-0	.000	1-4-5	2.8	2	3	0	0	0	6
New Mexico (3-8)		16	0-2	.000	0-1	.000	0-0	.000	0-1-1	2.8	2	0	1	0	1	0
vs. Wyoming (3-12)	*	28	4-7	.571	0-1	.000	2-2	1.000	1-3-4	2.8	2	1	5	0	2	10
vs. BYU (3-13)	*	21	4-6	.667	1-1	1.000	0-0	.000	0-1-1	2.8	4	0	1	0	1	9
	19	658	42-84	.500	5-12	.417	10-20	.500	24-64-88	2.8	56	35	37	4	19	99



CAREER HIGHS Minutes 36 vs. Minnesota (11/22/08)

Points 24 vs. UC Davis (11/13/09)

Rebounds 15 at TCU (02/27/10)

Assists

3 on two occasions

Blocks 3 on two occasions

Steals
3 on three occasions

Field Goals

10 vs. UC Davis (11/13/09)

Field-Goal Attempts 16 at Wyoming (01/06/10)

Three-Pointers 1 at TCU (02/27/10)

Free Throws 8 on two occasions ANDY OGIDE RS SENIOR • FORWARD • 6-9 / 245
MARIETTA, GA. (UNIVERSITY OF MISSISSIPPI)

2009-10 (JUNIOR): Named second-team all-Mountain West Conference and was a second-team NABC all-district honoreee...Shared conference Player of the Week honors during the week of Jan. 10...Led team with 150 made field goals...
Converted 54.5 percent of his shots into buckets, second in the Mountain West Conference...Recorded 208 rebounds
(6.5 per game), which led all players and ranked fifth in the MWC...Averaged 11.7 points per game and a team-best 12.3

2009-10 JUNIOH; Named second-team all-involuntain west Conference and was a second-team NABC all-district nonorese... Shared conference Player of the Week honors during the week of Jan. 10... Led team with 150 made field goals... Converted 54.5 percent of his shots into buckets, second in the Mountain West Conference... Recorded 208 rebounds (6.5 per game), which led all players and ranked fifth in the MWC... Averaged 11.7 points per game and a team-best 12.3 points during conference action, where he shot 55.7 percent from the field and averaged 7.2 rebounds a game... One of three MWC players (UNM's Darrington Hobson and SDSU's Kawhi Leonard) to average more than 12 points and seven rebounds per contest in MWC play... Scored in double figures 21 times, including 13 in the final game of the season against Morehead State on March 17 in the opening round of the College Basketball Invitational tournament... Scored at least four points and pulled down at least one rebound in all 32 games... Led team in scoring 12 times, and rebounds 17 times... Recorded four double-doubles, including at TCU on Feb. 27, shooting 8-of-9 from the floor, with his first three-pointer, en route to 19 points and 15 rebounds... The 15 boards were tied for the second most among all MWC players in 2009-10... On Nov. 14 against UC Davis, the first game of the season, led all scorers with a career-high 24 points... Blocked a team-high-tving 12 shots.

2008-09 (SOPHOMORE): Played and started in 30 games... Averaged 10.2 points per game, ranking second on the team...Shot .500 from the floor, converting 121 of his 242 shots into baskets...Scored in 29 of his 30 games...Scored in double figures 16 times, including his first six in a Rams uniform...Led the team with 173 rebounds, averaging 5.8 per game...Pulled down at least one rebound in 28 games... In his first game with the Rams, collected a career-high 14 rebounds against Montana on Nov. 14...Recorded a double-double a team-most four times, including 12 rebounds and 22 points against New Orleans on Nov. 26...Blocked 19 shots, first on the team, including a career-high three at Wyoming on Jan. 24...Blocked at least one shot in five consecutive games from Feb. 11-25.

2007-08 (REDSHIRT): Redshirted per NCAA rules, after transferring from Division I Mississippi.

2006-07 (FRESHMAN): Played in five games, making one start at Ole Miss... Averaged 2.4 points and 1.2 rebounds in 4.8 minutes per game...Shot 50 percent from the field...Scored seven points on a perfect 3-for-3 performance from the field

against Louisiana-Monroe...
Tallied three points and five rebounds in 11 minutes of action vs. Alabama A&M...Also saw action against LSU in the SEC tournament.

HIGH SCHOOL: Was named all-region Player of the Year his senior season at Paulding County High School in Dallas, Ga., as well as garnering all-state honorable-mention accolades in both his junior and senior seasons...Led the Patriots to the first round of the state playoffs his junior and senior campaigns...Averaged nearly 28 points and 12 rebounds per game to lead Paulding County in both categories his senior year...Finished his high school career with an 18-point, nine-rebound average...Had a career high in points (49) to go along with 16 rebounds against Rome High School...Also participated in the Georgia all-state game...Finished high school with a 3.6 GPA...Also recruited by Virginia, Georgia, Auburn, SMU, Vanderbilt, Tulane, Butter and Miami out of high school.

PERSONAL: Born Oct. 1, 1987, in Tallahassee, Fla. ...Son of Patience Ogide...Also has three sisters: Erny (22), Lisa (19) and Joy (17)... His oldest sister Emy played basketball at the University of Cincinnati...Nickname: AO...Lists his favorite TV show as SportsCenter and favorite food as pizza.

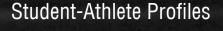
OGIDE'S CAREER TOTALS AT CSU

			TOTAL			3-PTS					ı	REBOL	JNDS								
Year GP-GS	Min Av	g FG	FGA	Pct	3FG	FGA	Pct	FT	FTA	Pct	Off	Def	Tot	Avg	PF-FO	Α	TO	Blk	Stl	Pts	Avg
2008-09 30-30	753 25	1 121	242	.500	0	2	.000	63	92	.685	48	125	173	5.8	85-4	17	72	19	18	305	10.2
2009-10 32-30	802 25	.1 150	275	.545	1	5	.200	74	102	.725	61	147	208	6.5	84-4	31	67	12	26	375	11.7
TOTAL62-60	1555 25	.1 271	517	.524	1	7	.143	137	194	.706	109	272	381	6.1	169-8	48	139	31	44	680	11.0

2009-10 (JUNIOR)																	
OPPONENT (DATE)	START	MIN	FG-FA	PCT.	3G-3A	PCT.	FT-FTA	PCT.	OR-DR-T	AVG	PF	Α	TO	BLK	STL	PTS	
vs UC Davis (11-13)	*	32	10-13	.769	0-0	.000	4-5	.800	2-5-7	7.0	0	0	1	0	1	24	
vs Winston-Salem St (11-	14) *	22	3-7	.429	0-0	.000	2-2	1.000	1-5-6	6.5	5	0	1	0	0	8	
at Oregon (11-15)	*	29	8-14	.571	0-0	.000	1-2	.500	3-3-6	6.3	5	0	2	0	0	17	
at Indiana State (11-20)	*	32	5-12	.417	0-2	.000	2-4	.500	2-5-7	6.5	2	2	6	0	1	12	
MAYVILLE STATE (11-24)	*	21	6-12	.500	0-0	.000	1-2	.500	2-6-8	6.8	0	2	1	1	1	13	
SAN FRANCISCO (11-29)	*	23	3-5	.600	0-0	.000	2-2	1.000	0-4-4	6.3	5	0	3	0	0	8	
at Northern Colorado (12-0	01) *	20	3-5	.600	0-0	.000	2-2	1.000	2-1-3	5.9	2	0	4	1	0	8	
DENVER (12-05)		23	2-7	.286	0-0	.000	8-10	.800	2-4-6	5.9	1	1	1	0	0	12	
COLORADO (12-10)	*	34	5-9	.556	0-0	.000	3-4	.750	1-7-8	6.1	4	2	2	3	1	13	
MONTANA (12-12)	*	33	4-9	.444	0-0	.000	1-2	.500	2-4-6	6.1	3	3	2	0	1	9	
NORTHERN ARIZONA (12-	·20)*	17	1-6	.167	0-0	.000	2-2	1.000	0-1-1	5.6	1	0	4	0	1	4	
at UCLA (12-22)	*	24	7-11	.636	0-0	.000	0-0	.000	3-3-6	5.7	3	2	1	2	1	14	
at Fresno State (12-28)	*	19	3-6	.500	0-0	.000	2-4	.500	4-2-6	5.7	1	0	3	0	2	8	
YALE (12-31)	*	24	4-6	.667	0-0	.000	2-6	.333	0-8-8	5.9	2	0	0	1	0	10	
at Wyoming (01-06)	*	27	9-16	.563	0-0	.000	4-4	1.000	5-1-6	5.9	3	2	2	0	3	22	
AIR FORCE (01-09)	*	22	4-4	1.000	0-0	.000	5-7	.714	0-5-5	5.8	1	3	2	0	0	13	
at BYU (01-16)	*	19	3-5	.600	0-0	.000	1-1	1.000	1-5-6	5.8	1	1	5	0	0	7	
UNLV (01-20)	*	28	2-5	.400	0-0	.000	0-0	.000	0-2-2	5.6	2	1	0	0	1	4	
at New Mexico (01-23)		14	2-5	.400	0-0	.000	0-0	.000	1-3-4	5.5	5	1	3	0	1	4	
TCU (01-27)	*	29	7-12	.583	0-0	.000	0-0	.000	3-7-10	5.8	4	0	1	0	0	14	
SAN DIEGO STATE (01-30)) *	22	6-9	.667	0-0	.000	1-2	.500	0-3-3	5.6	4	0	1	1	1	13	
at Utah (02-03)	*	26	5-15	.333	0-0	.000	4-4	1.000	1-8-9	5.8	2	0	1	0	2	14	
WYOMING (02-06)	*	26	6-10	.600	0-0	.000	1-1	1.000	1-10-11	6.0	4	0	5	1	0	13	
at Air Force (02-09)	*	32	6-6	1.000	0-0	.000	0-1	.000	2-2-4	5.9	2	0	2	1	1	12	
BYU (02-17)	*	26	5-10	.500	0-0	.000	3-5	.600	1-5-6	5.9	1	2	1	1	2	13	
at UNLV (02-20)	*	23	2-7	.286	0-0	.000	4-4	1.000	5-7-12	6.2	2	1	1	0	0	8	
NEW MEXICO (02-23)	*	26	3-8	.375	0-0	.000	6-6	1.000	3-3-6	6.1	4	1	2	0	2	12	
at TCU (02-27)	*	34	8-9	.889	1-1	1.000	2-2	1.000	5-10-15	6.5	4	2	4	0	1	19	
at San Diego State (03-03)	*	29	8-12	.667	0-2	.000	2-4	.500	4-5-9	6.6	1	1	2	0	0	18	
UTAH (03-06)	*	28	2-7	.286	0-0	.000	6-8	.750	2-5-7	6.6	4	0	0	0	0	10	
vs. San Diego State (03-11		9	3-4	.750	0-0	.000	0-0	.000	1-3-4	6.5	3	1	2	0	0	6	
at Morehead State (03-17)		29	5-9	.556	0-0	.000	3-6	.500	2-5-7	6.5	3	3	2	0	3	13	
Totals	30	802	150-275	.545	1-5	.200	74-102	.725	61-147-208	6.5	84	31	67	12	26	375	
2008-00 (SUDHUMUBE)																	_

2008-09 (SOPHOMORE) OPPONENT (DATE)	START	MIN	FG-FA	PCT.	3G-3A	DCT	FT-FTA	PCT.	OR-DR-T	AVG	PF	Α	то	BLK	STL	PTS
Montana (11-14)	*	29	6-8	.750	0-0	.000	8-10	.800	5-9-14	14.0	1	2	1	2	0	20
Northern Colorado (11-18)	*	31	6-9	.667	0-0	.000	1-2	.500	3-6-9	11.5	5	0	2	0	1	13
Minnesota (11-22)	*	36	6-8	.750	0-0	.000	4-10	.400	5-4-9	10.7	1	0	4	1	1	16
Saint Martin's (11-24)	*	28	5-11	.455	0-1	.000	2-3	.667	2-5-7	9.8	5	0	4	2	1	12
New Orleans (11-26)	*	32	8-12	.667	0-0	.000	6-6	1.000	1-11-12	10.2	2	0	2	1	Ó	22
at San Francisco (11-29)	*	34	6-10	.600	0-0	.000	2-2	1.000	1-8-9	10.0	2	0	1	Ó	3	14
Nevada (12-2)	*	30	2-7	.286	0-0	.000	3-4	.750	2-4-6	9.4	1	1	4	0	0	7
at Boise State (12-6)	*	21	3-8	.375	0-0	.000	0-0	.000	1-3-4	8.8	3	1	4	0	0	6
at Colorado (12-10)	DNP		0 0	.010	0 0	.000	0 0	.000		0.0	o	•	•	Ü	o	·
Stanford (12-14)	*	29	5-9	.556	0-0	.000	3-6	.500	3-7-10	8.9	3	0	1	1	1	13
at Denver (12-20)	*	16	1-4	.250	0-0	.000	0-0	.000	2-3-5	8.5	1	1	4	1	1	2
at Hawai`i (12-27)	*	19	1-1	1.000	0-0	.000	0-2	.000	0-2-2	7.9	4	1	0	0	1	2
vs. Vermont (12-29)	*	9	0-2	.000	0-0	.000	0-0	.000	0-0-0	7.3	4	0	4	0	0	0
vs. Buffalo (12-30)	*	18	3-6	.500	0-0	.000	0-0	.000	2-4-6	7.2	2	1	4	1	1	6
at TCU (1-3)	*	18	3-7	.429	0-0	.000	0-0	.000	1-4-5	7.0	1	0	2	0	0	6
BYU (1-10)	*	23	6-13	.462	0-0	.000	0-0	.000	3-5-8	7.1	3	0	4	0	1	12
UNLV (1-14)	*	33	7-11	.636	0-0	.000	4-4	1.000	3-3-6	7.0	1	1	1	0	0	18
at Utah (1-17)	*	26	8-15	.533	0-0	.000	3-3	1.000	5-5-10	7.2	4	2	3	1	1	19
Air Force (1-20)	*	26	0-3	.000	0-0	.000	4-6	.667	1-4-5	7.1	3	1	3	0	1	4
at Wyoming (1-24)	*	31	5-7	.714	0-0	.000	3-4	.750	1-4-5	6.9	4	0	1	3	0	13
at New Mexico (1-28)	*	19	2-6	.333	0-0	.000	2-4	.500	0-4-4	6.8	3	0	2	0	0	6
San Diego State (1-31)	*	23	2-6	.333	0-0	.000	2-2	1.000	0-5-5	6.7	1	1	6	1	1	6
TCU (2-7)	*	21	1-3	.333	0-0	.000	2-4	.500	0-1-1	6.5	4	1	1	0	0	4
at BYU (2-11)	*	28	2-11	.182	0-0	.000	2-3	.667	3-2-5	6.4	2	1	2	1	0	6
at UNLV (2-14)	*	32	5-10	.500	0-1	.000	2-3	.667	0-6-6	6.4	2	0	2	1	0	12
Utah (2-18)	*	32	7-13	.538	0-0	.000	1-3	.333	0-2-2	6.2	5	0	1	1	2	15
at Air Force (2-21)	*	21	4-7	.571	0-0	.000	2-2	1.000	1-4-5	6.2	4	1	4	1	0	10
Wyoming (2-25)	*	27	7-15	.467	0-0	.000	5-6	.833	0-6-6	6.1	4	1	0	1	1	19
Nex Mexico (2-28)	*	10	2-5	.400	0-0	.000	0-0	.000	0-0-0	5.9	5	0	2	0	0	4
at San Diego State (3-4)	*	23	4-10	.400	0-0	.000	0-0	.000	2-2-4	5.9	2	0	0	0	1	8
vs. Air Force (3-11)	*	28	4-5	.800	0-0	.000	2-3	.667	1-2-3	5.8	3	1	3	0	0	10
Totals	30	753	121-242	.500	0-2	.000	63-92	.685	48-125-173	5.8	85	17	72	19	18	305







CAREER HIGHS

Minutes 29 vs. TCU (01/27/10)

Points 15 vs. TCU (01/27/10)

Rebounds

10 vs. Northern Arizona (12/20/09)

Assists 3 at New Mexico (01/23/10)

Blocks

2 vs. Mayville State (11/24/09)

Steals

3 vs. Mayville State (11/24/09)

Field Goals

4 on five occasions

Field-Goal Attempts 9 on five occasions

Three-Pointers

1 on five occasions

Free Throws

9 at New Mexico (01/23/10)

SOPHOMORE • FORWARD • 6-6 / 200

OMAHA, NEB. (RALSTON HIGH SCHOOL) 2009-10 (FRESHMAN): Appeared in the team's final 28 games after originally being tabbed to redshirt by the CSU coaching staff... Averaged 18.1 minutes per contest... Scored 7.1 points per game, fifth best on the team...Was one of four players to record 100 or more rebounds (107)...Blocked nine shots on the season...In his first

collegiate game, against Mayville State on Nov. 24, scored 10 points on 3-of-6 shooting, pulled down six rebounds and recorded two blocked shots, two assists and three steals... Set several personal bests against TCU on Jan. 27, including points (15) and minutes played (29), and tied a career high in made field goals (4) and field goals attempted (9)... That game capped a four-game stretch in which he scored in double figures three times, averaging 11.8 points during the stretch... Reached

double figures in rebounds (10) on Dec. 20 vs. Northern Arizona.

HIGH SCHOOL: Led Ralston High School to its first Class B state title in 45 years... Scored 23 points and pulled down 10 rebounds in the championship game... Averaged 18.7 points and nine rebounds his senior year for Ralston... Was a three-time all-league player... Finalist for McDonald's All-American award... Appointed honorary captain for the All-Nebraska first team in 2009... Named Nebraska's Mr. Basketball, an award given to the best high school basketball player in the state.

PERSONAL: Born and raised in Omaha, Neb., by Gregory and Rosemary Smith...His father played basketball at Bellevue College...His younger brother, Dwight, is a freshman for the Rams...Majoring in communications at Colorado State...Ran track and cross country in high school.


SMITH'S CAREER TOTALS AT CSU

	TOTAL	3-PTS	REBOUNDS	
Year GP-GS Min	Avg FG FGA Pct	3FG FGA Pct FT FT.	A Pct Off Def Tot Avg PF-FO	A TO Blk Stl Pts Avg
2009-10 28-0 508	18.1 62 168 .369	10 43 .233 64 86	6 .744 20 87 107 3.8 62-0	34 58 9 14 198 7.1
TOTAL28-0 508	18.1 62 168 .369	10 43 .233 64 86	i .744 20 87 107 3.8 62-0	34 58 9 14 198 7.1

2009-10 (FRESHMAN)															
OPPONENT (DATE) START		FG-FA	PCT.	3G-3A	PCT.	FT-FTA	PCT.	OR-DR-T	AVG	PF	A	TO	BLK	STL	PTS
vs UC Davis (11-13) DNP															
vs Winston-Salem St (11-14) DNP															
at Oregon (11-15) DNP															
at Indiana State (11-20) DNP															
MAYVILLE STATE (11-24)	16	3-6	.500	0-2	.000	4-5	.800	2-4-6	6.0	2	2	2	2	3	10
SAN FRANCISCO (11-29)	28	2-7	.286	1-2	.500	7-9	.778	2-3-5	5.5	4	2	0	1	1	12
at Northern Colorado (12-01)	5	1-2	.500	1-1	1.000	0-0	.000	0-0-0	3.7	3	0	1	0	0	3
DENVER (12-05)	12	2-5	.400	0-0	.000	1-2	.500	0-1-1	3.0	2	2	2	0	0	5
COLORADO (12-10)	21	3-7	.429	0-0	.000	0-0	.000	0-3-3	3.0	2	1	4	0	2	6
MONTANA (12-12)	14	1-5	.200	0-3	.000	0-0	.000	0-3-3	3.0	1	1	3	0	0	2
NORTHERN ARIZONA (12-20)	21	3-5	.600	0-1	.000	4-4	1.000	4-6-10	4.0	3	1	4	0	2	10
at UCLA (12-22)	20	1-7	.143	1-4	.250	5-8	.625	0-2-2	3.8	0	2	1	0	0	8
at Fresno State (12-28)	12	0-2	.000	0-0	.000	2-4	.500	1-2-3	3.7	2	1	2	0	1	2
YALE (12-31)	15	3-7	.429	0-1	.000	0-1	.000	1-3-4	3.7	2	0	1	0	1	6
at Wyoming (01-06)	11	1-3	.333	0-1	.000	0-1	.000	1-2-3	3.6	1	1	2	0	0	2
AIR FORCE (01-09)	17	4-6	.667	1-1	1.000	0-0	.000	2-3-5	3.8	3	1	0	0	0	9
at BYU (01-16)	21	4-9	.444	0-2	.000	5-6	.833	0-1-1	3.5	1	0	2	0	0	13
UNLV (01-20)	15	2-4	.500	1-1	1.000	1-1	1.000	0-4-4	3.6	4	0	4	0	0	6
at New Mexico (01-23)	23	2-9	.222	0-1	.000	9-11	.818	0-7-7	3.8	3	3	0	0	1	13
TCU (01-27-10)	29	4-9	.444	0-1	.000	7-9	.778	0-6-6	3.9	2	1	0	1	0	15
SAN DIEGO STATE (01-30)	23	1-6	.167	0-4	.000	4-4	1.000	1-4-5	4.0	3	1	2	0	0	6
at Utah (02-03)	20	3-9	.333	1-1	1.000	0-0	.000	2-3-5	4.1	1	2	1	0	0	7
WYOMING (02-06)	17	2-5	.400	1-1	1.000	4-4	1.000	1-5-6	4.2	3	3	4	1	0	9
at Air Force (02-09)	28	4-8	.500	1-3	.333	1-2	.500	0-9-9	4.4	2	1	5	1	1	10
BYU (02-17)	25	4-9	.444	0-1	.000	3-3	1.000	0-3-3	4.3	3	2	3	1	1	11
at UNLV (02-20)	19	1-7	.143	0-1	.000	1-2	.500	0-2-2	4.2	4	1	2	0	0	3
NEW MEXICO (02-23)	23	2-6	.333	1-3	.333	2-4	.500	1-4-5	4.3	2	0	1	1	0	7
at TCU (02-27)	9	1-2	.500	0-1	.000	0-0	.000	0-2-2	4.2	3	2	1	0	0	2
at San Diego State (03-03)	17	1-7	.143	0-4	.000	2-2	1.000	0-4-4	4.2	3	1	2	0	0	4
UTAH (03-06)	26	4-10	.400	0-1	.000	2-4	.500	2-0-2	4.1	1	1	1	0	0	10
vs. San Diego State (03-11)	16	3-6	.500	1-2	.500	0-0	.000	0-1-1	4.0	0	2	4	1	1	7
at Morehead State (03-17)	5	0-1	.000	0-0	.000	0-0	.000	0-0-0	3.8	2	0	3	0	0	0
Totals 0	508	62-168	.369	10-43	.233	64-86	.744	20-87-107	3.8	62	34	58	9	14	198







High School: Lettered three years in basketball at Sand Creek High School in Colorado Springs, Colo. ...Named to all-league team in 2008, in addition to the team's MVP...Set school record for most points and blocks in a game...Played for Colorado Force club team.

Personal: Born Feb. 4, 1990, in Colorado Springs, Colo. ...Parents are Willard and Sharon Bell...Has one sibling: Langston, 14... Majoring in business management at CSU...Earned his associate's degree from Northeastern Junior College before coming to Colorado State.


CHAD CALCATERRA

FRESHMAN • CENTER • 6-10 / 250 CLOQUET, MINN. (CLOQUET HIGH SCHOOL)

High School: Competed in basketball, track, cross country and football for Cloquet Senior High School in Cloquet, Minn. ... Earned four varsity letters in basketball, three in track and one in cross country...Selected as a two-time all-Lake Superior Conference honoree (2008-

09 and 2009-10)...Earned all-state honorable mention as a junior and was an all-state selection as a senior...Nominated for Minnesota Mr. Basketballl and was a member of the Minnesota all-star team...Nominated for McDonald's All-America accolades... Earned team MVP honors for head coach Steve Battaglia's Lumberjacks as the team captain during his senior season...Holds school single-season scoring record, which he set as a junior in 2008-09 season...An honor roll student, was also selected as an academic all-state honoree...Played for the Minnesota Magic and Howard Pulley Panthers club teams.


Personal: Born Jan. 25, 1992, in Duluth, Minn. ...Son of John and Barbara Calcaterra...His father played football and basketball at Mesabi Community College and the University of Minnesota-Duluth...Major is undeclared.



2008-09 (FRESHMAN): Averaged 2.9 points as a freshman for lowa State...Shot 34.5 percent (20-of-58) from three-point range...Scored a career-high 15 points on 5-of-10 shooting from beyond the arc against Loyola Marymount.

High School: Was a two-time Nebraska Gatorade Player of the Year (2007, 2008)... Two-time first-team Super State pick by the Omaha-World Herald (2007, 2008)... Scored 2,193 points for Archbishop Bergan High School, good for eighth all-time in Nebraska prep history... Averaged 31.1 points, 3.7 rebounds, 3.5 steals and 3.1 assists during his senior season... Led the Knights to an undefeated state championship in 2008... Scored a career-high 59 points in a game against North Bend.


Personal: Born Sept. 23, 1989...Son of Randy and Shelly Eikmeier...Father played collegiate basketball at Midland Lutheran... Born in Omaha, Neb. ...Grew up in Fremont, Neb. ...Former teammate of current Rams player Jesse Carr while growing up in Nebraska...Major at Colorado State is undeclared...Involved with SAAC on campus.



High School: Led Ralston High School to 2009 Nebraska state championship...Lettered in basketball all four years...Also lettered in track (three times) and football (once)...Earned all-city and all-state honors three times...Named captain of conference during senior season...

Named Male Athlete of the Year at Ralston... Scored a team-best 14.8 points a contest as a senior, also averaging 6.8 rebounds... As a junior, averaged 13 points, six rebounds and two steals...Competed on Nebraska Bison club team...Played with and against current teammates Jesse Carr, Wes Eikmeier and Greg Smith.


Personal: Born April 7, 1992, in Omaha, Neb. ...Parents are Gregory and Rosemary Smith...His father played basketball at Bellevue College...His older brother, Greg, is a sophomore for the Rams...Is undecided on a major at Colorado State.



High School: Played and scored in all 24 games for Lutheran High School in 2009...Averaged 11.7 points per game while shooting .616 from the field...Scored season-high 21 points on two occasions (Jan. 16 against Kent Denver and Feb. 24 against Peak to Peak)...Averaged 11.4 rebounds per contest, pulling down 273 boards as a senior...Collected a double-double in 14 games... Blocked 108 shots, an average of 4.5 per game...On Dec. 19, 2008 against Lutheran-Parker, blocked eight shots...Recorded at least one block in 23 of his 24 games...2008-team first all-league player...Second-team all-league player.

2009-10 (REDSHIRT): Redshirted as a true freshman.

Personal: Born in Colorado Springs, Colo. ...Raised in Denver, Colo., by mother Renee Williams...Majoring in history at Colorado State...Was a two-year letterwinner in football in high school.



High School: Four-year letterman in basketball...Also competed in track and football at Stafford High School...Earned all-state and all-region honors...Was nominated as a McDonald's All-American candidate...Selected as team's MVP his senior year...Holds the all-time

scoring record at Stafford High School...As a senior, scored 21 points per game, while also collecting 4.3 rebounds and 2.9 assists...Averaged 18 points, four rebounds and three steals a game during his junior season...Played for the Houston Hurricanes AAU team.

Personal: Born July 27, 1992, in Houston, Texas...Son of Joseph and R'Wanda Wiltz...Has two older brothers, Jarrod and Joseph, and an older sister, Nikkie...Intends to major in sociology.



Junior College: Spent 2007-08 season at Otero Junior College in La Junta, Colo.

High School: Attended Cheyenne Mountain and Harrison high schools in Colorado Springs, Colo. ...Was a two-year letterwinner at Harrison... Named as a team captain during senior season... Led Panthers to state 4A semifinals as a senior.

Personal: Son of CSU men's basketball hall of famer Eddie Hughes, who starred from 1979-82... Mother, Bregitta Hughes, is also a CSU alumnus... Has two brothers, Trumaine, 23, and Turray, 14... Born and raised in Colorado Springs, Colo. ... Majoring in economics... Works as an intramurals sports manager at the rec center on campus.

Junior College: Spent two seasons at Laramie County Community College in Cheyenne, Wyo... Averaged more than eight points per contest... Shot 90 percent (78-of-87) from the free-throw line during season... Collected 2.8 rebounds per game as a sophomore... Earned

his associates of arts degree in May 2010... Named to academic All-America list.

High School: Three-year letterwinner at Rocky Mountain High School... Earned first-team all-conference honors as a senior... Two-year captain... Led Lobos to three consecutive Front Range League titles (2006-08).

Personal: Native of Fort Collins... Father, Barry Sabas, was a standout guard at CSU from 1975-76... Son of Barry and Mary Sabas... Has one brother, Keoni, and two sisters, Kiana Barber and Mililani... Barber played basketball at Otero Junior College and Black Hills State... Majoring in restaurant and resort management at CSU with minor in business administration... Holds a 3.47 GPA.

2010-11 Roster

Numerical Roster

Numerical moster												
No.	Name	Pos.	Ht.	Wt.	Yr.	Exp.	Hometown (Last School)					
1	Travis Franklin	F	6-7	215	SR	2L	Baton Rouge, La. (Colby CC)					
2	Wes Eikmeier	G	6-3	170	RS-S0	TR	Fremont, Neb. (Iowa State)					
3	Trevor Williams	С	7-0	270	RS-FR	RS	Denver, Colo. (Lutheran HS)					
4	Pierce Hornung	F	6-5	200	S0	1L	Arvada, Colo. (Ralston Valley HS)					
5	Maurice Wiltz	G	6-2	175	FR	HS	Stafford, Texas (Stafford HS)					
11	Jesse Carr	G	6-2	180	RS-S0	1L	Ainsworth, Neb. (Ainsworth HS)					
10	Kaipo Sabas	G	5-11	180	JR	JC	Fort Collins, Colo. (Laramie County CC)					
12	Adam Nigon	G	6-3	175	SR	3L	Broomfield, Colo. (Broomfield HS)					
13	Andre McFarland	F	6-6	225	SR	3L	Las Vegas, Nev. (Brewster Academy)					
14	Terel Hughes	G	5-10	180	JR	JC	Colorado Springs, Colo. (Otero JC)					
22	Dorian Green	G	6-2	170	S0	1L	Lawrence, Kan. (Lawrence HS)					
23	Will Bell	F	6-6	230	JR	JC	Colorado Springs, Colo. (Northeastern JC)					
25	Chad Calcaterra	С	6-10	250	FR	HS	Cloquet, Minn. (Cloquet HS)					
32	Andy Ogide	F	6-9	245	RS-SR	2L	Marietta, Ga. (Ole Miss)					
33	Dwight Smith	G	6-4	190	FR	HS	Omaha, Neb. (Ralston HS)					
44	Greg Smith	F	6-6	200	S0	1L	Omaha, Neb. (Ralston HS)					

Alphabetical Roster

No.	Name	Pos.	Ht.	Wt.	Yr.	Exp.	Hometown (Last School)
23	Will Bell	F	6-6	230	JR	JC	Colorado Springs, Colo. (Northeastern JC)
25	Chad Calcaterra	С	6-10	250	FR	HS	Cloquet, Minn. (Cloquet HS)
11	Jesse Carr	G	6-2	180	RS-S0	1L	Ainsworth, Neb. (Ainsworth HS)
2	Wes Eikmeier	G	6-3	170	RS-S0	TR	Fremont, Neb. (Iowa State)
1	Travis Franklin	F	6-7	215	SR	2L	Baton Rouge, La. (Colby CC)
22	Dorian Green	G	6-2	170	S0	1L	Lawrence, Kan. (Lawrence HS)
4	Pierce Hornung	F	6-5	200	S0	1L	Arvada, Colo. (Ralston Valley HS)
14	Terel Hughes	G	5-10	180	JR	JC	Colorado Springs, Colo. (Otero JC)
13	Andre McFarland	F	6-6	225	SR	3L	Las Vegas, Nev. (Brewster Academy)
12	Adam Nigon	G	6-3	175	SR	3L	Broomfield, Colo. (Broomfield HS)
32	Andy Ogide	F	6-9	245	RS-SR	2L	Marietta, Ga. (Ole Miss)
10	Kaipo Sabas	G	5-11	180	JR	JC	Fort Collins, Colo. (Laramie County CC)
33	Dwight Smith	G	6-4	190	FR	HS	Omaha, Neb. (Ralston HS)
44	Greg Smith	F	6-6	200	S0	1L	Omaha, Neb. (Ralston HS)
3	Trevor Williams	С	7-0	270	RS-FR	RS	Denver, Colo. (Lutheran HS)
5	Maurice Wiltz	G	6-2	175	FR	HS	Stafford, Texas (Stafford HS)

Head Coach: Tim Miles, Fourth Year (Univ. of Mary, '89)

Assistant Coaches: Niko Medved, Fourth Year; Craig Smith, Fourth Year; DeMarlo Slocum, Fourth Year

Director of Basketball Operations: Randy Baruth, Second Year

Video Coordinator: Jayden Olson, First Year



2010-11 Colorado State Rams

Back (L-R): Will Bell (23), Andre McFarland (13), Greg Smith (44), Chad Calcaterra (25), Trevor Williams (3), Andy Ogide (32), Travis Franklin (1) and Pierce Hornung (4)

Front (L-R): Kaipo Sabas (10), Wes Eikmeier (2), Adam Nigon (12), Jesse Carr (11), Dorian Green (22), Moe Wiltz (5), Dwight Smith (33) and Terel Hughes (14)

Roster Breakdown

By Class	
Senior (4):	Travis Franklin
	Andre McFarland
	Adam Nigon
	Andy Ogide
Junior (3):	Will Bell
	Terel Hughes
	Kaipo Sabas
Sophomore (5):	Jesse Carr
	Wes Eikmeier
	Dorian Green
	Pierce Hornung
	Greg Smith
Freshmen (4):	Chad Calcaterra
	Dwight Smith
	Maurice Wiltz
	Trevor Williams

y Position	
Guard (8):	Jesse Carr
	Wes Eikmeier
	Dorian Green
	Terel Hughes
	Adam Nigon
	Kaipo Sabas
	Dwight Smith
	Maurice Wiltz
Forward (6):	Will Bell
	Travis Franklin
	Diamas Hamanas
	Pierce Hornung
	Pierce HornungAndre McFarland
	Andre McFarland
	Andre McFarland Andy Ogide
	Andre McFarland Andy Ogide



Season Outlook



oming off its best season in the Tim Miles Era, there is a sense of optimism and excitement surrounding the Colorado State men's basketball program entering the 2010-11 season.

The Rams have increased their win total each season under Miles, most recently finishing with their best record in four seasons, most conference wins in 10 years and first postseason berth since 2003. The success in 2009-10, in addition to returning 84 percent of their offense from last season, gives the Rams plenty of reason to express optimism.

The four seniors on this year's squad scored more than half of last season's points, and feature the most experienced lineup ever under Miles.

Andy Ogide and Travis Franklin both averaged double-digit scoring totals last season, with both shooting better than 50 percent from the floor. Ogide also led the Rams with 6.5 rebounds a game last season and was named to the Mountain West Conference's second-team all-conference list. Joining the two forwards are Andre McFarland -- who enters the season ranked









ninth all-time with a career three-point percentage of 41.9, and is expected to reach the top 10 all-time in games played -- and Adam Nigon -- who led the Rams last season in steals and three-point field goals made. He currently ranks 12th all-time at CSU with 89 steals, and is on pace to crack the top 5 in games played.

Just as strong as the senior class, however, is the group of sophomores. Dorian Green started all 32 games as a freshman and led the team in minutes played (35.0 per game) and points (11.8). His scoring average ranked 13th in the Mountain West Conference last season and third all-time among CSU freshmen. Also having strong freshman seasons were Pierce Hornung -- who averaged 4.2 rebounds per game, including 17 against San Francisco on Nov. 29, the most by a Ram in more than two years -- and Greg Smith -- who averaged 7.1 points and 3.8 rebounds a contest.

After missing a year due to an injury and transfer rules, respectively, sophomores Jesse Carr and Wes Eikmeier will be in a Rams uniform this season. In 2008-09, Carr scored 8.8 points a game, led the team with 63 assists and



shot 34.4 percent from beyond the arc. He was granted a medical hardship waiver after appearing in just four games in 2009-10. Eikmeier averaged 2.9 points a game as a freshman for Iowa State.

Joining the Rams this season will be a freshman class made up of center Chad Calcaterra, guard Maurice Wiltz and guard Dwight Smith, younger brother of Greg Smith. Trevor Williams, who redshirted last season, will be a freshman, and Will Bell will be a junior transfer from Northeastern Junior College.

The Rams will open up with two exhibition games, and then begin their regular season at home on Nov. 13 vs. Arkansas Pine-Bluff. They will then play five of their first eight games at home, including a Dec. 4 meeting against future Mountain West Conference opponent Fresno State.

Colorado State continued its home-court success in 2009-10 by finishing the season 11-4 at Moby Arena, including going 7-0 in non-conference

Season Outlook

Other notable home dates include Dec. 1 against Drake in the second annual Mountain West-Missouri Valley matchup and Northern Colorado on Dec. 20. The Rams have won seven consecutive games against the Bears at Moby Arena, and have won five home games in a row against teams from the state of Colorado.

Fresh off wins over the Pioneers and Buffaloes last season, the Rams will travel to Denver on Nov. 18 and Colorado on Dec. 8.

The biggest national exposure in a long time will come on Dec. 11 when the Rams travel to Kansas City, Mo., to play national powerhouse Kansas for the first time ever. The Jayhawks have one of the most storied programs in college basketball history with three NCAA titles, eight championship games played and 21 consecutive NCAA tournament appearances.



Despite an injury-plagued campaign, Andre McFarland shot better than 40 percent (30-for-74) from three-point range in 2009-10.



Colorado State will compete in two mid-season tournaments: the Cancun Governor's Cup in Cancun, Mexico, days before Christmas, and the Hilltop Classic in San Francisco, Calif., over New Year's Day. The Rams have made it to the championship of mid-season tourneys in four consecutive years and are 9-2 since 2006.

The conference slate will begin Jan. 4 vs. Wyoming and will feature four teams that made the NCAA tournament last season. It will also include the team's final conference trips to Salt Lake City (Jan. 29) and Provo (Feb. 23). The conference tournament will be held in Las Vegas, Nev., from March 9-12.

Fans will get the opportunity to catch the Rams on national TV, with all conference games being televised on The Mtn. or its affiliates, and the Colorado game on Fox Sports Net and game against Kansas on ESPN2.

After improving each of the last three seasons, and having the most experienced roster in `the Miles Era, the 2010-11 season seems like the best opportunity for the Rams to have another breakout season.

Returning/Lost Breakdown Starters Returning (4)

No.	Name	Pos.	Ht.	Wt.	Yr.	Exp.	2009-10 Statistics
1	Travis Franklin	F	6-7	215	SR	2L	10.5 ppg, 5.0 rpg, 1.3 apg, 0.3 bpg
12	Adam Nigon	G	6-3	175	SR	3L	8.7 ppg, 2.9 rpg, 1.7 apg, 0.3 bpg
22	Dorian Green	G	6-2	170	SO	1L	11.8 ppg, 2.4 rpg, 2.5 apg, 0.3 bpg
32	Andy Ogide	F	6-9	245	SR	2L	11.7 ppg, 6.5 rpg, 1.0 apg, 0.4 bpg

Starters Lost (1)

NO.	Name	1 03	ш.	W.	2003-10 0101131103
10	Travis Busch	F	6-4	240	5.6 ppg, 2.2 rpg, 0.8 apg, 0.1 bpg

Other Letterwinners Returning (3)

No.	Name	Pos.	Ht.	Wt.	Yr.	Exp.	2009-10 Statistics
4	Pierce Hornung	F	6-5	200	SO	1L	2.6 ppg, 4.2 rpg, 1.3 apg, 0.4 bpg
13	Andre McFarland	F	6-6	225	SR	3L	5.3 ppg, 1.3 rpg, 0.3 apg, 0.1 bpg
44	Greg Smith	F	6-6	200	SO	1L	7.1 ppg, 3.8 rpg, 1.2 apg, 0.3 bpg

Other Letterwinners Lost (4)

No.	Name	Pos	Ht.	Wt.	2009-10 Statistics
0	Mame Bocar Ba	F	6-9	245	2.7 ppg, 2.4 rpg, 0.2 apg, 0.3 bpg
15	Mike Annese	G	6-1	155	2.3 ppg, 0.5 rpg, 0.3 apg, 0.1 bpg
40	Arin Dunn	G	6-1	185	1.2 ppg, 0.8 rpg, 0.4 apg, 0.0 bpg
20	Harvey Perry	G	6-5	205	1.8 ppg, 1.5 rpg, 0.4 apg, 0.3 bpg

Redshirts Returning (3)

No.	Name	Pos.	Ht.	Wt.	Yr.	Exp.	Notes
2	Wes Eikmeier	G	6-3	170	RS-S0	TR	Sat out 2009-10 season as transfer from Iowa State
3	Trevor Williams	С	7-0	270	RS-FR	RS	Redshirted as true freshman in 2009-10
11	Jesse Carr	G	6-2	180	RS-S0	1L	Medical hardship waiver, played four games in 2009-10

Newcomers (4)

No.	Name	Pos	Ht.	Wt.	Yr.	Exp.	Hometown (Last School)
5	Maurice Wiltz	G	6-2	175	FR	HS	Stafford, Texas (Stafford HS)
23	Will Bell	F	6-6	230	JR	JC	Colorado Springs, Colo. (Northeastern JC)
25	Chad Calcaterra	С	6-10	250	FR	HS	Cloquet, Minn. (Cloquet HS)
33	Dwight Smith	G	6-4	190	FR	HS	Omaha, Neb. (Ralston HS)

Others Lost (2)

No.	Name	Pos.	Ht.	Wt.	2009-10 Statistics
5	Johnny Del Bene	G	6-1	175	0.8 ppg, 0.2 rpg, 0.0 apg, 0.0 bpg
33	Michael Lebsack	F	6-4	190	Missed entire 2009-10 season with a knee injury



Arkansas-Pine Bluff Golden Lions

Nov. 13, 2010 7 p.m. MT Fort Collins, Colo. Moby Arena (8,745) Television: None

Quick Facts

QUICK I acio	
	Pine Bluff, Ark.
Founded	1873
Enrollment	
Nickname	Golden Lions
Colors	Black and Gold
Arena (Capacity)	H.O. Clemmons Arena (4,500)
Conference	Southwestern Athletic Conference
Chancellor	Dr. Lawrence Davis Jr.
Director of Athletics	Louis Perkins Jr.
Head Coach	
	Third Year (Mississippi Valley State, '88)
Record at Arkansas - Pine Bluff	31-34
Career Record	Same
Assistant Coaches	
James Wright	
D'Jamel Jackson	
Kenneth Broyles	
2009-10 Overall Record	18-16
2009-10 Conference Record (Finish)	14-4 (2nd)
Postseason	NCAA First Round
Final AP/USA Today Ranking	NR/NR
Series vs. Colorado State	CSU leads, 1-0
Media Relations Contact	Andrew Roberts
E-mail	robertsa@uapb.edu
Office Phone	870/575-7949
Fax	870/575-7880
Website	www.uapblionsroar.com

Golden Lions Roster

No.	Name	Pos.	Yr.	Ht.	Wt.
1	Vincent Martin	G	FR	6-2	175
3	Dominic Moore	F	SR	6-10	195
10	Antonio Ootesey	G	SR	6-1	180
12	Keith Ross	G	FR	6-3	175
15	Allen Smith	G	SR	5-10	170
22	Mitchell Anderson	F	JR	6-6	180
23	Savalance Townsend	G	JR	6-1	160
30	Gavin Montgomery	G	JR	6-6	200
35	Lebaron Weathers	F/C	JR	6-8	245
44	Tyree Glass	F	FR	6-7	220
50	Hugh Barnett	C/F	JR	6-9	265
52	Terrell Kennedy	F/C	JR	6-6	250



Denver **Pioneers**

Nov. 18, 2010 7 p.m. MT Denver, Colo.

Magness Arena (7,200) Television: FSN Rocky Mountain

Quick Facts

Quick Facts	
Location	Denver, Colo.
Founded	1864
Enrollment	11,328
Nickname	Pioneers
Colors	Crimson and Gold
Arena (Capacity)	Magness Arena (7,200)
Conference	Sun Belt Conference
Chancellor	Dr. Robert D Coombe
Director of Athletics	Peg Bradley-Doppes
Head Coach	
Joe Scott	Third Year (Princeton, '87)
Record at Denver	17-42 (Two Seasons)
Career Record	82-99 (Seven Seasons)
Assistant Coaches	
Ken Spencer	Third Year
Murray Garvin	First Year
Tim Wells	Third Year
2009-10 Overall Record	19-13
2009-10 Conference Record	10-8 (T-3rd/West)
Postseason	None
Final AP/USA Today Ranking	NR/NR
Letterwinners R/L	9/4
Series vs. Colorado State	CSU leads, 89-69
Media Relations Contact	Mike Kennedy
E-mail	michael.kennedy@du.edu
Office Phone	303/871-7555
Cell Phone	303/520-7001
Website	www.DenverPioneers.com

Roster

No.	Name	Pos.	Yr.	Ht.	Wt.
3	Trevor Noonan	С	RS-SO	6-9	225
5	Brian Stafford	G	JR	6-4	188
10	Rob Lewis	F	SR	6-7	225
11	Kyle Lewis	G	SR	5-11	160
12	Justin Coughlin	F	JR	6-9	195
13	Tyler Thalken	G	RS-S0	6-4	195
14	Blake Foeman	F	RS-FR	6-7	205
15	Travis Hallam	G	S0	6-5	220
21	Alex Pickert	G	JR	5-9	160
32	Chase Hallam	F	SO	6-5	210
33	Andrew Hooper	F	RS-JR	6-9	210
34	Chris Udofia	F	FR	6-6	194



Sam Houston State Bearkats

Nov. 27, 2010 7 p.m. MT Fort Collins, Colo. Moby Arena (8,745) Television: None

Quick Facts

Location	Huntsville, Texas.
Founded	1879
Enrollment	16,795
Nickname	Bearkats
Colors	Orange and White
Arena (Capacity)	Bernard G. Johnson (6,100)
Conference	Southland Conference
President	Dr. Dana Gibson
Director of Athletics	Bobby Williams
Head Coach	
Jason Hooten	First Year (Tarleton State, 1993)
Record at Sam Houston State	First Season
Career Record	Same
Assistant Coaches	
Alvin Brooks III	First Year
Chris Mudge	First Year
Will Weaver	First Year
2008-09 Overall Record	25-8
2009-10 Conference Record (Finish)	14-2 (1st)
Postseason	NCAA First Round
Final AP/USA Today Ranking	NR/NR
Letterwinners R/L	8/3
Series vs. Colorado State	First Meeting
Media Relations Contact	Paul Ridings
E-mail	ridings@shsu.edu
Office Phone	936/294-1764
Fax	936/294-3538
Website	www.gobearkats.com

Roster

ทบงเช	i				
No.	Name	Pos.	Yr.	Ht.	Wt.
1	Marcus Williams	G	JR	5-10	165
2	Byron Randle	G	FR	6-3	190
4	Kelly Lawson	F	RS-FR	6-8	245
5	Drae Murrray	G	JR	5-9	150
11	Josten Crow	F	SR	6-4	210
14	Gilberto Clavell	F	SR	6-6	230
20	Marcus James	F	JR	6-7	195
21	Lance Pevehouse	G	SR	6-2	185
22	Nafis Richardson	G	JR	6-1	175
24	Aaron Thompson	С	SO	6-9	210
25	Antuan Bootle	С	JR	6-7	265
35	Randy Collins	F	FR	6-5	235
44	Konner Tucker	G	JR	6-4	185

..303/492-5626 .303/492-3811

Opponent Information



Drake **Bulldogs**

Dec. 1, 2010 6 p.m. MT Fort Collins, Colo. Moby Arena (8,745) Television: The Mtn.

Quick Facts

QUICK I acts	
Location	Des Moines, Iowa
Founded	1881
Enrollment	5,616
Nickname	Bulldogs
Colors	Blue and White
Arena (Capacity)	Drake Knapp Center (7,152)
Conference	Missouri Valley Conference
President	David Maxwell
Director of Athletics	Sandy Hatfield Clubb
Head Coach	
Mark Phelps	Third Year (Old Dominion, '96)
Record at Drake	31-35 (Two Seasons)
Career Record	Same
Assistant Coaches	
Mike Gibson	Third Year
Justin Ohl	14th Year
Kareem Richardson	Third Year
2008-09 Overall Record	14-19
2008-09 Conference Record (Finish)	7-11 (T-8th)
Postseason	None
Final AP/USA Today Ranking	
Letterwinners R/L	7/4
Series vs. Colorado State	CSU leads, 5-4
Media Relations Contact	Mike Mahon
E-mail	mike.mahon@drake.edu
Office Phone	515/271-3012
Fax	515/271-3015
Website	www.GoDrakeBulldogs.com

Roster

No.	Name	Pos.	Yr.	Ht.	Wt.
1	Jordan Clarke	F	So.	6-8	253
2	Aaron Hawley	F	So.	6-8	200
3	Kurt Alexander	G	Jr.	6-0	190
10	Ryan Wedel	G	Sr.	5-11	185
11	Karl Madison	G	Fr.	5-10	180
13	Frank Wiseler	G	Jr.	6-2	180
14	Jeremy Jeffers	F	Fr.	6-6	205
21	Cory Parker	F	So.	6-8	232
22	Kraidon Woods	F	Jr.	6-9	215
23	Brennen Newton	G	Fr.	6-0	169
24	Rayvonte Rice	G	Fr.	6-4	235
25	David Smith	G	Fr.	6-4	205
32	Greg Whitaker	F	So.	6-6	243
34	Ben Simons	F	So.	6-8	200
40	Reece Uhlenhopp	F	So.	6-8	232
45	Seth VanDeest	С	So.	6-11	244



Fresno State Bulldogs

Dec. 4, 2010 7 p.m. MT Fort Collins, Colo. Moby Arena (8,745) Television: None

Quick Facts	
Location	Fresno, Calif.
Founded	1911
Enrollment	21,503
Nickname	Bulldogs
Colors	Red and Blue
Arena (Capacity)	Save Mart Center (15,596)
Conference	Western Athletic Conference
President	Dr. John D. Welty
Director of Athletics	Thomas Boeh
Head Coach	
Steve Cleveland	Sixth Year (UC Irvine, '76)
Record at Fresno State	78-81 (Five Seasons)
Career Record	216-189 (13 Seasons)
Associate Head Coach	
Jeff Reinert	Fourth Year
Assistant Coaches	
Lee Moon	Fourth Year
Don Slade	First Year
2009-10 Overall Record	15-18
2009-10 Conference Record (Finish)	7-9 (5th)
Postseason	None
Final AP/USA Today Ranking	NR/NR
Letterwinners R/L	5/4
Series vs. Colorado State	FSU leads, 10-8
Media Relations Contact	Stephen Trembley
E-mail	strembley@csufresno.edu
Office Phone	559/278-2509
Fax	559/278-4689
Website	www.GoBulldogs.com

Roster

No.	Name	Pos.	Yr.	Ht.	Wt.
0	Jerry Brown	F	So.	6-7	205
1	Tyler Johnson	G	Fr.	6-2	170
2	Jonathan Wills	G	Jr.	6-6	185
4	Greg Smith	С	So.	6-10	250
5	Tim Steed	G	Jr.	6-4	215
11	Bennie Rhodes	G	Jr.	6-6	190
12	Steven Shepp	G	Jr.	6-2	175
15	Nedeljko Golubovic	F	Sr.	6-8	240
20	Garrett Johnson	G	So.	6-4	195
22	Givon Crump	F	So.	6-7	210
23	Kevin Olekaibe	G	Fr.	6-1	165
25	Justin Johnson	F	So.	6-6	205
45	Bracken Funk	F	Fr.	6-7	240
55	John Ryan	С	Fr.	6-10	270

Colorado Buffaloes

Dec. 8, 2010 8 p.m. MT Boulder, Colo.

Coors Events Center (11,064) Television: FSN Rocky Mountain

Quick Facts

Location	Boulder, Colo.
Founded	1876
Enrollment	30,128
Nickname	Buffaloes
Colors	Silver, Black and Gold
Arena (Capacity)	Coors Events Center (11,064)
Conference	Big 12 Conference
President	Dr. Bruce Benson
Director of Athletics	Mike Bohn
Head Coach	
Tad Boyle	First Year (Kansas, '85)
Record at CU	0-0 (First Season)
Career Record	56-66 (Four Seasons)
Assistant Coaches	
Jean Prioleau	First Year
Mike Rohn	First Year
Tom Abatemarco	First Year
2009-10 Overall Record	15-16
2009-10 Conference Record (Finish)	6-10 (8th)
Postseason	None

Final AP/USA Today Ranking......NR/NR

Office Phone.....

Press Row Phone Websitewww.CUBuffs.com

Roster					
No.	Name	Pos.	Yr.	Ht.	Wt.
1	Nate Tomlinson	G	JR	6-3	190
2	Shannon Sharpe	G	RS-FR	6-1	200
5	Marcus Relphorde	F	SR	6-7	220
10	Alec Burks	G	S0	6-6	195
11	Cory Higgins	G	SR	6-5	180
14	Javon Coney	G	SR	6-3	210
15	Shane Harris-Tunks	F/C	S0	6-11	250
21	Andre Roberson	G	FR	6-7	195
23	Sabatino Chen	G	JR	6-3	180
24	Levi Knutson	G	SR	6-4	200
30	Carlon Brown	G	RS-SR	6-5	215
32	Ben Mills	С	FR	7-0	215
33	Austin Default	F	JR	6-9	225
55	Trey Eckloff	F	JR	6-10	235



Kansas Jayhawks

Dec. 11, 2010 4:30 p.m. MT Kansas City, Mo. Sprint Center (18,765) Television: ESPN2

Quick Facts

Quick i acio	
Location	Lawrence, Kan.
Founded	
Enrollment	30,004
Nickname	Jayhawks
Colors	Crimson and Blue
Arena (Capacity)	Allen Fieldhouse (16,300)
Conference	Big 12 Conference
President	Bernadette Gray-Little
Director of Athletics	Lew Perkins
Head Coach	
Bill Self	Seventh Year (Oklahoma State, '85)
Record at Kansas	
Career Record	408-147 (17 Seasons)
Assistant Coaches	
Joe Dooley	Seventh Year
Kurtis Townsend	Sixth Year
Danny Manning	Seventh Year
2009-10 Overall Record	33-3
2009-10 Conference Record (Finish)	
Postseason	NCAA Second Round
Final AP/USA Today Ranking	
Letterwinners R/L	12/5
Series vs. Colorado State	First Meeting
Media Relations Contact	Chris Theisen
E-mail	theisen@ku.edu
Office Phone	785/864-3474
Cell Phone	785/331-9356
Website	www.KUathletics.com

Roster

No.	Name	Pos.	Yr.	Ht.	Wt.
0	Thomas Robinson	F	S0	6-9	237
2	Connor Teahan	G	SR	6-5	212
4	Justin Wesley	F	SO-RS	6-8	200
5	Jeff Withey	С	SO-RS	7-0	235
10	Tyshawn Taylor	G	JR	6-3	185
11	Royce Woolridge	G	FR	6-3	182
12	Brady Morningstar	G	SR-RS	6-4	185
14	Tyrel Reed	G	SR	6-3	193
15	Elijah Johnson	G	S0	6-4	195
20	Niko Roberts	G	FR	5-11	175
21	Markieff Morris	С	JR	6-10	245
22	Marcus Morris	F	JR	6-9	235
23	Mario Little	G	SR-RS	6-6	218
24	Travis Releford	G	SO-RS	6-5	207
32	Josh Selby	G	FR	6-2	183
40	Jordan Juenemann	G	JR	6-3	195



Northern Colorado Bears

Dec. 20, 2010 7 p.m. MT Fort Collins, Colo. Moby Arena (8,745) Television: None

Quick Facts

QUICK I acts	
LocationGreeley, C	olo.
Founded	889
Enrollment	148
Nickname Be	ars
Colors	aold
Arena (Capacity)Butler-Hancock Sports Pavilion (9,0	87)
ConferenceBig Sky Confere	nce
PresidentKay No	ton
Director of Athletics	chs
Head Coach	
B.J. HillFirst Year (Grand View,	96)
Record at Northern ColoradoFirst Sea	son
Career Record	ame
Assistant Coaches	
Shawn EllisFifth Sea	son
Chris CraigFirst Sea	son
Ryan MartinFirst Sea	son
2009-10 Overall Record	5-8
2009-10 Conference Record (Finish)	nd)
PostseasonCIT Second Ro	und
Final AP/USA Today RankingNR	/NR
Letterwinners R/L	9/3
Series vs. Colorado StateCSU leads, 61	-35
Media Relations ContactScott W	/ard
E-mailscott.ward@unco.	edu
Office Phone	511
Fax970/351-1	995
Websitewww.UNCBears.d	om

Roster

No.	Name	Pos.	Yr.	Ht.	Wt.
0	Emmanuel Addo	F/C	Fr.	6-8	220
1	Xzaivier James	G	Fr.	5-9	160
2	Lee Hall	G	Jr.	5-9	155
3	Paul Garnica	G	Fr.	6-0	160
4	Kevin Hanes	С	So.	6-10	220
5	Tevin Svihovec	G	Fr.	6-2	200
10	Chris Kaba	F	Sr.	6-8	190
11	Elliott Lloyd	G	So.	6-2	165
15	Tate Unruh	G	Fr.	6-4	170
23	Mike Bedford	G/F	So.	6-4	185
31	Dave Arnold	G	So.	6-3	200
32	Devon Beitzel	G	Sr.	6-1	180
33	Neal Kingman	F	Sr.	6-7	220
34	Connor Osborne	С	So.	6-9	250
41	Mike Proctor	F/C	Jr.	6-8	225
44	Taylor Montgomery	F/C	Sr.	6-7	245

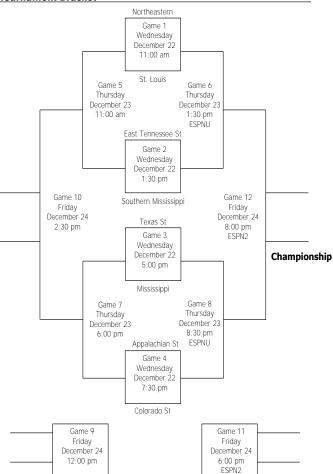


Cancun Governor's Cup

Dec. 22-24, 2010 Cancun, Mexico

Poliforum Benito Juarez (5,800) Television: ESPNU/ESPN2

Tournament Bracket



Tournament Field

Iournament i leiu	
Appalachian State	Southern Conference
Colorado State	Mountain West Conference
East Tennessee State	Atlantic Sun Conference
Mississippi	Southeastern Conference
Northeastern	Colonial Athletic Association
St. Louis	Atlantic 10 Conference
Southern Mississippi	Conference USA
Texas State	Southland Conference



Appalachian State Mountaineers

Dec. 22, 2010 6:30 p.m. MT Cancun, Mexico Poliforum Benito Juarez (5,800) Television: None

_		
H	uck	Facts
uι	IIGN	า ผบเจ

Quion i dolo	
Location	Boone, N.C.
Founded	1899
Enrollment	16,600
Nickname	Mountaineers
Colors	Black and Gold
Arena (Capacity)	Holmes Center (8,325)
Conference	Southern Conference
Chancellor	Dr. Kenneth Peacock
Director of Athletics	Charlie Cobb
Head Coach	
Jason Capel	First Year (North Carolina '02)
Record at ASU	0-0 (First Season)
Career Record	0-0 (First Season)
Associate Head Coach	
Rick Scruggs	First Year
Assistant Coaches	
Justin Gainey	First Year
Bobby Kummer	First Year
2009-10 Overall Record	24-13
2009-10 Conference Record (Finish)	13-5 (1st)
Postseason	CIT Semifinals
Final AP/USA Today Ranking	NR/NR
Letterwinners R/L	12/5
Series vs. Colorado State	First Meeting
Media Relations Contact	Charles Cochrum
E-mail	cochrumca@appstate.edu
Office Phone	828/262-7602
Fax	828/262-6106
Website	www.goASU.com

Roster

No.	Name	Pos.	Yr.	Ht.	Wt.
0	Donald Sims	G	SR	6-1	170
1	Anthony Thomas	G	FR	6-6	195
3	G.J. Vilarino	G	S0	6-1	175
5	Brian Okam	С	S0	7-0	245
11	Nathan Healy	F	S0	6-7	210
12	Marcus Wright	G	JR	6-1	190
15	Jeremi Booth	G	SR	6-5	205
21	Omar Carter	F	RS-JR	6-5	220
22	Griffin Shaw	G	FR	6-0	175
24	J.R. Archer	G	SR	6-3	205
30	Jacob Lail	F	JR	6-8	215
32	Isaac Butts	С	SR	6-10	285
33	Mitch Woods	G	FR	6-3	195
34	Josh Nirenberg	С	S0	6-9	265
41	Ryan Kilmartin	G	RS-FR	6-4	190
45	Anthony Breeze	F	RS-JR	6-5	230
50	Andre Williamson	F	JR	6-7	225
54	Petey Hausley	F	JR	6-6	245



East Tennessee State Buccaneers

Dec. 24, 2010 Time: TBA Cancun, Mexico

Poliforum Benito Juarez (5,800) Television: TBA

<u>Uuick facts</u>	
Location	Johnson City, Tenn.
Founded	1911
Enrollment	14,500
Nickname	Buccaneers
Colors	Navy Blue and Old Gold
Arena (Capacity)	Memorial Center (6,500)
Conference	Atlantic Sun Conference
President	Dr. Paul Stanton, Jr.
Director of Athletics	Dave Mullins
Head Coach	
Tim Miles	Murry Bartow (Alabama-Birmingham, '85)
Record at ETSU	138-87 (Seven Seasons)
Career Record	241-170 (13 Seasons)
Assistant Coaches	
Scott Wagers	10th Year
Mike Boyd	Seventh Year
	Seventh Year
2009-10 Overall Record	20-15
2009-10 Conference Record (Finish)	13-7 (5th)
Postseason	NCAA First Round
Final AP/USA Today Ranking	NR/NR
Letterwinners R/L	11/1
Series vs. Colorado State	First Meeting
Media Relations Contact	Mlchael White
E-mail	whitem@etsu.edu
Office Phone	423/439-4220
Fax	423/439-6138
Website	www.ETSUBucs.com

No.	Name	Pos.	Yr.	Ht.	Wt.
0	Ryan Woumn	G	Fr.	6-3	170
1	Mike Smith	G	Sr.	6-6	225
3	Justin Tubbs	G	Sr.	6-3	205
5	Sheldon Cooley	G	So.	6-3	180
10	De'Shaud Johnson	G	Sr.	5-9	165
13	Tommy Hubbard	G	Sr.	6-4	210
15	Anthony Johnson	F	Jr.	6-7	235
25	Jarvis Jones	G	Jr.	6-2	190
30	Micah Williams	G	Sr.	6-4	220
34	Lukas Poderis	F	So.	6-8	230
41	Isiah Brown	F	Jr.	6-8	210
43	Adam Sollazzo	G	Jr.	6-6	200
44	J.C. Ward	F	So.	6-6	245
45	Curtis Wilkinson	F	Jr.	6-8	220
52	Josh Johnson	F	Fr.	6-10	210

Mississippi **Rebels**

Dec. 23, 2010 Time: TBA Cancun, Mexico

Poliforum Benito Juarez (5,800) Television: TBA

Quick Facts

Location	Oxford, Miss.
Founded	1848
Enrollment	19,536
Nickname	Rebels
Colors	Cardinal Red & Navy Blue
Arena (Capacity)	C.M. "Tad" Smith Coliseum (9,601)
Conference	Southeastern
Chancellor	Dr. Daniel W. Jones
Director of Athletics	Pete Boone
Head Coach	
Andy Kennedy	Fifth Year (UAB '91)
Record at Ole Miss	85-50 (Four Seasons)
Career Record	106-63 (Five Seasons)
Assistant Coaches	
Michael White	Seventh Year
Owen Miller	Fifth Year
Torrey Ward	Fifth Year
2009-10 Overall Record	24-11
2009-10 Conference Record (Finish)	9-7 (T-1st SEC West)
Postseason	NIT Semifinals
Final AP/USA Today Ranking	NR/NR
Letterwinners R/L	6/6
Series vs. Colorado State	First Meeting
Media Relations Contact	Joey Jones
E-mail	joeyj@olemiss.edu
Office Phone	662/915-7526
Fax	662/915-7006

Website ..

_	<u>Roster</u>						
	No.	Name	Pos.	Yr.	Ht.	Wt	
)	1	Terrance Henry	F	JR	6-10	210	
5	2	Reginald Buckner	F	S0	6-9	238	
5	3	Will Bogan	G	S0	6-1	175	
)	5	Dundrecous Nelson	G	FR	5-11	194	
5	12	Chris Warren	G	SR	5-10	168	
)	13	Dale Hughes	G	JR	6-2	193	
5	15	Steadman Short	F	JR	6-9	230	
)	20	Nick Williams	G	SO	6-4	215	
)	22	Brock Shorter	F	JR	6-7	216	
)	23	Trevor Gaskins	G	JR	6-2	213	
)	24	Will Norman	G	SO	6-5	206	
)	25	Donald Williams	G	SO	6-5	222	
5	32	Zach Graham	G	SR	6-6	210	
)	42	Demarco Cox	С	FR	6-8	295	
)	44	Isaiah Massey	F	FR	6-7	221	

......www.OleMisssports.com



Northeastern **Huskies**

Dec. 24, 2010 Time: TBA Cancun, Mexico Poliforum Benito Juarez (5,800) Television: TBA

Quick Facts

<u></u>	
Location	Boston, Mass.
Founded	1898
Enrollment	15,521
Nickname	Huskies
Colors	Red and Black
Arena (Capacity)	Matthews Arena (5,066)
Conference	Colonial Athletic Association
President	Dr. Joseph Aoun
Director of Athletics	Peter Roby
Head Coach	
Bill Coen	Fifth Year (Hamilton, '87)
Record at NU	66-62 (Four Seasons)
Career Record	Same
Associate Head Coach	
Pat Duquette	First Year
Assistant Coaches	
Jim McCarthy	Fourth Year
Antonio Reynolds-Dean	Second Year
2009-10 Overall Record	20-13
2009-10 Conference Record (Finish)	14-4 (2nd)
Postseason	NIT First Round
Final AP/USA Today Ranking	NR/NR
Letterwinners R/L	
Series vs. Colorado State	CSU leads, 1-0
Media Relations Contact	Brad Kasnet
E-mail	bkasnet@gmail.com
Office Phone	617/373-4154
Fax	617/373-3152
Website	www.GoNU.com

No. Name Pos. Yr. Ht. Wt. Chris Avenant Fr. G/F 6-4 193 3 Chaisson Allen G Sr. 6-4 200 10 Kauri Black So. 6-7 213 11 Vinny Lima Sr. 220 14 Jonathan Lee So. 196 15 Alex Harris Fr. 6-1 170 20 G So. 175 Joel Smith 21 Dinko Marshavelski F/C So. 6-11 240 22 Alwayne Bigby G/F So. 6-5 207

F/C

Fr.

Fr.

Jr.



St. Louis Billikens

Dec. 24, 2010 Time: TBA Cancun, Mexico

Poliforum Benito Juarez (5,800) Television: TBA

Ouick Facts

225

235

240

6-8

6-10

6-11

Quick Facts	
Location	St. Louis, Mo.
Founded	1818
Enrollment	13,313
Nickname	Billikens
Colors	Royal Blue and White
Arena (Capacity)	Chaifetz Arena (10,600)
Conference	Atlantic 10 Conference
President	Lawrence Biondi, S.J.
Director of Athletics	Chris May
Head Coach	
Rick Majerus	Fourth Year (Marquette, '70)
Record at SLU	57-42 (Three Seasons)
Career Record	479-189 (23 Seasons)
Associate Head Coach	
Porter Moser	Fourth Year
Assistant Coaches	
Chris Harriman	Third Year
Alex Jensen	Fourth Year
2009-10 Overall Record	23-13
2009-10 Conference Record (Finish)	11-5 (4th)
Postseason	CBI Finals
Final AP/USA Today Ranking	NR/NR
Letterwinners R/L	6/5
Series vs. Colorado State	SLU leads, 1-0
Media Relations Contact	Brian Kunderman
E-mail	bkunderman@slu.edu
Office Phone	314/977-2524
Fax	314/3148
Website	www.SLUBillikens.com

Roster					
No.	Name	Pos.	Yr.	Ht.	Wt
5	Jordair Jett	6-1	Fr.	210	(
10	Paul Eckerle	6-1	Jr.	175	G
11	Mike McCall	6-0	Fr.	165	G
12	Grant Gehlen	6-3	Fr.	160	F
13	Brian Daly	6-3	Fr.	160	G
14	Brian Conklin	6-6	Jr.	230	F
15	Christian Salecich	6-3	So.	190	(
21	Dwayne Evans	6-5	Fr.	205	F
23	Kyle Cassity	6-4	Jr.	200	(
24	Cody Ellis	6-8	So.	240	F
30	Jake Barnett	6-5	So.	190	F
32	Cory Remekun	6-8	So.	205	F
51	Rob Loe	6-11	Fr.	240	



Southern Mississippi Golden Eagles

Dec. 24, 2010 Time: TBA Cancun, Mexico

Poliforum Benito Juarez (5,800)

Television: TBA

Quick Facts

QUIUN I UUIS	
Location	Hattiesburg, Miss.
Founded	1910
Enrollment	15,000
Nickname	Golden Eagles
Colors	Black and Gold
Arena (Capacity)	Reed Green Coliseum (8,095)
Conference	Conference USA
President	Dr. Martha D. Saunders
Director of Athletics	Richard Giannini
Head Coach	
Larry Eustachy	Seventh Year (Long Beach State, '79)
Record at Southern Miss	95-90 (Six Seasons)
Career Record	355-239 (19 Seasons)
Associate Head Coach	
Steve Barnes	Seventh Year
Assistant Coaches	
Greg Heiar	First Year
Ricky Wilson	Sixth Year
2009-10 Overall Record	20-14
2009-10 Conference Record (Finish)	8-8 (6th)
Postseason	CIT First Round
Final AP/USA Today Ranking	NR/NR
Letterwinners R/L	7/8

Roster

No.	Name	Pos.	Yr.	Ht.	Wt.
0	LaShay Page	G	SO	6-2	180
1	Maurice Bolden	G	RS-JR	6-10	200
3	Josimar Ayarza	F	SR	6-9	235
4	Gary Flowers	F	SR	6-8	214
5	Torye Pelham	F	SR	6-6	225
10	Cedric Jenkins	G	FR	6-2	185
13	Hayden Eustachy	G	FR	6-2	175
14	Sai'Quon Stone	G	RS-SR	6-6	225
15	R.L. Horton	G	SR	6-0	180
22	Kody Williams	G	FR	6-2	180
23	Angelo Johnson	G	RS-JR	6-0	180
25	Ahyaro Phillips	F	JR	6-8	210
31	Kayland Partee	G	S0	6-1	180
32	Trency Jackson	G	FR	6-2	175
33	Devonte Newbill	G	FR	6-4	195

25

30

Alex Bates

Ben Felix

Ryan Pierson

Roster



Website..

Nick Hinton

Texas State **Bobcats**

Dec. 23, 2010 Time: TBA Cancun, Mexico Poliforum Benito Juarez (5,800) Television: TBA

Quick Facts	
Location	San Marcos, Texas
Founded	1899
Enrollment	30,803
Nickname	Bobcats
Colors	Maroon and Gold
Arena (Capacity)	Strahan Coliseum (7,200)
Conference	Southland
President	Dr. Denise M. Trauth

Director of AthleticsLarry Teis

lead Coach	
Doug Davalos	Fifth Year (Houston, '94)
Record at Texas State	51-68 (Four Seasons)
Career Record	123-103 (Eight Seasons)

Career Record	123-103 (Eight Seasons)	Career Record	54-70 (Four Seasons)
Assistant Coaches		Associate Head Coach	
Rob Flaska	Second Year	Danny Yoshikawa	Third Year
Terrence Rencher	Second Year	Assistant Coaches	
Eric Brand	Second Year	Michael Lee	First Year
2009-10 Overall Record	15-16	Justin Bauman	First Year
2009-10 Conference Record (Finish)	9-7 (6th)	2009-10 Overall Record	12-18
Postseason	None	2009-10 Conference Record (Finish)	7-7 (4th)
Final AP/USA Today Ranking	NR/NR	Postseason	None
Letterwinners R/L	8/4	Final AP/USA Today Ranking	NR/NR
Series vs. Colorado State	0-1	Letterwinners R/L	5/8
Media Relations Contact	Denise Thompson	Series vs. Colorado State	USF leads, 3-1
E-mail	dt24@txstate.edu	Media Relations Contact	
Office Phone	512/245-2988	E-mail	mccrary@usfca.edu
Fax	512/245-2967	Office Phone	415/422-6162

..www.TXStateBobcats.com

Roster					
No.	Name	Pos.	Yr.	Ht.	Wt.
0	Stevie Rogers	G	FR	5-11	175
1	Ryan White	G	SR	5-10	175
2	A.J. Stewart	F	JR	6-9	240
3	Reid Koenen	F	FR	6-7	200
5	John Bowman	G	JR	6-4	202
10	Uriel Segura	G	SR	6-3	185
11	Eddie Rios	G	JR	6-0	190
15	Travis Jones	G	JR	6-7	205
20	J.B. Conley	F	SR	6-5	220
21	Matt Staff	F	S0	6-9	220
22	Tony Bishop	F	SR	6-6	202
23	Cameron Johnson	F	SR	6-7	215
30	Jonathan Sloan	С	SR	6-8	225
32	BrooksYbarra	F	JR	6-3	185
35	Basil Brown	F	FR	6-5	185
44	Jordan Kirschke	G	S0	5-11	170

FR

6-9

225



San Francisco **Dons**

Dec. 28, 2010 8 p.m. MT San Francisco, Calif. War Memorial Gymnasium (4,800) Television: None

Quick Facts	
Location	
Founded	1855
Enrollment	8,200
Nickname	Dons
Colors	
Arena (Capacity)	War Memorial Gymnasium (4,800)
Conference	West Coast Conference
President	Rev. Stephen J. Privett, S.J.
Interim Director of Athletics	Dr. Gary Nelson
Head Coach	
Rex Walters	Third Year (Kansas, '93)
Record at USF	23-37 (Two Seasons)
Career Record	54-70 (Four Seasons)
Associate Head Coach	
Danny Yoshikawa	Third Year
Assistant Coaches	
Michael Lee	First Year
Justin Bauman	First Year
2009-10 Overall Record	12-18
2009-10 Conference Record (Finish)	7-7 (4th)

No.	Name	Pos.	Yr.	Ht.	Wt.
1	Charles Standifer	F	Fr.	6-5	185
3	Dominique O'Connor	G	Fr.	5-11	165
5	Michael Williams	G	So.	6-0	170
10	Marko Petrovic	G	Fr.	6-2	200
11	Justin Raffington	С	Fr.	6-9	225
13	Rashad Green	G	Jr.	6-4	195
21	Moustapha Diarra	С	Sr.	6-10	235
22	Perris Blackwell	F	So.	6-9	240
23	Khalil Murphy	F	Fr.	6-7	235
25	Cole Dickerson	F	Fr.	6-7	225
30	Jay Wey	G	Jr.	6-2	185
32	Angelo Caloiaro	F	Jr.	6-8	225
33	Avery Johnson	G	Fr.	6-3	180
45	Cody Doolin	G	Fr.	6-2	170

Websitewww.USFDons.com



Dominican **Penguins**

Dec. 30, 2010 4 p.m. MT San Francisco, Calif. War Memorial Gymnasium (4,800) Television: None

_			_	-	
"		~lv	La	cts	
u	ul	υN	1 a	-12	

Location	San Rafael, Calif.
Founded	1890
Enrollment	2,100
Nickname	Penguins
Colors	Black and Gold
Arena (Capacity)	Conlan Center (1,285)
Conference	Pacific West Conference (NCAA DII)
President	Dr. Joseph R. Fink
Director of Athletics	Terry Turney
Head Coach	
Brett Tovani	Sixth Year (San Francisco State, '67)
Record at Dominican	74-71 (Five Seasons)
Career Record	Same
Assistant Coaches	
Lee Chretien	Sixth Year
Jesse Haskins	Third Year
Scott Springhorn	Third Year
2009-10 Overall Record	10-17
2009-10 Conference Record (Finish)	
Postseason	None
Final AP/USA Today Ranking	NR/NR
Series vs. Colorado State	First Meeting
Media Relations Contact	Brandon Davis
	brandon.davis@dominican.edu
Office Phone	415/482-3526
Fax	415/485-9746
Website	www.DominicanAthletics.com

......415/422-2510 Postor

Rosto	Roster				
No.	Name	Pos.	Yr.	Ht.	Wt
3	Myles Carrillo	G	Fr.	6-0	165
10	Mike Wells	G	Sr.	6-0	185
21	Brendan Holmes	G	Fr.	6-0	175
22	Austin Bryan	G	So.	6-4	190
23	Adam Chavis	G	Sr.	6-5	200
23	James McKinnon	F	Fr.	6-5	190
24	Brett Poncia	G	Sr.	6-2	185
30	Xavier Muldrow	G	Jr.	5-9	165
31	Mark Lewis	G	Jr.	6-0	175
32	Xander McNally	G	Jr.	6-2	175
33	lan Collins	G	So.	6-3	210
34	Daniel Cheledinas	F	Fr.	6-6	185
35	Keenan Hale	F	Fr.	6-5	215
41	Tyler Sokol	F	So.	6-10	220
43	Connor Haysbert	С	Fr.	6-8	240
44	Killian Larson	С	So.	6-10	260
45	Leon Hart	F	Sr.	6-5	215
	Jeff Rerucha	G	So.	6-3	185
	David Santo	G	Fr.	5-7	170



Hampton Pirates

Jan. 1, 2011 2 p.m. MT San Francisco, Calif. War Memorial Gymnasium (4,800) Television: None

Ouick Facts

QUICK FACTS	
Location	Hampton, Va.
Founded	1868
Enrollment	5,402
Nickname	Pirates
Colors	Royal Blue and White
Arena (Capacity)	HU Convocation Center (7,200)
	Mid-Eastern Athletic Conference
President	Dr. William R. Harvey
Director of Athletics	Lonza Hardy, Jr.
Head Coach	•
Edward Joyner, Jr	Second Year (Johnson C. Smith, '95)
	16-47 (One Season)
Career Record	Same
Assistant Coaches	
Daryl Sharp	Second Year
James Simmons	Second Year
Harvey Grant	First Year
2009-10 Overall Record	14-18
2008-09 Conference Record (Finish)	8-8 (T-5th)
Postseason	None
Final AP/USA Today Ranking	NR/NR
Letterwinners R/L	10/4
Series vs. Colorado State	First Meeting
Media Relations Contact	Maurice Williams
E-mail	maurice.williams@hamptonu.edu
Office Phone	757/727-5757
	757/727-5813
Website	www.HamptonPirates.com
	·

HOST	er				
No.	Name	Pos.	Yr.	Ht.	Wt.
1	Darrion Pellum	G	Jr.	6-6	205
2	Travis McClenny	G	Fr.	5-9	175
4	Danny Agbelese	F	Jr.	6-8	215
5	Brandon Tunnell	G	Sr.	6-1	185
11	Mike Tuitt	G	Jr.	6-3	175
15	Wesley Dunning	G/F	So.	6-7	210
20	Charles Funches	F	Sr.	6-8	210
21	Orin O'Bryant	F	Jr.	6-10	215
22	Christopher Tolson	G	Jr.	6-0	175
24	Emmanuel Okoroba	С	Fr.	6-8	225
32	Kwame Morgan II	G	Jr.	6-3	205
33	Koron Reed	F	So.	6-7	215
34	Bakari Taylor	F	So.	6-5	210

220

6-10



Wyoming Cowboys

Jan. 4, 2011 7 p.m. MT Fort Collins, Colo. Moby Arena (8,745) Television: The Mtn. Feb. 5, 2011 6 p.m. MT Laramie, Wyo. Arena-Auditorium (15,000) Television: CBS College

Quick Facts

QUICK I acio	
Location	Laramie, Wyo.
Founded	1886
Enrollment	
Nickname	Cowboys
Colors	Brown and Gold
Arena (Capacity)	Arena-Auditorium (15,000)
Conference	Mountain West Conference
President	Tom Buchanan
Director of Athletics	Tom Burman
Head Coach	
Heath Schroyer	Fourth Year (Armstrong Atlantic State, '95)
Record at Wyoming	41-53 (Three Seasons)
Career Record	76-100 (Six Seasons)
Assistant Coaches	
Fred Langley	Fourth Year
Anthony Stewart	Fourth Year
Nate Dixon	First Year
2009-10 Overall Record	10-21
2009-10 Conference Record (Finish)	3-13 (8th)
Postseason	None
Final AP/USA Today Ranking	NR/NR
Letterwinners R/L	9/2
Series vs. Colorado State	UW leads, 129-83
Media Relations Contact	John Paradis
E-mail	jp12@uwyo.edu
Office Phone	307/766-2256
Fax	307/766-2346
Website	www.WyomingAthletics.com

Roster				
No.	Name	Pos.	Yr.	
00	Brian Gibson	С	So.	
1	JayDee Luster	G	Jr.	

No.	Name	Pos.	Yr.	Ht.	Wt.
00	Brian Gibson	C	So.	6-8	243
1	JayDee Luster	G	Jr.	5-9	160
2	Arthur Bouëdo	G	Jr.	6-4	185
3	Desmar Jackson	G	So.	6-5	175
4	Francisco Cruz	G	Jr.	6-3	217
5	Leonard Washington	F	Jr.	6-7	235
11	Afam Muojeke	G/F	Jr.	6-8	210
15	Adam Waddell	С	Jr.	6-10	235
21	Joe Hudson	G	Fr.	6-1	180
22	Amath M'Baye	F	So.	6-9	210
23	Djibril Thiam	F	Sr.	6-10	215
25	Luke Martinez	G	Jr.	6-4	175
30	Rob Watsabaugh	F	Sr.	6-7	210
35	Daylen Harrison	F/G	So.	6-6	217



New Mexico **Lobos**

Jan. 12, 2011 8 p.m. MT Albuquerque, N.M. The Pit (17,126) Television: The Mtn. Feb. 12, 2010 7 p.m. MT Fort Collins, Colo. Moby Arena (8,745) Television: The Mtn.

Quick Facts

QUION I UOTO	
LocationAlbuquerque, N.N.	Λ.
Founded	39
Enrollment)0
Nickname Lobo	วร
Colors	er
Arena (Capacity) The Pit/Bob King Court (17,126	6)
ConferenceMountain West Conference	
President	ly
Director of Athletics	วร
Head Coach	
Steve AlfordFourth Year (Indiana, '87	7)
Record at New Mexico	s)
Career Record	s)
Associate Head Coach	
Craig NealFourth Yea	ar
Assistant Coaches	
Ryan MillerFourth Yea	ar
Wyking JonesFourth Yea	ar
2009-10 Overall Record30-	-5
2009-10 Conference Record (Finish)	t)
Postseason	١d
Final AP/USA Today Ranking8/1	6
Letterwinners R/L	/4
Series vs. Colorado StateUNM leads, 66-4	11
Media Relations ContactFrank Mercoglian	10
E-mail	lu
Office Phone505/925-552	25
Fax505/925-560)9
Websitewww.GoLobos.com	m

Roster

ทบรแ	ti e				
No.	Name	Pos.	Yr.	Ht.	Wt.
00	A.J. Hardeman	F	Jr.	6-8	225
1	Emmanuel Negedu	F	So.	6-7	220
2	Chris Perez	G	Fr.	6-0	170
3	Curtis Dennis	G	So.	6-5	195
4	Chad Adams	F	So.	6-6	190
5	Dairese Gary	G	Sr.	6-1	205
10	Kendall Williams	G	Fr.	6-3	170
13	Jamal Fenton	G	So.	5-9	170
21	Tony Snell	G	Fr.	6-7	195
23	Phillip McDonald	G	Jr.	6-5	200
32	Drew Gordon	F	Jr.	6-9	245
40	Demetrius Walker	G	So.	6-2	195
41	Cameron Bairstow	F	Fr.	6-9	230
53	Alex Kirk	С	Fr.	6-11	230

50

Milade Lola-Charles



TCU Horned Frogs

Jan. 15, 2011 7 p.m. MT Fort Collins, Colo. Moby Arena (8,745) Television: The Mtn. Feb. 16, 2011 6 p.m. MT Fort Worth, Texas Daniel-Meyer Coliseum (7,201) Television: The Mtn.

Qui	ck	Fa	cts

Location	
Founded	
Enrollment	
Nickname	,
Colors	
Arena (Capacity)	·
Conference	•
Chancellor	
Director of Athletics	Giris Dei Conte
Head Coach	Third Veer (Dhede Jelend (00)
Jim Christian	,
Record at TCU	`
Career Record	165-94 (Eight Seasons
Assistant Coaches	Third Va-
Bill Wuczynski	
Eric Haut	
Armon Gates	
2009-10 Overall Record	
2009-10 Conference Record (Finish)	•
Postseason	
Final AP/USA Today Ranking	
Letterwinners R/L	
Series vs. Colorado State	,
Media Relations Contact	.,
E-mail	
Office Phone	
Fax	817/257-7337
Website	www.GoFrogs.com

Roster

No.	Name	Pos.	Yr.	Ht.	Wt.
1	Jarvis Ray	G	Fr.	6-6	185
2	Zack Price	G	Fr.	6-0	170
3	Sammy Yeager	G	Jr.	6-5	190
4	Amric Fields	F	Fr.	6-9	210
5	Ronnie Moss	G	Jr.	6-2	210
10	Hank Thorns	G	Jr.	5-9	160
12	Nikola Cerina	F	So.	6-9	240
13	Andre Clark	F	Jr.	6-9	225
15	Nikola Gacesa	F	Sr.	6-9	240
23	J.R. Cadot	G	Jr.	6-5	195
24	Thomas Montigel	G	Fr.	6-3	185
25	Greg Hill	G	Sr.	6-2	205
31	Marin Bavcevic	G	Jr.	6-0	175
32	Zach Huie	F	Jr.	6-4	200
33	Garlon Green	F	So.	6-7	210
34	Cheick Kone	C	Sn	6-10	240



UNLV Runnin' Rebels

Jan. 19, 2011 8:30 p.m. MT Las Vegas, Nev. Thomas & Mack Center (18,500) Moby Arena (8,745) Television: The Mtn.

Feb. 19, 2011 5 p.m. MT Fort Collins, Colo. Television: The Mtn.

Quick Facts

QUICK FACIS	
Location	Las Vegas, Nev.
Founded	1957
Enrollment	29,000
Nickname	Runnin' Rebels
Colors	
Arena (Capacity)	Thomas & Mack Center (18,500)
Conference	Mountain West Conference
President	Dr. Neal Smatresk
Director of Athletics	Jim Livengood
Head Coach	
Lon Kruger	Seventh Year (Kansas State, '75)
Record at UNLV	
Career Record	455-295 (24 Seasons)
Assistant Coaches	
Greg Gensing	Sixth Year
Steve Henson	Seventh Year
Lew Hill	Seventh Year
2009-10 Overall Record	25-9
2009-10 Conference Record (Finish)	11-5 (T-3rd)
Postseason	NCAA First Round
Final AP/USA Today Ranking	NR/NR
Letterwinners R/L	10/4
Series vs. Colorado State	UNLV leads, 31-8
Media Relations Contact	Andy Grossman
E-mail	andy.grossman@unlv.edu
Office Phone	702/895-3764
Fax	702/895-0989
Website	www.UNLVRebels.com

Roster

No.	Name	Pos.	Yr.	Ht.	Wt.
0	Oscar Bellfield	G	Jr.	6-2	185
1	Quintrell Thomas	F	So.	6-8	245
3	Anthony Marshall	G	So.	6-3	200
5	Derrick Jasper	G	Sr.	6-6	215
10	Tyler Norman	G	Sr.	6-0	190
11	Carlos Lopez	F	Fr.	6-11	215
12	Brice Massamba	F/C	Jr.	6-10	240
15	Mychal Martinez	F	Sr.	6-5	205
20	Karam Mashour	G/F	Fr.	6-6	200
22	Chace Stanback	G/F	Jr.	6-8	210
31	Justin Hawkins	G	So.	6-3	190
33	Tre'Von Willis	G	Sr.	6-4	195
44	Todd Hanni	G	Jr.	6-4	215

BYU Cougars



Jan. 22, 2011 7 p.m. MT Fort Collins, Colo. Moby Arena (8,745) Television: The Mtn. Feb. 23, 2011 6 p.m. MT Provo, Utah Marriott Center (22,700) Television: The Mtn.

....www.BYUCougars.com

Quick Facts

Location	Provo, Utah
Founded	1875
Enrollment	32,955
Nickname	Cougars
Colors	Blue and White
Arena (Capacity)	Marriott Center (22,700)
Conference	Mountain West Conference
President	Cecil O. samuelson
Director of Athletics	Tom Holmoe
Head Coach	
Dave Rose	Sixth Year (Houston, '83)
Record at BYU	127-40 (Five Seasons)
Career Record	Same
Associate Head Coach	
Dave Rice	Sixth Year
Assistant Coaches	
Terry Nashif	Fourth Year
Tim LaComb	First Year
2009-10 Overall Record	30-6
2009-10 Conference Record (Finish)	13-3 (2nd)
Postseason	
Final AP/USA Today Ranking	
Letterwinners R/L	10/5
Series vs. Colorado State	BYU leads, 88-46
Media Relations Contact	Kyle Chilton
E-mail	•
Office Phone	
Fax	

Website.

Host	er				
No.	Name	Pos.	Yr.	Ht.	Wt.
0	Brandon Davies	F	So.	6-9	235
1	Charles Abouo	G/F	Jr.	6-5	215
4	Jackson Emery	G	Sr.	6-3	190
12	Logan Magnusson	F	Sr.	6-6	210
13	Brock Zylstra	G/F	So.	6-6	210
14	Nick Martineau	G	So.	6-0	170
15	James Anderson	F/C	Jr.	6-10	240
20	Anson Winder	G	Fr.	6-3	195
21	Stephen Rogers	F	So.	6-8	195
31	Kyle Collinsworth	G	Fr.	6-6	210
32	Jimmer Fredette	G	Sr.	6-2	195
34	Noah Hartsock	F	Jr.	6-8	230
41	Chris Collinsworth	F	So.	6-9	235



Air Force Falcons

Jan. 26, 2011 6 p.m. MT Fort Collins, Colo. Moby Arena (8,745) Television: The Mtn. Feb. 26, 2011 4:30 p.m. MT Colorado Springs, Colo. Clune Arena (5,858) Television: The Mtn.

.....719/333-3798

Quick Facts	
Location	
Founded	1954
Enrollment	4,400
Nickname	Falcons
Colors	Blue and Silver
Arena (Capacity)	Clune Arena (5,858)
Conference	Mountain West Conference
Superintendent	Lt. Gen. Michael C. Gould
Director of Athletics	Dr. Hans Mueh
Head Coach	
Jeff Reynolds	Fourth Year (UNC Greensboro, '78)
Record at Air Force	36-56 (Three Seasons)
Career Record	118-90 (Seven Seasons)
Assistant Coaches	
Dave Pilipovich	Third Year
Steve Snell	Third Year
Rob Pryor	Fifth Year
2009-10 Overall Record	10-21
2009-10 Conference Record (Finish)	1-15 (9th)
Postseason	None
Final AP/USA Today Ranking	NR/NR
Letterwinners R/L	12/5
Series vs. Colorado State	CSU leads, 65-30
Media Relations Contact	Jerry Cross

Rost	er				
No.	Name	Pos.	Yr.	Ht.	Wt.
00	Chris Blake	F	Fr.	6-7	205
1	Scott Stucky	G	Jr.	6-3	185
5	Mike Fitzgerald	G/F	So.	6-6	195
10	Todd Fletcher	G	So.	6-2	180
13	Zach Bohannon	F	So.	6-8	205
14	Michael Lyons	G	So.	6-6	190
15	Taylor Stewart	G/F	Jr.	6-5	190
20	Tom Fow	F	Sr.	6-6	205
22	Sean Bowman	F	Fr.	6-7	195
23	Jamil Bailey	G	Fr.	6-4	200
24	Derek Brooks	F	Sr.	6-5	200
25	Kyle Green	G	So.	6-2	190
30	Adam Brakeville	F	So.	6-6	210
32	Shawn Hempsey	G	Jr.	6-2	180
34	Taylor Broekhuis	С	So.	6-10	210
35	Evan Washington	G	Sr.	6-4	190
44	Chase Kammerer	F	Fr.	6-8	220

E-mail jerry.cross@usafa.edu

......www.GoAirForceFalcons.com



Utah Runnin' Utes

March 2, 2011 7 p.m. MT Fort Collins, Colo. Moby Arena (8,745) Television: CBS College

Jan. 29, 2011 4 p.m. MT Salt Lake City, Utah Huntsman Center (15,000) Television: The Mtn.

Ouick Facts	
Quick Facts Location	
Founded	
Enrollment	
Nickname	
Colors	
Arena (Capacity)	
Conference	
President	
Director of Athletics	•
Head Coach	
Jim Boylen	Fourth Year (Maine, '87)
Record at Utah	,
Career Record	Same
Assistant Coaches	
Jeff Smith	Fourth Year
Barret Peery	Third Year
Stan Johnson	Third Year
2009-10 Overall Record	14-17
2009-10 Conference Record (Finish)	7-9 (T-5th)
Postseason	None
Final AP/USA Today Ranking	NR/NR
Letterwinners R/L	6/9
Series vs. Colorado State	Utah leads, 98-45
Media Relations Contact	Kyle Harris

.....kharris@huntsman.utah.edu

......www.UtahUtes.com

Roster							
No.	Name	Pos.	Yr.	Ht.	Wt.		
0	Chris Hines	G	So.	6-1	195		
1	Jay Watkins	F	Sr.	6-8	215		
2	Chris Kupets	G	Jr.	6-0	175		
3	Preston Guiot	G	Fr.	6-0	185		
5	Jace Tavita	G	Jr.	6-4	205		
10	Antonio DiMaria	W	Jr.	6-6	195		
11	Dominique Lee	G	Fr.	6-4	205		
13	Michael Hodgman	G	Fr.	6-1	175		
15	Josh Watkins	G	Jr.	6-0	200		
20	J.J. O'Brien	G/W	Fr.	6-7	215		
21	Will Clyburn	W	Jr.	6-7	200		
25	Josh Fuller	W	Fr.	6-7	210		
32	Shawn Glover	G/W	So.	6-7	195		
40	Seth Tippetts	F/C	Fr.	6-8	235		
41	Neal Monson	С	Fr.	6-10	220		
42	Jason Washburn	С	So.	7-0	230		
51	David Foster	С	Jr.	7-3	255		

Office Phone



San Diego State Aztecs

Feb. 2, 2011 7 p.m. MT Fort Collins, Colo. Moby Arena (8,745) Television: CBS College March 5, 2011 8 p.m. MT San Diego, Calif. Viejas Arena (12,414) Television: The Mtn.

Quick Facts

Location	San Diego, Calif.
Founded	1897
Enrollment	34,360
Nickname	Aztecs
Colors	Scarlet and Black
Arena (Capacity)	Viejas Arena at Aztec Bowl (12,414)
Conference	Mountain West Conference
President	Dr. Stephen Weber
Director of Athletics	Jim Sterk
Head Coach	
Steve Fisher	12th Year (Illinois State, '67)
Record at SDSU	198-149 (11 Seasons)
Career Record	382-231 (19 Seasons)
Assistant Head Coach	
Brian Dutcher	12th Year
Assistant Coaches	
Justin Hutson	Fifth Year
Mark Fisher	Ninth Year
2009-10 Overall Record	
2008-09 Conference Record (Finish)	11-5 (T-3rd)
Postseason	
Final AP/USA Today Ranking	
Letterwinners R/L	
Series vs. Colorado State	CSU leads, 35-29
Media Relations Contact	Mike May
E-mail	mmay@mail.sdsu.edu
Office Phone	619/594-5547
Fax	619/582-6541
Website	www.GoAztecs.com

Roster

.801/581-3771

1103161					
No.	Name	Pos.	Yr.	Ht.	Wt
0	Alec Williams	F	So.	6-6	24
3	LaBradford Franklin	G	Fr.	6-2	170
4	Malcolm Thomas	F	Sr.	6-9	220
5	Brian Carlwell	С	Sr.	6-11	300
10	Tim Shelton	F	Jr.	6-7	24
11	James Rahon	G	So.	6-5	205
15	Kawhi Leonard	F	So.	6-7	22
21	Jamaal Franklin	G	Fr.	6-5	18
22	Chase Tapley	G	So.	6-2	200
23	D.J. Gay	G	Sr.	6-0	170
32	Billy White	F	Sr.	6-8	23
42	Mehdi Cheriet	F	Sr.	6-9	22



2009-10 Season Review



herever Head Coach Tim Miles has coached, he has been able to successfully turn around the program. At Northern State University, he led a team that had never been to the Division II national tournament to five appearances in six seasons, including two championship games. At Mayville State, his first head coaching job, he turned around a program that went 4-44 in the two seasons prior, to two conference championships and two national tournaments in two seasons.

When Miles coached at Southwest Minnesota State, he transformed the second-most losing program in NCAA Division II basketball to a program that had four consecutive winning seasons, one conference championship and one appearance in the Division II Elite Eight, and was nationally ranked. And At North Dakota State, his final stop before arriving in Fort Collins, Miles led the Bison in the transition from Division II to Division I, beating two nationally ranked teams and having two 20-win seasons.

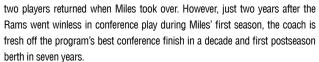
Three years ago, Miles inherited a team at Colorado State that was in shambles. The program hadn't had a winning conference record in eight seasons, and only











With the Mountain West Conference being as strong as it has ever been -- in 2010 it had the most teams ever represented at the NCAA tournament, four teams ranked or receiving votes throughout the year and one team ranked in the Top 10 at one point -- the Rams finished with their highest place since 2000-01, placing fifth with eight conference wins. The four teams that finished above Colorado State were all represented at the NCAA tournament, while the Rams got a taste of postseason action in the College Basketball Invitational.

Overall, the Rams finished the season 16-16, totaling their wins from the prior two seasons combined. The success can be attributed greatly to the hostile environment of Moby Arena, where the Rams went 11-4, including winning their first eight of the season.



Among those home wins were key victories against San Francisco, Denver and Colorado, three teams they lost to in 2008-09, but beat by an average of 12 points this past year.

However, the Rams also saw success on the road, something that hasn't been seen in recent history.

In November, Colorado State began the season by competing in the Basketball Travelers Tip-Off tournament in Eugene, Ore., going 2-1 before bowing out in the championship game to host Oregon. The Rams have now advanced to the championship game of mid-season tournaments in four consecutive seasons, and have gone 9-2 during that span.

The Rams also won three road conference games (Wyoming, Air Force and Utah), the most since equaling that number during the 1999-2000 season.

The success, both on the road and at home, led to the program's best record since 2006-07, when the Rams finished 17-13. Even more impressive is the

[70]

2009-10 Results

fact that the team was able to have success despite losing three of its top offensive players from the 2008-09 season in Marcus Walker and Willis Gardner due to graduation, and sophomore Jesse Carr to injury.

Several key juniors took leadership of the team, and a strong freshman class gave the Rams the extra boost they needed to excel.

The junior class averaged 36.2 points a contest last year, and was led by a trio of Travis Franklin (10.5 points per game, 51.8 percent shooting, 16 double-digit scoring games), Adam Nigon (8.7 points per game, team-hightying 59 three-pointers, team-best 43 steals) and Andy Ogide (second-team all-conference and all-district selection, 11.7 points per game, team-best 6.5 rebounds per game, 21 games with double-digit scoring, four double-doubles).

Newcomer Dorian Green, however, led all players with 11.8 points per game. He started all 32 games for the Rams, a CSU freshman record, and finished third in scoring average among CSU freshmen all-time. Green scored in double figures 16 times, led the team in minutes played (35.0 per game), tied for the team lead with 59 made three-pointers, ranked fifth in the MWC with a 38.8 three-point percentage and was ninth in CSU annals with a free-throw percentage of 83.2.

Pierce Hornung and Greg Smith served as Green's side-kicks, also contributing in their first year of collegiate basketball. Hornung appeared in all 32 games and held the third-best rebounding average on the team (4.2). He blocked a team-high-tying 12 shots and became the first Ram in more than two years to record 15 or more rebounds in a game with 17 against San Francisco on Nov. 29. Smith, who originally was expected to redshirt, averaged 7.1 points per game and was one of four players to record 100 or more rebounds with 107.

With all of the milestones obtained, in addition to the influx of young talent returning in a Rams uniform in 2010-11, Miles knows that Colorado State is another program with enough talent and potential to turn around into success.

RECORD:	OVERALL	HOME	AWAY	NEUTRAL
ALL GAMES	16-16	11-4	3-11	2-1
CONFERENCE	7-9	4-4	3-5	0-0
NON-CONFERENCE	9-7	7-0	0-6	2-1

11/13/09 ^vs UC Davis W 91-73 6872 (24)OGIDE, Andy (7)OGIDE, Andy 11/14/09 ^vs Winston-Salem State W 57-40 6748 (13)MCFARLAND, Andre (9)FRANKLIN, Travis 11/15/09 ^at Oregon 55-68 L 6769 (17)OGIDE, Andy (8)FRANKLIN, Travis 11/20/09 at Indiana State 60-65 L 4308 (18)GREEN, Dorian (7)OGIDE, Andy 11/24/09 MAYVILLE STATE W 79-42 1969 (17)GREEN, Dorian (8)OGIDE, Andy 11/29/09 SAN FRANCISCO Wo2 91-75 2203 (24)FRANKLIN, Travis (17)HORNUNG, Pierce 12/01/09 at Northern Colorado 63-70 L 3192 (13)GREEN, Dorian (10)FRANKLIN, Travis
11/15/09 ^at Oregon 55-68 L 6769 (17)OGIDE, Andy (8)FRANKLIN, Travis 11/20/09 at Indiana State 60-65 L 4308 (18)GREEN, Dorian (7)OGIDE, Andy 11/24/09 MAYVILLE STATE W 79-42 1969 (17)GREEN, Dorian (8)OGIDE, Andy 11/29/09 SAN FRANCISCO Wo2 91-75 2203 (24)FRANKLIN, Travis (17)HORNUNG, Pierce 12/01/09 at Northern Colorado 63-70 L 3192 (13)GREEN, Dorian (10)FRANKLIN, Travis
11/20/09 at Indiana State 60-65 L 4308 (18)GREEN, Dorian (7)OGIDE, Andy (7)HORNUNG, Pierce (7)HORNUNG, Pierce (7)HORNUNG, Pierce (7)HORNUNG, Pierce (7)HORNUNG, Pierce (8)OGIDE, Andy (8)
(7)HORNUNG, Pierce 11/24/09 MAYVILLE STATE W 79-42 1969 (17)GREEN, Dorian (8)OGIDE, Andy 11/29/09 SAN FRANCISCO Wo2 91-75 2203 (24)FRANKLIN, Travis (17)HORNUNG, Pierce 12/01/09 at Northern Colorado 63-70 L 3192 (13)GREEN, Dorian (10)FRANKLIN, Travis
11/24/09 MAYVILLE STATE W 79-42 1969 (17)GREEN, Dorian (8)OGIDE, Andy 11/29/09 SAN FRANCISCO Wo2 91-75 2203 (24)FRANKLIN, Travis (17)HORNUNG, Pierce 12/01/09 at Northern Colorado 63-70 L 3192 (13)GREEN, Dorian (10)FRANKLIN, Travis
11/29/09 SAN FRANCISCO Wo2 91-75 2203 (24)FRANKLIN, Travis (17)HORNUNG, Pierce 12/01/09 at Northern Colorado 63-70 L 3192 (13)GREEN, Dorian (10)FRANKLIN, Travis
12/01/09 at Northern Colorado 63-70 L 3192 (13)GREEN, Dorian (10)FRANKLIN, Travis
10.000 (1.
12/05/09 DENVER W 64-59 2569 (14)NIGON, Adam (6)OGIDE, Andy
12/10/09 COLORADO W 77-62 5293 (22)FRANKLIN, Travis (10)FRANKLIN, Travis
12/12/09 MONTANA W 62-61 2498 (18) GREEN, Dorian (8) HORNUNG, Pierce
12/20/09 NORTHERN ARIZONA W 64-56 2419 (22)FRANKLIN, Travis (10)SMITH, Greg
12/22/09 at UCLA 63-75 L 6755 (14)OGIDE, Andy (6)OGIDE, Andy
12/28/09 at Fresno State 50-73 L 7425 (12)GREEN, Dorian (7)BOCAR BA, Mame
12/31/09 YALE W 93-71 2498 (17)FRANKLIN, Travis (8)OGIDE, Andy
01/06/10 *at Wyoming W 83-73 4397 (22)OGIDE, Andy (6)OGIDE, Andy
(6)HORNUNG, Pierce
01/09/10 *AIR FORCE W 70-48 3207 (13)OGIDE, Andy (6)HORNUNG, Pierce
01/16/10 *at BYU 47-91 L 20155 (13)SMITH, Greg (6)OGIDE, Andy
01/20/10 *UNLV 72-80 L 4353 (20)GREEN, Dorian (9)FRANKLIN, Travis
01/23/10 *at New Mexico 64-82 L 13707 (13)SMITH, Greg (7)SMITH, Greg
(13)GREEN, Dorian
01/27/10 *TCU W 63-57 2910 (15)SMITH, Greg (10)OGIDE, Andy
01/30/10 *SAN DIEGO STATE 52-64 L 3809 (13)OGIDE, Andy (7)HORNUNG, Pierce
(7)FRANKLIN, Travis
02/03/10 *at Utah W 65-50 8110 (14)OGIDE, Andy (9)OGIDE, Andy
02/06/10 *WYOMING W 80-64 5277 (20)FRANKLIN, Travis (11)OGIDE, Andy
02/09/10 *at Air Force W 51-47 1709 (12)OGIDE, Andy (9)SMITH, Greg
02/17/10 *BYU 70-92 L 3738 (14)FRANKLIN, Travis (7)FRANKLIN, Travis
02/20/10 *at UNLV 39-70 L 13626 (8)OGIDE, Andy (12)OGIDE, Andy
02/23/10 *NEW MEXICO 66-72 L 4303 (23)NIGON, Adam (6)OGIDE, Andy
(6)FRANKLIN, Travis
02/27/10 *at TCU 67-73 L 4887 (19)OGIDE, Andy (15)OGIDE, Andy
03/03/10 *at San Diego State 55-68 L 8043 (18)OGIDE, Andy (9)OGIDE, Andy
03/06/10 *UTAH W 76-67 3832 (16)FRANKLIN, Travis (7)OGIDE, Andy
03/11/10 vs San Diego State 71-72 L 11031 (18)NIGON, Adam (7)FRANKLIN, Travis
03/17/10 at Morehead State 60-74 L 1612 (13)NIGON, Adam (7)OGIDE, Andy
(13)OGIDE, Andy

Colorado State University Basketball [71]

2009-10 Season Stats



RECORD:	OVERALL	HOME	AWAY	NEUTRAL
ALL GAMES	16-16	11-4	3-11	2-1
CONFERENCE	7-9	4-4	3-5	0-0
NON-CONFERENCE	9-7	7-0	0-6	2-1

					Total		3-Poir	nt	F-Thro	w		Rebou	ınds									
##	Player	gp-gs	min	avg	fg-fga	fg%	3fg-fga	3fg%	ft-fta	ft%	off	def	tot	avg	pf	dq	a	to	blk	stl	pts	avg
22	GREEN, Dorian	32-32	1120	35.0	104-291	.357	59-152	.388	109-131	.832	11	67	78	2.4	82	2	80	74	9	29	376	11.8
	Conference-Only	16-16	566	35.4	44-124	.355	26-66	.394	46-54	.852	3	29	32	2.0	38	1	37	25	3	11	160	10.0
32	OGIDE, Andy	32-30	802	25.1	150-275	.545	1-5	.200	74-102	.725	61	147	208	6.5	84	4	31	67	12	26	375	11.7
	Conference-Only	16-15	411	25.7	78-140	.557	1-3	.333	39-49	.796	34	81	115	7.2	44	1	15	32	4	14	196	12.3
01	FRANKLIN, Travis	32-31	824	25.8	102-197	.518	0-0	.000	133-244	.545	68	93	161	5.0	81	2	42	72	9	35	337	10.5
	Conference-Only	16-16	412	25.8	44-95	.463	0-0	.000	63-130	.485	26	48	74	4.6	44	2	26	43	4	16	151	9.4
12	NIGON, Adam	32-32	886	27.7	92-229	.402	59-153	.386	36-53	.679	14	78	92	2.9	75	1	54	62	9	43	279	8.7
	Conference-Only	16-16	426	26.6	43-120	.358	29-83	.349	19-26	.731	8	38	46	2.9	35	0	26	26	6	18	134	8.4
44	SMITH, Greg	28-0	508	18.1	62-168	.369	10-43	.233	64-86	.744	20	87	107	3.8	62	0	34	58	9	14	198	7.1
	Conference-Only	16-0	323	20.2	40-108	.370	6-27	.222	41-53	.774	10	59	69	4.3	39	0	20	31	5	3	127	7.9
10	BUSCH, Travis	25-14	466	18.6	50-125	.400	1-7	.143	39-56	.696	23	33	56	2.2	33	0	20	24	2	17	140	5.6
	Conference-Only	16-12	299	18.7	38-86	.442	1-4	.250	29-39	.744	15	21	36	2.3	27	0	13	20	2	11	106	6.6
13	MCFARLAND, Andre	23-3	333	14.5	40-99	.404	30-74	.405	11-13	.846	9	22	31	1.3	18	0	7	16	1	5	121	5.3
	Conference-Only	11-0	101	9.2	9-29	.310	8-24	.333	2-2	1.000	2	6	8	0.7	4	0	2	5	0	2	28	2.5
11	CARR, Jesse	4-0	36	9.0	4-11	.364	2-6	.333	5-8	.625	0	6	6	1.5	3	0	3	8	0	5	15	3.8
	Conference-Only	0-0	0	0.0	0-0	.000	0-0	.000	0-0	.000	0	0	0	0.0	0	0	0	0	0	0	0	0.0
00	BOCAR BA, Mame	31-1	313	10.1	32-55	.582	0-0	.000	20-32	.625	29	45	74	2.4	46	2	5	20	9	3	84	2.7
	Conference-Only	16-0	147	9.2	17-25	.680	0-0	.000	7-13	.538	9	18	27	1.7	26	2	1	7	5	2	41	2.6
04	HORNUNG, Pierce	32-10	648	20.3	36-68	.529	2-9	.222	9-17	.529	57	76	133	4.2	110	9	42	30	12	32	83	2.6
	Conference-Only	16-5	311	19.4	19-36	.528	1-8	.125	1-4	.250	27	29	56	3.5	51	4	15	16	7	14	40	2.5
15	ANNESE, Mike	20-0	103	5.2	10-29	.345	6-15	.400	20-25	.800	1	9	10	0.5	12	0	6	13	1	4	46	2.3
	Conference-Only	11-0	59	5.4	5-17	.294	4-11	.364	9-11	.818	1	4	5	0.5	5	0	4	5	1	2	23	2.1
20	PERRY, Harvey	20-4	218	10.9	10-51	.196	4-23	.174	11-16	.688	5	24	29	1.5	39	2	8	20	5	9	35	1.8
	Conference-Only	14-0	108	7.7	3-21	.143	1-9	.111	1-2	.500	2	10	12	0.9	21	1	3	8	4	4	8	0.6
40	DUNN, Arin	22-3	179	8.1	10-34	.294	2-13	.154	4-8	.500	0	18	18	8.0	11	0	8	9	0	9	26	1.2
	Conference-Only	8-0	32	4.0	3-10	.300	0-5	.000	0-0	.000	0	5	5	0.6	2	0	3	2	0	2	6	0.8
05	DEL BENE, Johnny	6-0	14	2.3	2-4	.500	1-2	.500	0-0	.000	0	1	1	0.2	0	0	0	0	0	0	5	0.8
	Conference-Only	3-0	5	1.7	0-2	.000	0-1	.000	0-0	.000	0	1	1	0.3	0	0	0	0	0	0	0	0.0
	Team										56	45	101		2			13				
	Team										28	27	55					7				
	Total	32	6450		704-1636	.430	177-502	.353	535-791	.676	354	751	1105	34.5	658	22	340	486	78	231	2120	66.2
	Conference-Only	16	3200		343-813	.422	77-241	.320	257-383	.671	165	376	541	33.8	336	11	165	227	41	99	1020	63.8
	Opponents	32	6450		703-1627	.432	205-582	.352	523-770	.679	305	723	1028	32.1	666	20	386	465	119	220	2134	66.7
	Conference-Only	16	3200		361-818	.441	110-295	.373	266-391	.680	154	377	531	33.2	318	5	193	219	61	104	1098	68.6

UC Davis vs Colorado State 11/13/09 4:35 p.m. at Eugene, Ore. (McArthur Court)

			Total	3-Ptr		Re	boun	ds							
##	Player		FG-FGA	FG-FGA	FT-FTA	Off	Def	Tot	PF	TP	Α	TO	Blk	Stl	Min
10	Malik, Adam	f	1-4	0-3	0-0	1	1	2	5	2	3	0	1	0	29
22	Harden, Joe	f	4-11	1-3	5-8	4	7	11	3	14	- 1	2	0	1	32
41	Calegari, Dominic	С	6-9	0-1	0-3	1	4	5	5	12	0	5	0	2	18
11	Payne, Mark	g	8-14	1-2	2-2	2	3	5	2	19	7	- 1	1	2	35
13	Welch, Julian	g	1-4	1-3	2-2	0	- 1	1	3	5	0	2	0	0	17
01	Lowenthal, Todd		1-1	0-0	0-0	1	- 1	2	0	2	0	2	0	2	8
05	Silva, Ryan		0-0	0-0	0-0	0	0	0	0	0	0	- 1	0	0	2
24	Howley, Ryan		2-5	0-1	0-1	2	2	4	1	4	- 1	0	0	0	16
30	Floyd, Jelani		1-5	0-4	0-0	2	2	4	2	2	0	- 1	0	0	12
32	Sypkens, Ryan		2-6	2-5	5-6	1	0	- 1	1	11	- 1	- 1	0	0	20
44	Medlock, DeAndre		1-3	0-0	0-1	1	0	1	1	2	- 1	- 1	0	0	11
	Team					1	0	1	1						
	Totals		27-62	5-22	14-23	16	21	37	24	73	14	16	2	7	200

FG % 1st Half: 15-28 53.6% 2nd half: 2-34 35.3% Game: 27-62 43.5% 3FG % 1st Half: 3-8 37.5% 2nd half: 2-14 14.3% Game: 5-22 22.7% FT % 1st Half: 9-14 64.3% 2nd half: 5-9 55.6% Game: 14-23 60.9%

Total 3-Ptr

Colorado State 91 • 1-0

			i Otal	J-1 ti		110	DOUL	us							
00	Player		FG-FGA	FG-FGA	FT-FTA	Off	Def	Tot	PF	TP	Α	TO	Blk	Stl	Min
01	FRANKLIN, Travis	f	1-3	0-0	5-8	2	3	5	4	7	1	0	0	3	19
20	PERRY, Harvey	f	3-7	2-4	2-5	0	2	2	4	10	4	4	0	2	23
32	OGIDE, Andy	С	10-13	0-0	4-5	2	5	7	0	24	0	- 1	0	1	32
12	NIGON, Adam	9	4-7	3-6	0-0	0	4	4	3	11	2	2	0	3	31
22	GREEN, Dorian	9 l	4-12	3-6	5-7	2	4	6	2	16	5	3	0	0	34
00	BOCAR BA, Mame	П	0-0	0-0	0-0	0	0	0	2	0	0	0	0	0	4
04	HORNUNG, Pierce		0-0	0-0	0-0	0	2	2	3	0	4	- 1	0	3	23
13	MCFARLAND, Andre	П	7-10	6-9	0-1	0	- 1	- 1	1	20	1	- 1	0	0	23
15	ANNESE, Mike		0-0	0-0	3-4	0	0	0	0	3	- 1	0	0	0	4
40	DUNN, Arin	1	0-0	0-0	0-0	0	0	0	1	0	0	0	0	0	7
	Team					2	2	4							
	Totals	Т	29-52	14-25	19-30	8	23	31	20	91	18	12	0	12	200

FG % 1st Half: 16-27 59.3% 2nd half: 13-25 52.0% Game: 29-52 55.8% 3FG % 1st Half: 9-14 64.3% 2nd half: 5-11 45.5% Game: 14-25 56.0% FT % 1st Half: 7-10 70.0% 2nd half: 12-20 60.0% Game: 19-30 63.3%

Officials: Bobby McRoy, Glen Mayberry, J.T. Orr Technical fouls: UC Davis-TEAM. Colorado State-None. Attendance: 6872 BTI TIP-OFF TOURNAMENT GAME 1

Score by periods	1st	2nd	Total		In	Off	2nd	Fast	
UC Davis	42	31	73	Points	Paint	T/O	Chance	Break	Bench
Colorado State	48	43	91	UCD	44 20	14	4	0	21

Colorado State vs Winston-Salem State 11/14/09 4:15 p.m. at Eugene, Ore. (McArthur Court)

Colorado State 57 • 2-0

			Total	3-Ptr		Re	boun	ds							
nn	Player		FG-FGA	FG-FGA	FT-FTA	Off	Def	Tot	PF	TP	Α	TO	Blk	Stl	Min
01	FRANKLIN, Travis	f	1-3	0-0	5-7	5	4	9	3	7	0	4	0	2	29
20	PERRY, Harvey	f	1-7	0-3	4-5	1	4	5	2	6	- 1	2	1	1	27
32	OGIDE, Andy	С	3-7	0-0	2-2	1	5	6	5	8	0	1	0	0	22
12	NIGON, Adam	g	4-8	2-4	1-3	0	6	6	2	11	0	4	0	0	31
22	GREEN, Dorian	g	2-10	0-4	4-4	1	6	7	2	8	4	5	0	2	33
00	BOCAR BA, Mame		0-2	0-0	0-0	1	1	2	2	0	0	1	0	0	9
04	HORNUNG, Pierce		0-0	0-0	0-0	0	2	2	5	0	1	0	2	1	17
13	MCFARLAND, Andre		5-11	3-6	0-0	2	2	4	1	13	0	0	0	0	25
15	ANNESE, Mike		0-0	0-0	4-4	0	1	1	1	4	0	0	0	0	4
40	DUNN, Arin		0-0	0-0	0-0	0	- 1	1	0	0	0	2	0	0	3
	Team					3	2	5							
	Totals		16-48	5-17	20-25	14	34	48	23	57	6	19	3	6	200
	FG % 1st Half: 6-22 27.3% FG % 1st Half: 2-8 25.0% FT % 1st Half: 8-9 88.9%	2r	d half: 3	-26 38. -9 33. -16 75.	3% Gar	ne:	16-48 5-17 20-25	2	3.3% 9.4% 0.0%						Deadball Sebounds 2,2

Winston-Salem State 40 • 0-2

			Total	3-Ptr		Re	boun	ds							
nn	Player		FG-FGA	FG-FGA	FT-FTA	Off	Def	Tot	PF	TP	Α	ТО	Blk	Stl	Min
05	CARTER,Shelton	f	5-10	2-4	2-4	2	6	8	1	14	0	4	0	1	33
42	ALCIUS,McIntoche	f	3-8	1-2	2-7	2	5	7	3	9	0	3	2	2	29
44	MORRIS,Corey	С	2-3	0-0	1-4	1	0	- 1	3	5	0	3	0	0	17
03	FISHER,Brian	g	1-10	1-6	0-0	0	- 1	- 1	2	3	2	2	0	1	34
11	JACKSON, Andrew	g	0-6	0-3	2-2	1	3	4	3	2	- 1	0	0	0	19
01	MONGER,Lamar		1-5	0-2	0-0	0	2	2	2	2	0	- 1	0	0	24
02	WELLS, Marcus		1-3	0-2	2-5	0	0	0	3	4	3	0	0	0	14
12	KENNINGS, Tate		0-1	0-1	0-1	0	- 1	- 1	2	0	0	2	0	0	9
20	PLATT,Stephon		0-0	0-0	0-0	0	- 1	1	2	0	0	0	0	0	1
24	DAVIS,Paul		0-3	0-0	1-2	3	2	5	2	1	0	0	2	2	20
	Team					1	0	- 1							
	Totals		13-49	4-20	10-25	10	21	31	23	40	6	15	4	6	200

FG % 1st Half: 9-25 36.0% 2nd half: 4-24 16.7% Game: 13-49 26.5% 3FG % 1st Half: 4-11 36.4% 2nd half: 0-9 0.0% Game: 4-20 20.0% FT % 1st Half: 6-16 37.5% 2nd half: 4-9 44.4% Game: 10-25 40.0% Deadball Rebounds

Officials: Michael Reed, Glen Mayberry, J.T. Orr Technical fouls: Colorado State-None. Winston-Salem State-None. Attendance: 6748
BTI TIP-OFF TOURNAMENT GAME 4

Score by periods	1st	2nd	Total
Colorado State	22	35	57
Winston-Salem State	28	12	40

Off 2nd Fast T/O Chance Break Bench 12 11 2 17 17 5 4 7

Mame Bocar Ba

Colorado State vs Oregon 11/15/09 3:36 p.m. at Eugene, Ore. (McArthur Court)

Colorado State 55 • 2-1

		Total	3-PII		. ne	boun	us .							
na	Player	FG-FGA	FG-FGA	FT-FTA	Off	Def	Tot	PF	TP	Α	TO	Blk	Stl	Min
01	FRANKLIN, Travis	3-10	0-0	2-3	4	4	8	3	8	0	3	2	1	28
20	PERRY, Harvey	2-7	0-2	0-0	1	1	2	3	4	0	2	0	0	25
32	OGIDE, Andy	8-14	0-0	1-2	3	3	6	5	17	0	2	0	0	29
12	NIGON, Adam	1-4	1-3	0-0	0	0	0	2	3	5	5	0	0	30
22	GREEN, Dorian	4-13	2-8	2-2	0	4	4	2	12	1	7	1	1	39
04	HORNUNG, Pierce	1-3	0-0	0-0	3	3	6	4	2	2	0	0	1	20
13	MCFARLAND, Andre	2-6	2-4	2-3	1	3	4	0	8	0	0	0	1	28
15	ANNESE, Mike	0-1	0-0	1-2	0	0	0	0	1	0	0	0	0	1
	Team				1	0	1	1						
	Totals	21-58	5-17	8-12	13	18	31	20	55	8	19	3	4	200

FG % 1st Half: 11-24 45.8% 2nd half: 10-34 29.4% Game: 21-58 36.2% 3FG % 1st Half: 1-4 25.0% 2nd half: 4-13 30.8% Game: 5-17 29.4% FT % 1st Half: 4-6 66.7% 2nd half: 4-6 66.7% Game: 8-12 66.7%

Oregon 68 • 3-0

			Total	3-Ptr		Re	boun	ds							
na	Player		FG-FGA	FG-FGA	FT-FTA	Off	Def	Tot	PF	TP	Α	TO	Blk	Stl	Min
24	LeKendric Longmire	f	5-8	0-1	1-2	3	1	4	3	11	0	1	1	1	27
34	Joevan Catron	f	1-4	0-1	8-10	2	7	9	3	10	0	2	1	1	30
33	Michael Dunigan	С	0-2	0-0	0-0	0	3	3	3	0	0	1	2	2	10
12	Tajuan Porter	g	8-17	5-10	2-2	0	1	1	2	23	3	3	0	3	28
32	Teondre Williams	g	4-7	1-2	2-3	0	3	3	1	11	4	2	0	0	26
03	Garrett Sim		1-1	1-1	0-0	0	1	1	1	3	0	0	0	0	15
11	Malcolm Armstead		3-7	0-2	2-4	1	2	3	1	8	2	1	0	0	27
14	Matthew Humphrey		0-2	0-2	0-0	0	0	0	0	0	0	- 1	0	0	4
21	Jamil Wilson		1-5	0-1	0-0	4	5	9	3	2	0	4	2	0	23
23	Jeremy Jacob		0-0	0-0	0-0	0	0	0	1	0	0	0	0	0	6
25	E.J. Singler		0-0	0-0	0-0	0	0	0	2	0	0	0	- 1	0	4
	Team					1	3	4							
	Totals		23-53	7-20	15-21	11	26	37	20	68	9	15	7	7	200
	FG % 1st Half: 12-25 48.0%			-28 39.3			23-53		3.4%						Deadball
	FG % 1st Half: 5-12 41.7%			2-8 25.0			7-20		5.0%					R	ebounds 5.2
	FT % 1st Half: 7-10 70.0%	2r	nd half: 8-	-11 72.	7% Gar	ne:	15-21	- /	1.4%						3,2

Officials: Michael Greenstein, Glen Mayberry, J.T. Orr Technical fouls: Colorado State-TEAM. Oregon-None. Attendance: 6769

Score by periods	1st	2nd	Total
Colorado State	27	28	55
Oregon	36	32	68

Colorado State vs Indiana State 11-20-09 7:05 pm (ET) at Hulman Center (Terre Haute, Ind.)

Colorado State 60 • 2-2

		Total	3-Ptr		Re	boun	ds							
aa	Player	FG-FGA	FG-FGA	FT-FTA	Off	Def	Tot	PF	TP	Α	то	Blk	Stl	Min
01	FRANKLIN, Travis f	1-1	0-0	4-9	- 1	- 1	2	4	6	0	1	0	1	20
32	OGIDE, Andy f	5-12	0-2	2-4	2	5	7	2	12	2	6	0	1	32
12	NIGON, Adam g	1-6	0-2	2-2	2	0	2	1	4	1	1	0	0	30
20	PERRY, Harvey g	1-7	1-4	2-2	- 1	3	4	5	5	0	1	0	2	24
22	GREEN, Dorian g	5-12	2-5	6-8	0	3	3	4	18	4	4	0	1	36
00	BOCAR BA, Mame	0-0	0-0	0-0	0	- 1	- 1	0	0	0	1	0	0	6
04	HORNUNG, Pierce	1-1	0-0	0-0	- 1	6	7	2	2	1	1	0	1	20
13	MCFARLAND, Andre	4-8	3-5	0-0	0	2	2	2	11	0	0	0	0	23
15	ANNESE, Mike	0-0	0-0	0-0	0	0	0	1	0	0	0	0	0	4
40	DUNN, Arin	1-1	0-0	0-0	0	0	0	0	2	0	0	0	1	5
	Team				2	2	4				2			
	Totals	19-48	6-18	16-25	9	23	32	21	60	8	17	0	7	200
	FG % 1et Half: 11.20 55.0% 2	nd half: 8	.28 28	5% Gar	mo-	10.48	3	0.6%						Daarlhall

FG % 1st Half: 11-20 55.0% 2nd half: 8-28 28.6% Game: 19-48 39.6% \$FG % 1st Half: 5-11 45.5% 2nd half: 1-7 14.3% Game: 6-18 33.3% FT % 1st Half: 2-4 50.0% 2nd half: 14-21 66.7% Game: 16-25 64.0%

Indiana State 65 • 3-1

		Total	3-Ptr											
00	Player	FG-FGA	FG-FGA	FT-FTA	Off	Def	Tot	PF	TP	Α	TO	Blk	Stl	Min
34	Richard, Carl f	1-4	1-2	0-0	0	2	2	2	3	0	0	0	0	12
00	Leitnaker, Brant	1-1	0-0	2-2	1	- 1	2	0	4	1	1	1	1	20
03	Reed, Rashad	1-4	0-3	0-0	0	2	2	5	2	2	1	1	- 1	33
23	Marshall, Harry g	4-9	0-3	7-10	0	6	6	2	15	1	2	0	0	35
44	Kelly, Jake	2-6	1-1	8-11	0	5	5	2	13	1	2	1	2	29
01	Doluony, Koang	0-1	0-1	0-0	0	0	0	0	0	0	0	0	0	7
05	Crawford, Josh	0-1	0-0	0-0	0	0	0	0	0	0	0	0	0	5
20	Lathan, Dwayne	6-11	0-2	6-8	4	5	9	3	18	2	7	1	-1	24
21	Martin, Isiah	2-2	0-0	0-0	1	2	3	5	4	0	0	1	0	13
24	Printy, Jordan	1-3	1-3	0-1	0	3	3	2	3	2	0	0	-1	18
32	Carter, Aaron	1-1	1-1	0-0	0	0	0	0	3	0	0	0	0	4
	Team				0	2	2							
	Totals	19-43	4-16	23-32	6	28	34	21	65	9	13	5	6	200

FG % 1st Half: 9-21 42.9% 2nd half: 10-22 45.5% Game: 19-43 44.2% 3FG % 1st Half: 3-11 27.3% 2nd half: 1-5 20.0% Game: 4-16 25.0% FT % 1st Half: 8-8 100.0% 2nd half: 15-24 62.5% Game: 23-32 71.9%

1st 2nd Total 29 31 60 29 36 65 Score by periods Colorado State Indiana State

Mayville State vs Colorado State 11/24/09 7:05 p.m. at Fort Collins, Colo. (Moby Arena)

Mayville State 42 • 4-4

	may mo outo 42 44														
			Total	3-Ptr		Re	boun	ds							
##	Player		FG-FGA	FG-FGA	FT-FTA	Off	Def	Tot	PF	TP	Α	TO	Blk	Stl	Mir
23	McNEAL, Alfonzo	f	2-12	2-8	4-6	0	4	4	3	10	1	3	1	1	30
30	AMAN, Ross	f	2-5	1-1	0-0	4	4	8	5	5	0	2	0	2	29
24	CARSON, Marcus	g	7-12	2-4	0-2	2	2	4	1	16	2	2	0	1	31
32		g	1-6	0-2	0-0	0	4	4	3	2	3	5	0	1	27
33		g	1-6	1-6	0-0	- 1	0	1	0	3	2	1	0	0	25
01	HARRIS, Christian		0-0	0-0	0-0	- 1	0	-1	0	0	0	0	0	0	- 1
03	COAUETTE, Cody		0-0	0-0	0-0	0	0	0	0	0	0	0	0	0	- 1
04	GIBSON, Dalonte		1-4	0-1	0-0	- 1	0	-1	2	2	2	0	0	1	12
05	SLEZAK, David		1-5	0-0	0-0	0	4	4	3	2	1	3	0	2	22
20	MERCER, Jay		0-1	0-1	0-0	0	0	0	0	0	0	0	0	0	- 1
21	BEARSTAIL, Jarvis		0-1	0-0	0-0	0	0	0	0	0	0	0	0	0	5
22	MILLER, Davon		0-1	0-1	0-0	0	0	0	0	0	0	0	0	0	- 1
34	KRINGLEN, Dominic		1-3	0-0	0-0	0	0	0	2	2	0	0	0	0	15
	Team					1	2	3				1			
	Totals		16-56	6-24	4-8	10	20	30	19	42	11	17	1	8	200

FG % 1st Half: 5-24 20.8% 2nd half: 11-32 34.4% Game: 16-56 28.6% 3FG % 1st Half: 3-10 30.0% 2nd half: 3-14 21.4% Game: 6-24 25.0% FT% 1st Half: 6-0 0.0% 2nd half: 4-8 50.0% Game: 4-8 50.0%

Colorado State 79 • 3-2

		Total	3-Ptr		Re	boun	ds							
##	Player	FG-FGA	FG-FGA	FT-FTA	Off	Def	Tot	PF	TP	Α	TO	Blk	Stl	Mir
01	FRANKLIN, Travis f	4-7	0-0	1-5	1	3	4	1	9	1	2	0	1	19
13	MCFARLAND, Andre f	1-4	1-4	0-0	0	2	2	1	3	- 1	1	0	0	2
32	OGIDE, Andy f	6-12	0-0	1-2	2	6	8	0	13	2	1	1	1	2
12	NIGON, Adam g	1-3	0-2	0-0	- 1	- 1	2	1	2	0	1	0	2	20
22	GREEN, Dorian g	5-8	3-3	4-4	0	2	2	2	17	2	2	0	4	29
00	BOCAR BA, Mame	2-2	0-0	1-2	4	- 1	5	0	5	2	1	1	0	19
04	HORNUNG, Pierce	2-4	0-0	0-2	1	3	4	2	4	- 1	1	0	0	19
05	DEL BENE, Johnny	1-1	0-0	0-0	0	0	0	0	2	0	0	0	0	6
15	ANNESE, Mike	3-5	2-3	0-0	0	3	3	1	8	0	3	0	1	9
40	DUNN, Arin	2-4	1-2	1-4	0	4	4	1	6	- 1	1	0	1	20
44	SMITH, Greg	3-6	0-2	4-5	2	4	6	2	10	2	2	2	3	- 16
	Team				1	3	4							
	Totals	30-56	7-16	12-24	12	32	44	11	79	12	15	4	13	200

FG % 1st Half: 12-24 50.0% 2nd half: 18-32 56.3% Game: 30-56 53.6% 3FG % 1st Half: 4-7 57.1% 2nd half: 3-9 33.3% Game: 7-16 43.8% FT % 1st Half: 7-10 70.0% 2nd half: 5-14 35.7% Game: 12-24 50.0%

Score by periods	1st	2nd	Total
Mayville State	13	29	42
Colorado Stato	35	44	70

Jesse Carr



San Francisco vs Colorado State 11/29/09 2 p.m. at Fort Collins, Colo. (Moby Arena)

San Francisco 75 • 2-4

			Total	3-Ptr		Re	boun	ds							
na	Player		FG-FGA	FG-FGA	FT-FTA	Off	Def	Tot	PF	TP	Α	TO	Blk	Stl	Min
22	BLACKWELL, Perris	f	0-5	0-0	5-8	2	4	6	5	5	4	3	0	2	30
32	CALOIARO, Angelo	f	2-4	1-2	1-2	2	- 1	3	3	6	2	- 1	0	0	32
33	LOWHORN, Dior	f	5-11	1-3	10-10	2	5	7	5	21	1	1	0	0	37
01	VAUGHN, Kwame	g	2-7	0-2	2-2	1	2	3	5	6	1	5	1	0	27
11	BRYANT, Dontae	g	2-11	1-6	3-4	2	3	5	1	8	2	3	0	1	41
12	BRUHA, Tomas		1-1	0-0	0-0	0	0	0	2	2	0	0	0	0	10
13	GREEN, Rashad		7-10	2-5	5-6	3	4	7	3	21	2	3	0	2	35
20	SMITH, Peter		1-5	1-3	0-2	0	- 1	- 1	2	3	1	0	0	1	16
21	DIARRA, Moustapha		1-3	0-0	1-2	- 1	- 1	2	5	3	0	0	0	0	21
31	STOJILJKOVIC, Nikola		0-1	0-1	0-0	0	0	0	0	0	0	0	0	0	1
	Team					1	4	5							
	Totals		21-58	6-22	27-36	14	25	39	31	75	13	16	1	6	250

FG % 1st Half: 7-22 31.8% 2nd half: 9-21 42.9% OT: 5-15 33.3% Game: 21-58 36.2% Deadball 3FG % ist Half: 3-10 30.0% 2nd half: 2-6 33.3% OT: 1-6 16.7% Game: 6-22 27.3% Rebounds FT % ist Half: 8-11 72.7% 2nd half: 14-17 82-4% OT: 5-8 62.5% Game: 27-35 75.0% 4

Colorado State 91 • 4-2

			i Otai	J-1 ti		Reponings									
nn	Player	-	FG-FGA	FG-FGA	FT-FTA	Off	Def	Tot	PF	TP	A	TO	Blk	Stl	Min
01	FRANKLIN, Travis	f	6-10	0-0	12-14	5	2	7	4	24	2	3	2	0	38
13	MCFARLAND, Andre	f	4-8	1-3	1-1	0	0	0	2	10	0	2	0	1	32
32	OGIDE, Andy	f	3-5	0-0	2-2	0	4	4	5	8	0	3	0	0	23
12	NIGON, Adam	g	4-11	2-6	1-3	0	7	7	2	11	3	2	0	1	43
22	GREEN, Dorian	g	5-19	3-11	4-4	0	- 1	- 1	2	17	8	3	0	2	50
00	BOCAR BA, Mame	-	0-0	0-0	2-2	0	- 1	- 1	0	2	0	1	0	0	3
04	HORNUNG, Pierce		2-4	0-0	3-4	9	8	17	5	7	2	0	1	1	29
40	DUNN, Arin	-	0-1	0-1	0-0	0	- 1	- 1	1	0	0	0	0	1	4
44	SMITH, Greg		2-7	1-2	7-9	2	3	5	4	12	2	0	1	1	28
	Team					2	- 1	3							
	Totals	П	26-65	7-23	32-39	18	28	46	25	91	17	14	4	7	250

FG % 1st Half: 8-20 40.0% 2nd half: 10-31 32.3% OT: 8-14 57.1% Game: 28-65 40.0% Deadball 3FG % Ist Half: 1-7 14.3% 2nd half: 2-9 22.2% OT: 4-7 57.1% Game: 7-23 30.4% Rebound 17% Ist Half: 8-7 2.0% OT: 12-14 8.5% Game: 2-3.29 82.1% 30.0% Section 1.2% Game: 2-3.20% Ga

Officials: Kelly Self, Ronnie Hernandez, D.G. Nelson Technical fouls: San Francisco-None. Colorado State-None. Attendance: 2203

Score by periods	1st	2nd	ОТ	OT2	Total
San Francisco	25	34	14	2	75
Colorado State	25	34	14	18	91

| In Off 2nd Fast | Points | Paint T/O Chance Break Bench | USF 28 18 16 2 29 | CS 30 13 21 6 21 |

Denver vs Colorado State

12/05/09 7:05 p.m. at Fort Collins, Colo. (Moby Arena)

Denver 59 • 5-2

		Total	3-Ptr		Re	boun	ds							
nn	Player	FG-FGA	FG-FGA	FT-FTA	Off	Def	Tot	PF	TP	Α	ТО	Blk	Stl	Min
12	Coughlin, Justin f	1-2	0-1	0-0	0	0	0	1	2	1	0	0	0	9
32	Hallam, Chase f	2-4	1-2	0-0	0	0	0	5	5	0	2	- 1	- 1	26
05	Stafford,Brian g	2-5	0-3	6-6	1	5	6	2	10	- 1	3	0	2	21
11	Lewis,Kyle g	1-3	0-1	0-1	1	- 1	2	2	2	0	0	0	0	19
24	Rohnert, Nate g	3-7	1-4	3-4	0	6	6	4	10	5	- 1	0	2	32
10	Lewis,Rob	2-6	0-1	1-2	1	2	3	4	5	1	2	0	0	19
13	Thalken, Tyler	1-1	1-1	0-2	0	0	0	2	3	0	0	0	0	7
15	Hallam,Travis	0-2	0-1	1-2	0	0	0	4	1	1	- 1	0	0	17
23	Chen,Sabatino	3-4	1-1	3-3	0	2	2	2	10	0	1	0	0	22
33	Hooper, Andrew	3-4	3-4	2-6	0	4	4	4	11	2	1	- 1	0	28
	Team				0	0	0				1			
	Totals	18-38	7-19	16-26	3	20	23	30	59	11	12	2	5	200

FG % 1st Half: 8-18 44.4% 2nd half: 10-20 50.0% Game: 18-38 47.4% De 3FG % 1st Half: 3-8 37.5% 2nd half: 4-11 36.4% Game: 7-19 36.8% Ref FT % 1st Half: 10-15 66.7% Cand half: 6-15 54.5% Game: 16-26 61.5%

Colorado State 64 • 5-3

		. I Otal	J-1 ti		110	DOUIT	uo .							
nn	Player	FG-FGA	FG-FGA	FT-FTA	Off	Def	Tot	PF	TP	Α	TO	Blk	Stl	Min
00	BOCAR BA, Mame f	0-2	0-0	1-2	2	3	5	2	1	2	2	0	0	12
04	HORNUNG, Pierce f	0-0	0-0	0-0	1	- 1	2	4	0	1	0	0	1	17
12	NIGON, Adam g	3-6	3-4	5-8	0	5	5	2	14	3	4	0	2	32
22	GREEN, Dorian g	1-2	1-2	6-6	0	- 1	1	5	9	0	1	0	0	17
40	DUNN, Arin g	1-5	0-1	3-4	0	3	3	2	5	1	0	0	2	32
01	FRANKLIN, Travis	3-3	0-0	1-2	2	2	4	2	7	0	0	0	1	14
10	BUSCH, Travis	2-6	0-0	3-4	1	0	1	2	7	1	0	0	0	19
13	MCFARLAND, Andre	0-1	0-1	4-4	0	2	2	3	4	0	2	1	1	22
32	OGIDE, Andy	2-7	0-0	8-10	2	4	6	1	12	1	1	0	0	23
44	SMITH, Greg	2-5	0-0	1-2	0	1	1	2	5	2	2	0	0	12
	Team				2	1	3							
	Totals	14-37	4-8	32-42	10	23	33	25	64	11	12	1	7	200
			-13 23.			14-37		7.8%						Deadba
			-1 100.			4-8		0.0%					R	Rebount 3
	FT % 1st Half: 10-14 71.4% 2	nd half: 22	2-28 78.	6% Gar	ne:	32-42	-	6.2%						3

Officials: Stanley Reynolds, K.C. Ely, Ken Nielson Technical fouls: Denver-None. Colorado State-None Attendance: 2569

 Score by periods
 1st
 2nd
 Total

 Denver
 29
 30
 59

 Colorado State
 35
 29
 64

Colorado State vs Northern Colorado 12/01/09 7:05 pm at Butler-Hancock Sports Pavilion

Colorado State 63 • 4-3, 0-0

		Total	3-Ptr											
au	Player	FG-FGA	FG-FGA	FT-FTA	Off	Def	Tot	PF	TP	Α	TO	Blk	Stl	Min
01	FRANKLIN, Travis f	3-8	0-0	4-9	8	2	10	3	10	2	2	0	1	27
13	MCFARLAND, Andre f	3-11	2-9	2-2	2	3	5	1	10	- 1	4	0	0	26
32	OGIDE, Andy f	3-5	0-0	2-2	2	- 1	3	2	8	0	4	1	0	20
12	NIGON, Adam	2-5	2-4	1-2	1	3	4	5	7	0	1	0	0	24
22	GREEN, Dorian	3-11	1-4	6-7	1	2	3	4	13	- 1	4	1	0	34
00	BOCAR BA, Mame	2-4	0-0	2-2	3	4	7	2	6	0	0	0	0	16
04	HORNUNG, Pierce	0-0	0-0	0-0	2	3	5	5	0	- 1	2	1	2	20
15	ANNESE, Mike	0-3	0-1	1-2	0	1	1	1	1	0	2	0	0	9
40	DUNN, Arin	2-5	1-1	0-0	0	- 1	- 1	1	5	- 1	0	0	0	19
44	SMITH, Greg	1-2	1-1	0-0	0	0	0	3	3	0	1	0	0	5
	Team				1	1	2				_1			
	Totals	19-54	7-20	18-26	20	21	41	27	63	6	21	3	3	200

FG % 1st Half: 6-23 26.1% 2nd half: 13-31 41.9% Game: 19-54 35.2% 3FG % 1st Half: 31-30 30.0% 2nd half: 4-10 40.0% Game: 7-20 35.0% FT% 1st Half: 11-17 64.7% 2nd half: 7-9 77.8% Game: 18-26 69.2%

Northern Colorado 70 • 7-0, 0-0

			Total	3-Ptr		Re	boun	ds							
an	Player		FG-FGA	FG-FGA	FT-FTA	Off	Def	Tot	PF	TP	Α	TO	Blk	Stl	Min
10	KABA, Chris	f	3-4	1-1	1-2	2	3	5	1	8	1	0	0	1	24
41	PROCTOR, Mike	f	2-3	0-0	4-4	1	3	4	4	8	- 1	- 1	1	0	10
44	MONTGOMERY, Taylor	f	4-10	0-1	8-12	4	3	7	1	16	0	0	0	0	35
20	BONNER, Yahosh	g	1-4	1-2	1-2	0	3	3	3	4	2	0	0	0	27
32	BEITZEL, Devon	g	4-10	1-3	3-4	0	4	4	1	12	5	4	0	2	36
02	FIGURES, Will		4-7	2-2	8-8	0	0	0	3	18	1	2	0	0	23
11	LLOYD, Elliott		1-3	1-2	1-2	2	- 1	3	1	4	0	2	0	0	19
21	BRERETON, Hauns		0-1	0-1	0-0	0	0	0	0	0	0	- 1	0	0	7
31	ARNOLD, David		0-1	0-1	0-0	0	0	0	1	0	0	0	0	1	4
33	KINGMAN, Neal		0-2	0-1	0-1	1	1	2	4	0	0	2	0	0	10
34	OSBORNE, Connor		0-1	0-1	0-0	0	0	0	1	0	0	0	0	0	5
	Team					0	1	1							
	Totals		19-46	6-15	26-35	10	19	29	20	70	10	12	1	4	200

FG % 1st Half: 9-25 36.0% 2nd half: 10-21 47.6% Game: 19-46 41.3% D 3-65 % 1st Half: 3-10 30.0% 2nd half: 3-5 60.0% Game: 6-15 40.0% Re

Officials: Reuben Ramos, Chris Rastatter, Bob Scofield Technical fouls: Colorado State-None. Northern Colorado-None.

Attendance: 3192

Score by periods	1st	2nd	Total		In	Off	2nd	Fast	
Colorado State	26	37	63	Points	Paint	T/O	Chance	Break	
Vorthern Colorado	31	39	70	CS NC	22 24	12	19	2	

COLORADO vs Colorado State 12/10/09 7:30 p.m. at Fort Collins, Colo. (Moby Arena)

COLORADO 62 • 6-4

			Total	3-Ptr		Re	boun	ds							
na	Player		FG-FGA	FG-FGA	FT-FTA	Off	Def	Tot	PF	TP	Α	TO	Blk	Stl	Min
05	Relphorde, Marcus	f	2-9	0-5	4-5	0	5	5	5	8	1	2	0	0	25
33	Dufault, Austin	f	2-4	0-2	0-0	1	1	2	5	4	-1	0	1	0	25
10	Burks, Alec	g	9-14	1-1	3-4	1	2	3	3	22	3	2	0	1	31
11	Higgins, Cory	g	1-10	0-4	10-11	0	3	3	4	12	3	4	0	2	33
12	Thorne II, Dwight	g	2-6	0-1	1-2	1	2	3	4	5	2	2	0	1	24
01	Tomlinson, Nate		1-2	1-2	0-0	1	1	2	1	3	0	3	0	1	19
13	Harris-Tunks, Shane		1-1	0-0	0-0	0	3	3	2	2	0	1	- 1	0	12
24	Knutson, Levi		0-1	0-0	2-4	0	1	1	0	2	0	0	0	2	11
34	Crawford, Casey		0-0	0-0	0-0	1	0	1	3	0	0	1	0	0	4
35	Hornbuckle, Keegan		1-4	1-2	1-2	1	1	2	1	4	0	0	0	1	16
	Team					0	2	2				1			
	Totals		19-51	3-17	21-28	6	21	27	28	62	10	16	2	8	200

FG % 1st Half: 8-23 34.8% 2nd half: 11-28 39.3% Game: 19-51 37.3% 3FG % 1st Half: 1-6 16.7% 2nd half: 2-11 81.2% Game: 3-17 17.6% FT % 1st Half: 9-11 81.8% 2nd half: 12-17 70.6% Game: 21-28 75.0%

Colorado State 77 • 6-3

		Total	3-Ptr		Re	boun	ds .							
na	Player	FG-FGA	FG-FGA	FT-FTA	Off	Def	Tot	PF	TP	Α	TO	Blk	Stl	Min
01	FRANKLIN, Travis f	7-9	0-0	8-10	2	8	10	3	22	0	1	1	2	34
32	OGIDE, Andy f	5-9	0-0	3-4	1	7	8	4	13	2	2	3	1	34
12	NIGON, Adam g	2-8	1-5	4-4	1	3	4	2	9	3	2	1	4	22
22	GREEN, Dorian g	5-13	2-6	9-11	1	4	5	2	21	1	3	1	0	37
40	DUNN, Arin g	0-2	0-1	0-0	0	0	0	2	0	0	0	0	0	10
00	BOCAR BA, Mame	0-0	0-0	1-2	2	0	2	1	1	0	0	0	0	5
04	HORNUNG, Pierce	0-1	0-0	0-0	2	1	3	5	0	2	0	0	2	9
10	BUSCH, Travis	0-3	0-0	5-8	0	1	1	0	5	0	1	0	0	28
44	SMITH, Greg	3-7	0-0	0-0	0	3	3	2	6	1	4	0	2	21
	Team				3	2	5							
	Totals	22-52	3-12	30-39	12	29	41	21	77	9	13	6	11	200

FG % 1st Half: 14-29 48.3% 2nd half: 8-23 34.8% Game: 22-52 42.3% 3FG % 1st Half: 1-4 25.0% 2nd half: 2-8 25.0% Game: 3-12 25.0% FT % 1st Half: 7-8 87.5% 2nd half: 23-31 74.2% Game: 30-39 76.9%

Officials: Scott Thornley, Kelly Self, Mark Whitehead Technical fouls: COLORADO-None. Colorado State-OGIDE, Andy; TEAM. Attendance: 5293

Score by periods	1st	2nd	Total
COLORADO	26	36	62
Colorado State	36	41	77

 Points
 Paint
 T/O
 Chance
 Break
 Bench

 CU
 26
 10
 6
 8
 11

 CS
 28
 16
 13
 12
 12

Montana vs Colorado State 12/12/09 7:05 p.m. at Moby Arena (Fort Collins, Colo.)

Montana 61 • 6-4

			Total	3-Ptr		Re	boun	ds							
	m Player		FG-FGA	FG-FGA	FT-FTA	Off	Def	Tot	PF	TP	Α	TO	Blk	Stl	Min
2	24 SELVIG, Derek	f	5-8	0-1	0-0	2	7	9	4	10	0	2	2	1	30
4	WARD, Mathias	f	2-3	0-0	0-0	0	0	0	2	4	0	- 1	0	1	17
0	33 STAUDACHER, R	yan g	1-5	1-4	0-0	0	0	0	1	3	2	- 1	0	1	34
0	5 CHERRY, Will	g	4-8	0-2	0-0	0	3	3	4	8	0	3	0	5	25
2	23 JOHNSON, Antho	ny g	5-14	0-2	9-12	0	- 1	1	2	19	3	- 1	0	- 1	36
0	2 YOUNG, Raason		0-2	0-1	0-0	0	0	0	0	0	0	0	0	0	2
- 1	13 TAYLOR, Michael		3-5	1-3	0-0	1	4	5	1	7	0	0	0	0	18
2	22 STOCKTON, Shar	wn	0-0	0-0	0-0	0	1	- 1	2	0	0	- 1	0	0	6
3	33 BANNY, Vassy		0-0	0-0	0-0	0	2	2	2	0	0	0	0	0	11
4	44 MCGILLIS, Jack		3-8	1-1	3-4	4	1	5	3	10	2	0	0	1	21
	Team					2	1	3							
_	Totals		23-53	3-14	12-16	9	20	29	21	61	7	9	2	10	200
	FG % 1st Half: 9-27 3FG % 1st Half: 0-8 FT % 1st Half: 5-8	0.0% 2	nd half: 3	1-26 53. 3-6 50. 7-8 87.)% Gai	me:	23-53 3-14 12-16	2	3.4% 1.4% 5.0%						Deadball tebounds 0

		Total	3-Ptr		_ rte	boun	us .							
aα	Player	FG-FGA	FG-FGA	FT-FTA	Off	Def	Tot	PF	TP	Α	TO	Blk	Stl	Min
01	FRANKLIN, Travis	4-7	0-0	3-7	0	3	3	2	11	0	3	0	0	22
32	OGIDE, Andy	4-9	0-0	1-2	2	4	6	3	9	3	2	0	1	33
12	NIGON, Adam	6-9	4-7	1-2	0	2	2	3	17	1	2	1	2	34
22	GREEN, Dorian	5-8	3-4	5-9	1	4	5	3	18	2	- 1	0	0	38
40	DUNN, Arin		0-0	0-0	0	0	0	1	0	0	1	0	0	14
00	BOCAR BA, Mame	1-2	0-0	0-0	1	1	2	1	2	0	1	1	0	6
04	HORNUNG, Pierce	1-1	0-0	1-2	2	6	8	4	3	1	3	0	-1	24
05	DEL BENE, Johnny	0-0	0-0	0-0	0	0	0	0	0	0	0	0	0	0+
10	BUSCH, Travis	0-2	0-1	0-0	2	2	4	0	0	1	0	0	0	15
44	SMITH, Greg	1-5	0-3	0-0	0	3	3	1	2	1	3	0	0	14
	Team				2	0	2				1			
	Totals	22-44	7-15	11-22	10	25	35	18	62	9	17	2	4	200

FG % 1st Half: 11-23 47.8% 2nd half: 11-21 52.4% Game: 22-44 50.0% 3FG % 1st Half: 5-10 50.0% 2nd half: 2-5 40.0% Game: 7-15 46.7% FT % 1st Half: 3-7 42.9% 2nd half: 8-15 53.3% Game: 11-22 50.0%

Technical fouls: Montana-None. Colorado State-None. Attendance: 2498

Montana 23 38 61	Score by periods	1st	2nd	Total
0.1 . 1.0	Montana	23	38	61
Colorado State 30 32 02	Colorado State	30	32	62

		In	Off	2nd	Fast	
Poin	ts	Paint	T/O	Chance	Break	Bench
UM		26	11	7	2	17

Northern Arizona vs Colorado State 12/20/09 6:05 p.m. at Moby Arena (Fort Collins, Colo.)

Northern Arizona 56 • 4-7

			Total	3-Ptr		Re	boun	ds							
##	Player		FG-FGA	FG-FGA	FT-FTA	Off	Def	Tot	PF	TP	Α	TO	Blk	Stl	Min
02	JONES, DeAngelo	f	2-2	0-0	3-4	1	1	2	1	7	0	5	1	0	19
32	LARSON, Nick	f	2-3	0-1	0-0	0	2	2	5	4	0	2	0	0	18
40	JOHANNSEN, Shane	f	3-5	0-0	2-2	- 1	- 1	2	3	8	- 1	3	2	0	23
10	JONES, Cameron	g	3-9	1-3	0-0	0	3	3	4	7	5	2	0	0	29
12	OLUBUYI, Julian	g	0-4	0-1	1-2	0	1	1	5	1	3	3	0	3	26
11	ROGERS, Gabe		6-11	5-8	0-3	1	0	1	3	17	3	1	0	0	31
21	SALDIVAR, Stallon		1-4	1-4	0-0	0	0	0	3	3	5	1	0	1	19
23	FLORES, Luis		0-0	0-0	0-0	0	0	0	0	0	0	0	0	0	0+
33	WALLACE, Reid		1-5	0-2	0-0	0	3	3	2	2	0	2	1	1	20
42	LEPLEY, Josh		2-2	0-0	3-4	2	5	7	4	7	1	1	2	0	15
	Team					1	2	3							
	Totals		20-45	7-19	9-15	6	18	24	30	56	18	20	6	5	200
3	FG % 1st Half: 9-22 40.9% FG % 1st Half: 3-9 33.3% FT % 1st Half: 0-2 0.0%	2r	nd half: 4-	-23 47.1 -10 40.0 -13 69.1	0% Gar	ne:	20-45 7-19 9-15	3	4.4% 6.8% 0.0%						Deadball lebounds 3

Colorado State 64 • 8-3

			Total	3-Ptr		Re	boun	ds							
nn	Player		FG-FGA	FG-FGA	FT-FTA	Off	Def	Tot	PF	TP	Α	TO	Blk	Stl	Min
01	FRANKLIN, Travis	f	6-7	0-0	10-13	2	4	6	2	22	0	3	0	1	32
32	OGIDE, Andy	f	1-6	0-0	2-2	0	- 1	1	1	4	0	4	0	1	17
04	HORNUNG, Pierce	g	0-0	0-0	1-2	2	4	6	3	1	1	2	0	1	33
12	NIGON, Adam	g	0-2	0-1	1-2	0	3	3	4	1	5	2	0	0	27
22	GREEN, Dorian	g	5-15	2-8	6-8	1	3	4	2	18	0	- 1	- 1	1	34
00	BOCAR BA, Mame		1-1	0-0	1-2	1	0	1	1	3	0	1	- 1	0	8
10	BUSCH, Travis		1-5	0-0	1-1	1	0	1	0	3	- 1	0	0	0	9
11	CARR, Jesse		0-0	0-0	2-4	0	- 1	1	0	2	1	1	0	0	8
40	DUNN, Arin		0-2	0-1	0-0	0	0	0	0	0	0	0	0	2	11
44	SMITH, Greg		3-5	0-1	4-4	4	6	10	3	10	- 1	4	0	2	21
	Team					1	0	1							
	Totals		17-43	2-11	28-38	12	22	34	16	64	9	18	2	8	200

 FG % 1st Half:
 9-23
 39.1%
 2nd half:
 8-20
 40.0%
 Game:
 17-43
 39.5%

 3FG % 1st Half:
 2-8
 25.0%
 2nd half:
 0-3
 0.0%
 Game:
 2-11
 18.2%

 FT % 1st Half:
 13-15
 86.7%
 2nd half:
 15-23
 65.2%
 Game:
 28-38
 73.7%

Officials: Stanley Reynolds, Ed Hightower, Mike Giarratano Technical fouls: Northern Arizona-None, Colorado State-None

Score by periods	1st	2nd	Total
Northern Arizona	21	35	56
Colorado State	33	31	64

| In Off 2nd Fast | Points Paint T/O Chance Break Bench NAU 21 19 7 5 29 CS 26 14 13 2 18

Colorado State vs UCI A

12/22/09 7:30 p.m. at Los Angeles, Calif. (Pauley Pavilion)

Colorado State 63 • 8-4

			IUlai	3°FU		Ne	DOUL	us							
an	Player		FG-FGA	FG-FGA	FT-FTA	Off	Def	Tot	PF	TP	Α	TO	Blk	Stl	Min
01	FRANKLIN, Travis	f	4-10	0-0	5-10	0	- 1	1	0	13	1	1	0	1	29
04	HORNUNG, Pierce	f	1-3	0-0	0-0	3	1	4	5	2	4	1	1	1	27
32	OGIDE, Andy	С	7-11	0-0	0-0	3	3	6	3	14	2	1	2	1	24
12	NIGON, Adam	g	4-6	2-4	0-0	0	- 1	1	1	10	1	- 1	0	- 1	31
22	GREEN, Dorian	g	2-10	2-5	2-2	0	- 1	1	3	8	0	2	0	1	34
00	BOCAR BA, Mame		2-3	0-0	0-0	1	3	4	2	4	0	1	0	0	12
10	BUSCH, Travis		1-3	0-0	0-0	0	0	0	0	2	1	0	0	- 1	9
11	CARR, Jesse		1-3	0-0	0-0	0	2	2	2	2	1	2	0	0	9
40	DUNN, Arin		0-0	0-0	0-0	0	2	2	0	0	0	1	0	0	5
44	SMITH, Greg		1-7	1-4	5-8	0	2	2	0	8	2	- 1	0	0	20
	Team					1	2	3							
	Totals		23-56	5-13	12-20	8	18	26	16	63	12	11	3	6	200
	G % 1st Half: 14-31 45.2% G % 1st Half: 4-9 44.4%			-25 36.0			23-56 5-13		1.1%						Deadball tebound:
	FT % 1st Half: 2-4 50.0%			0-16 62.			12-20		0.0%						4

UCLA 75 • 4-7

		Total	3-Ptr		Re	boun	ds							
an	Player	FG-FGA	FG-FGA	FT-FTA	Off	Def	Tot	PF	TP	Α	TO	Blk	Stl	Min
11	Nelson, Reeves f	6-8	0-0	3-6	2	4	6	1	15	1	2	1	1	29
41	Dragovic, Nikola f	5-8	2-4	5-5	0	7	7	3	17	0	1	- 1	1	32
03	Lee, Malcolm g	4-11	3-5	5-6	1	6	7	1	16	6	6	2	- 1	39
05	Anderson, Jerime g	4-5	1-1	3-4	0	4	4	1	12	7	5	1	1	33
20	Roll, Michael g	4-8	3-5	0-0	0	1	- 1	4	11	1	2	0	- 1	28
10	Abdul-Hamid, Mustafa	0-0	0-0	0-0	0	0	0	0	0	0	0	0	0	6
21	Lane, Brendan	1-2	0-0	2-2	2	3	5	1	4	1	0	- 1	0	9
22	Morgan, J'mison	0-1	0-0	0-0	0	0	0	0	0	0	1	2	0	10
23	Honeycutt, Tyler	0-4	0-0	0-0	1	1	2	1	0	0	1	- 1	0	14
	Team				1	1	2				1			
	Totals	24-47	9-15	18-23	7	27	34	12	75	16	19	9	5	200

FG % 1st Half: 12-27 44.4% 2nd half: 12-20 60.0% Game: 24-47 51.1% 3FG % 1st Half: 6-9 66.7% 2nd half: 3-6 50.0% Game: 9-15 60.0% FT % 1st Half: 4-4 100.0% 2nd half: 14-19 73.7% Game: 18-23 78.3% Deadball Rebounds 3,2

Officials: Randy Burkhart, Gregory Nixon, J.T. Orr Technical fouls: Colorado State-None. UCLA-None. Attendance: 6755

Score by periods	1st	2nd	Total
Colorado State	34	29	63
UCLA	34	41	75

Colorado State vs Fresno State 12/28/09 7:00 p.m. at Save Mart Center --- Fresno, Calif.

Colorado State 50 • 8-5

			Total	3-Ptr		Re	boun	ds							
na	Player		FG-FGA	FG-FGA	FT-FTA	Off	Def	Tot	PF	TP	Α	TO	Blk	Stl	Min
01	FRANKLIN, Travis	f	2-7	0-0	0-0	3	1	4	0	4	1	1	0	0	20
04	HORNUNG, Pierce	f	2-3	0-0	0-0	0	2	2	3	4	2	0	0	2	26
32	OGIDE, Andy	f	3-6	0-0	2-4	4	2	6	1	8	0	3	0	2	19
12	NIGON, Adam	g	1-8	0-4	0-0	0	2	2	2	2	1	2	0	2	29
22	GREEN, Dorian	g	4-14	2-7	2-2	0	1	1	4	12	4	6	1	2	34
00	BOCAR BA, Mame		1-2	0-0	3-3	2	5	7	1	5	0	1	1	0	17
10	BUSCH, Travis		1-3	0-1	0-0	0	2	2	2	2	0	1	0	2	15
11	CARR, Jesse		3-3	2-2	0-0	0	1	- 1	1	8	0	3	0	2	9
13	MCFARLAND, Andre		1-4	1-3	0-0	- 1	0	1	2	3	0	0	0	0	12
40	DUNN, Arin		0-1	0-0	0-0	0	1	- 1	0	0	1	- 1	0	0	7
44	SMITH, Greg		0-2	0-0	2-4	- 1	2	3	2	2	1	2	0	1	12
	Team					3	2	5				- 1			
	Totals		18-53	5-17	9-13	14	21	35	18	50	10	21	2	13	200
	FG % 1st Half: 5-28 17.9% FG % 1st Half: 0-8 0.0% FT % 1st Half: 3-5 60.0%	21	nd half:	i-25 52.0 i-9 55.0 i-8 75.0	5% Gar	ne:	18-53 5-17 9-13	2	4.0% 9.4% 9.2%						Deadball tebounds 2

Fresno State 73 • 7-7

		Total	3-Ptr		Re	boun	ds .							
nn	Player	FG-FGA	FG-FGA	FT-FTA	Off	Def	Tot	PF	TP	Α	TO	Blk	Stl	Min
24	George, Paul f	2-6	1-4	3-4	- 1	4	5	2	8	4	5	0	3	31
30	Seay, Sylvester f	6-9	2-2	3-4	2	3	5	4	17	4	3	0	0	24
22	Smith, Greg c	7-9	0-0	4-5	2	3	5	1	18	0	0	5	1	34
01	Ladd, Mike g	4-8	4-5	0-0	0	5	5	1	12	1	0	0	0	25
12	Shepp, Steven g	2-5	1-3	4-5	0	1	1	2	9	4	3	0	3	30
11	Brown, Jerry	1-2	0-0	1-1	0	1	- 1	0	3	0	2	1	1	10
15	Golubovic, Nedeljko	0-3	0-3	0-0	0	1	- 1	0	0	0	0	0	2	13
20	Johnson, Garrett	1-4	0-2	0-0	0	0	0	1	2	0	0	0	1	12
32	Sperling, Brandon	1-3	1-2	1-2	0	5	5	1	4	3	3	0	1	21
	Team				2	0	2							
	Totals	24-49	9-21	16-21	7	23	30	12	73	16	16	6	12	200

FG % 1st Half: 12-26 46.2% 2nd half: 12-23 52.2% Game: 24-49 49.0% 3FG % 1st Half: 6-12 50.0% 2nd half: 3-9 33.3% Game: 9-21 42.9% FT % 1st Half: 6-9 66.7% 2nd half: 10-12 83.3% Game: 16-21 76.2% Officials: Randy McCall, Bill Gracey, Kevin Cutler Technical fouls: Colorado State-None. Fresno State-None. Attendance: 7425

Score by periods	1st	2nd	Total		In	Off	2nd
Colorado State	13	37	50	Points	Paint	T/O	Chance
Fresno State	36	37	73	CS FS	24	15 30	8

YALE vs Colorado State 12/31/09 2 p.m. at Fort Collins, Colo. (Moby Arena)

YALE 71 • 4-9

		Total	3-Ptr		Re	boun	ds							
##	Player	FG-FGA	FG-FGA	FT-FTA	Off	Def	Tot	PF	TP	Α	то	Blk	Stl	Min
11	Gibson, Jordan f	0-4	0-1	0-0	1	0	- 1	0	0	1	2	1	1	23
42	Sands, Michael f	1-4	0-0	2-2	0	- 1	- 1	4	4	1	2	1	0	17
32	Nelson, Paul	0-3	0-0	2-2	3	3	6	3	2	0	0	0	0	24
04	Braswell, Porter	2-3	2-3	1-2	0	2	2	2	7	2	1	0	0	19
24	Zampier, Alex	11-22	5-9	4-5	2	3	5	2	31	2	2	0	0	22
01	Morgan, Austin	2-4	1-2	3-3	0	- 1	- 1	0	8	0	0	0	1	6
03	Davis, Josh	1-1	0-0	0-0	0	4	4	4	2	0	3	1	1	11
05	Grace, Michael	3-6	1-2	1-2	0	- 1	- 1	1	8	3	2	0	0	19
10	Katz, Brian	0-3	0-1	1-2	1	0	- 1	0	1	1	0	0	0	6
15	Anderson, Rhett	0-0	0-0	0-2	1	0	- 1	0	0	0	1	0	0	7
21	Mantilla, Raffi	1-1	0-0	0-0	1	0	- 1	1	2	0	2	0	1	12
22	Willhite, Reggie	2-5	0-0	0-0	2	0	2	3	4	1	0	0	2	12
25	Martin, Sam	0-3	0-0	0-0	0	0	0	1	0	0	0	0	0	3
44	Mangano, Greg	0-2	0-0	2-2	2	3	5	3	2	0	1	1	0	19
	Team				2	2	4							
	Totals	23-61	9-18	16-22	15	20	35	24	71	11	16	4	6	200

FG % 1st Half: 9-30 30.0% 2nd half: 14-31 45.2% Game: 23-61 37.7% 3F6 % 1st Half: 4-10 40.0% 2nd half: 5-8 62.5% Game: 9-18 50.0% FT% 1st Half: 2-2 10.0% 2nd half: 14-20 70.0% Game: 16-22 72.7%

Colorado State 93 • 9-5

Rehounds

			I Utai	J-1 ti			DOUII								
**	Player		FG-FGA	FG-FGA	FT-FTA	Off	Def	Tot	PF	TP	Α	TO	Blk	Stl	Min
01	FRANKLIN, Travis	f	5-7	0-0	7-9	2	1	3	1	17	3	1	0	1	22
04	HORNUNG, Pierce	f	6-6	0-0	3-3	3	3	6	4	15	2	- 1	0	0	21
32	OGIDE, Andy	f	4-6	0-0	2-6	0	8	8	2	10	0	0	1	0	24
12	NIGON, Adam	g	4-7	3-6	1-1	0	0	0	4	12	0	0	0	3	16
22	GREEN, Dorian	g	2-3	1-2	0-0	0	0	0	3	5	2	- 1	0	3	28
00	BOCAR BA, Mame		1-1	0-0	1-2	0	4	4	1	3	0	2	0	0	13
05	DEL BENE, Johnny		1-1	1-1	0-0	0	0	0	0	3	0	0	0	0	3
10	BUSCH, Travis		3-6	0-0	0-1	1	4	5	1	6	1	0	0	1	17
11	CARR, Jesse		0-5	0-4	3-4	0	2	2	0	3	1	2	0	3	10
13	MCFARLAND, Andre		3-5	3-5	0-0	0	- 1	- 1	- 1	9	- 1	0	0	0	14
15	ANNESE, Mike		0-0	0-0	2-2	0	0	0	1	2	0	- 1	0	0	4
20	PERRY, Harvey		0-0	0-0	2-2	0	2	2	3	2	0	3	0	0	5
40	DUNN, Arin		0-0	0-0	0-0	0	0	0	0	0	1	0	0	0	8
44	SMITH, Greg		3-7	0-1	0-1	1	3	4	2	6	0	1	0	1	15
	Team					1	0	- 1							
	Totals		32-54	8-19	21-31	8	28	36	23	93	11	12	1	12	200
38	FG % 1st Half: 17-28 60.7% FG % 1st Half: 3-9 33.3% FT % 1st Half: 5-6 83.3%	2r	d half: 5-	i-26 57. -10 50. i-25 64.	0% Ga	me:	32-54 8-19 21-31	4	9.3% 2.1% 7.7%						Deadball Rebounds 4

Officials: Stanley Reynolds, Lonnie Dixon, Brad Gaston Technical fouls: YALE-None, Colorado State-None,

Score by periods	1st	2nd	Total
/ALE	24	47	71
Colorado State	42	51	93

Colorado State vs Wyoming Cowboys 1-6-10 6:02 PM at Laramie, Wyo. (Arena-Auditorium)

Colorado State 83 • 10-5 (1-0 MWC)

CUI	01au0 3tate 03 * 10-3 (1-0 WW	••)												
		Total	3-Ptr		Re	boun	ds							
an	Player	FG-FGA	FG-FGA	FT-FTA	Off	Def	Tot	PF	TP	Α	TO	Blk	Stl	Min
01	FRANKLIN, Travis f	2-3	0-0	6-8	1	4	5	4	10	1	1	0	2	24
04	HORNUNG, Pierce f	1-1	0-0	0-0	2	4	6	3	2	3	2	1	0	30
12	OGIDE, Andy f	9-16	0-0	4-4	5	- 1	6	3	22	2	2	0	3	27
12	NIGON, Adam g	5-11	3-8	3-5	0	4	4	2	16	6	2	0	0	35
22	GREEN, Dorian g	5-11	3-5	2-2	0	0	0	2	15	1	2	0	0	27
00	BOCAR BA, Mame	1-3	0-0	2-2	1	2	3	2	4	0	0	0	0	14
10	BUSCH, Travis	3-3	0-0	0-0	2	2	4	2	6	0	1	0	1	13
13	MCFARLAND, Andre	0-3	0-3	0-0	0	- 1	1	0	0	0	0	0	0	6
15	ANNESE, Mike	2-3	1-2	1-2	0	1	1	0	6	0	2	0	0	10
40	DUNN, Arin	0-1	0-0	0-0	0	0	0	0	0	0	0	0	0	3
14	SMITH, Greg	1-3	0-1	0-1	1	2	3	1	2	- 1	2	0	0	11
	Team				3	4	7							
	Totals	29-58	7-19	18-24	15	25	40	19	83	14	14	1	6	200

FG % 1st Half: 11-28 39.3% 2nd half: 18-30 60.0% Game: 29-58 50.0% 3FG % 1st Half: 3-9 33.3% 2nd half: 4-10 40.0% Game: 7-19 38.8% FT % 1st Half: 9-13 69.2% 2nd half: 9-11 81.8% Game: 18-24 75.0%

Wyoming Cowboys 73 • 7-8 (0-1 MWC)

		i Utai	J°F II		n.e	DOUL	us							
an.	Player	FG-FGA	FG-FGA	FT-FTA	Off	Def	Tot	PF	TP	Α	TO	Blk	Stl	Min
11	MUOJEKE, Afam f	1-6	1-4	2-2	1	- 1	2	0	5	2	1	0	0	18
25	THIAM, Djibril f	2-4	0-1	2-2	3	0	3	1	6	2	2	0	2	24
33	SYLLA, Boubacar c	0-0	0-0	0-0	0	0	0	2	0	0	0	0	0	6
01	LUSTER, JayDee g	5-12	3-7	0-1	0	1	1	2	13	4	0	0	2	35
51	DAVIS, A.J. g	3-8	0-0	1-2	0	2	2	4	7	0	3	0	0	15
02	BOUEDO, Arthur	5-8	4-5	1-2	1	0	- 1	2	15	- 1	2	0	0	21
03	JACKSON, Desmar	1-2	0-0	0-0	1	0	1	0	2	- 1	1	0	1	5
05	DERMODY, Ryan	2-7	2-7	1-2	2	4	6	2	7	3	2	1	0	31
15	WADDELL, Adam	7-13	0-0	4-7	4	- 1	5	4	18	0	1	2	0	31
22	M'BAYE, Amath	0-1	0-0	0-2	0	2	2	2	0	1	0	0	1	14
	Team				3	7	10							
	Totals	26-61	10-24	11-20	15	18	33	19	73	14	12	3	6	200

 FG % 1st Half:
 9-29
 31.0%
 2nd half:
 17-32
 53.1%
 Game:
 26-61
 42.6%

 3FG % 1st Half:
 3-11
 27.3%
 2nd half:
 7-13
 53.8%
 Game:
 10-24
 41.7%

 FT % 1st Half:
 6-11
 54.5%
 2nd half:
 5-9
 55.6%
 Game:
 11-20
 55.0%

Officials: Randy McCall, Mike Littlewood and Larry Spaulding Technical fouls: Colorado State-None. Wyoming Cowboys-None Attendance: 4397

Score by periods	1st	2nd	Total
Colorado State	34	49	83
Wyoming Cowboys	27	46	73



Air Force vs Colorado State 01/09/10 7:02 p.m. at Fort Collins, Colo. (Moby Arena)

Air Force 48 • 8-7, 0-2 MWC

			Total	3-Ptr		Re	boun	ds							
uu	Player		FG-FGA	FG-FGA	FT-FTA	Off	Def	Tot	PF	TP	Α	то	Blk	Stl	Min
20	FOW, Tom	f	3-7	0-2	0-1	0	3	3	3	6	1	1	0	1	21
33	McLAIN, Mike	С	2-5	1-2	0-0	1	2	3	3	5	0	3	0	-1	22
10	FLETCHER, Todd	9	2-6	1-2	2-2	0	1	- 1	1	7	0	4	0	- 1	31
14	LYONS, Michael	9	1-3	0-0	0-0	0	1	- 1	1	2	1	1	0	0	17
35	WASHINGTON, Evan	9	2-6	0-2	1-4	1	5	6	3	5	2	4	- 1	0	37
04	EL-AMIN, Saj		1-1	0-0	0-1	0	0	0	0	2	0	0	0	0	- 1
05	FITZGERALD, Mike	1	4-6	3-4	0-0	0	2	2	2	11	0	0	0	0	20
13	BOHANNON, Zach		0-0	0-0	0-0	0	0	0	2	0	1	1	0	0	5
22	MERRIEX, Avery	1	0-0	0-0	1-2	0	0	0	2	- 1	1	2	0	- 1	12
24	BROOKS, Derek		2-6	1-2	0-0	3	0	3	2	5	0	1	0	-1	13
34	BROEKHUIS, Taylor	1	2-4	0-1	0-1	2	2	4	3	4	0	1	- 1	0	21
	Team					2	1	3							
	Totals	1	19-44	6-15	4-11	9	17	26	22	48	6	18	2	5	200

FG % 1st Half: 6-23 26.1% 2nd half: 13-21 61.9% Game: 19-44 43.2% 3FG % 1st Half: 2-6 33.3% 2nd half: 4-9 44.4% Game: 6-15 40.0% FT % 1st Half: 1-2 50.0% 2nd half: 3-9 33.3% Game: 4-11 36.4%

Deadball Rebounds

Colorado State 70 • 11-5, 2-0 MWC

		Total	3-Ptr		Re	boun	ds							
##	Player	FG-FGA	FG-FGA	FT-FTA	Off	Def	Tot	PF	TP	Α	TO	Blk	Stl	Min
01	FRANKLIN, Travis	3-5	0-0	5-10	0	5	5	3	11	3	2	0	2	25
04	HORNUNG, Pierce	3-4	0-0	0-2	3	3	6	1	6	0	0	- 1	3	28
32	OGIDE, Andy	4-4	0-0	5-7	0	5	5	1	13	3	2	0	0	22
12	NIGON, Adam	2-8	2-6	0-0	0	2	2	2	6	1	3	- 1	0	25
22	GREEN, Dorian	2-7	2-4	3-3	1	0	1	1	9	2	1	2	- 1	32
00	BOCAR BA, Mame	1-1	0-0	0-0	1	0	1	2	2	0	0	0	0	9
10	BUSCH, Travis	2-3	0-0	3-4	0	0	0	1	7	0	1	0	0	18
13	MCFARLAND, Andre	0-1	0-1	0-0	0	1	- 1	0	0	0	0	0	- 1	7
15	ANNESE, Mike	0-2	0-1	0-1	0	0	0	0	0	1	0	0	0	6
20	PERRY, Harvey	1-1	1-1	0-0	0	0	0	1	3	0	0	0	0	2
40	DUNN, Arin	2-4	0-2	0-0	0	2	2	0	4	2	0	0	- 1	9
44	SMITH, Greg	4-6	1-1	0-0	2	3	5	3	9	1	0	0	0	17
	Team				3	1	4							
	Totals	24-46	6-16	16-27	10	22	32	15	70	13	9	4	8	200

Technical fouls: Air Force-None. Colorado State-None. Attendance: 3207

Score by periods	1st	2nd	Total
Air Force	15	33	48
Colorado State	26	44	70

Colorado State vs BYU

01/16/10 4:02 pm at Marriott Center, Provo, Utah

		••••	•												
			Total	3-Ptr		Re	boun	ds							
##	Player		FG-FGA	FG-FGA	FT-FTA	Off	Def	Tot	PF	TP	Α	TO	Blk	Stl	Min
01	FRANKLIN, Travis	f	2-6	0-0	0-1	3	- 1	4	3	4	0	6	0	0	24
04	HORNUNG, Pierce	f	2-2	0-0	0-0	2	2	4	4	4	0	- 1	0	- 1	29
32	OGIDE, Andy	f	3-5	0-0	1-1	1	5	6	- 1	7	- 1	5	0	0	19
12		g	1-6	1-4	3-4	0	2	2	1	6	0	2	0	2	23
22	GREEN, Dorian	g	2-8	0-2	3-6	0	3	3	2	7	2	- 1	0	1	29
00	BOCAR BA, Mame	î	0-1	0-0	0-2	0	2	2	3	0	0	0	- 1	0	11
10	BUSCH, Travis		2-3	0-0	2-2	2	3	5	0	6	0	2	0	0	8
13	MCFARLAND, Andre		0-4	0-2	0-0	0	0	0	2	0	0	- 1	0	0	14
15	ANNESE, Mike		0-2	0-1	0-0	1	0	- 1	- 1	0	- 1	0	0	0	4
20	PERRY, Harvey		0-4	0-2	0-0	0	- 1	- 1	1	0	- 1	2	0	0	10
40	DUNN, Arin		0-1	0-0	0-0	0	2	2	- 1	0	0	- 1	0	0	8
44	SMITH, Greg		4-9	0-2	5-6	0	- 1	- 1	1	13	0	2	0	0	21
	Team					1	2	3							
	Totals		16-51	1-13	14-22	10	24	34	20	47	5	23	1	4	200

FG % 1st Half: 9-24 37.5% 2nd half: 7-27 25.9% Game: 16-51 31.4% 3FG % 1st Half: 0-3 0.0% 2nd half: 1-10 10.0% Game: 1-13 7.7% FT% 1st Half: 4-5 80.0% 2nd half: 10-17 8.88% Game: 14-22 63.6%

BYU 91 • 18-1. 3-0 MWC

		Total	3-Ptr		Re	boun	ds							
##	Player	FG-FGA	FG-FGA	FT-FTA	Off	Def	Tot	PF	TP	Α	TO	Blk	Stl	Mir
23	HAWS, Tyler f	3-5	1-2	4-4	0	2	2	0	-11	2	0	0	0	25
34	HARTSOCK, Noah f	3-4	0-0	0-0	1	2	3	- 1	6	3	- 1	4	0	23
54	MILES, Chris c	1-1	0-0	1-2	0	4	4	3	3	2	2	1	0	22
04	EMERY, Jackson g	3-6	1-4	0-0	1	2	3	3	7	- 1	2	0	3	20
32	FREDETTE, Jimmer g	8-18	2-5	3-3	1	- 1	2	- 1	21	4	3	0	0	24
00	DAVIES, Brandon	3-4	0-0	2-6	1	3	4	4	8	0	2	- 1	0	15
01	ABOUO, Charles	4-5	0-0	2-3	3	5	8	3	10	3	0	0	1	17
02	MORGAN, JR., Lamont	2-2	1-1	0-0	0	- 1	- 1	0	5	- 1	- 1	0	- 1	16
10	LOYD, JR., Michael	2-4	0-2	0-0	0	- 1	- 1	2	4	0	- 1	0	0	10
12	MAGNUSSON, Logan	0-0	0-0	1-2	0	- 1	- 1	- 1	- 1	- 1	0	0	0	3
13	ZYLSTRA, Brock	0-0	0-0	0-0	0	0	0	0	0	- 1	0	0	0	3
15	ANDERSON, James	0-0	0-0	1-3	0	- 1	- 1	0	1	0	0	- 1	0	3
45	TAVERNARI, Jonathan	5-9	2-3	2-2	0	3	3	2	14	2	- 1	0	4	19
	Team				1	2	3							
	Totals	34-58	7-17	16-25	8	28	36	20	91	20	13	7	9	200

FG % 1st Half: 14-26 53.8% 2nd half: 20-32 62.5% Game: 34-58 58.6% 3FG % 1st Half: 4-7 57.1% 2nd half: 3-10 30.0% Game: 7-17 41.2% FT % 1st Half: 6-11 54.5% 2nd half: 10-14 71.4% Game: 16-25 64.0%

Officials: Verne Harris, Ronnie Hernandez, Newton Chelette Technical fouls: Colorado State-None. BYU-None.

Score by periods	1st	2nd	Total
Colorado State	22	25	47
BYU	38	53	91

| In Off 2nd Fast | Paint T/O Chance Break Bench | 18 10 6 0 19 | 32 30 11 14 43 |

UNLV vs Colorado State 01/20/10 8:02 p.m. at Fort Collins, Colo. (Moby Arena)

Colorado State 72 • 11-7 (2-2 MWC)

Player

01 FRANKLIN, Travis 04 HORNUNG, Pierce 32 OGIDE, Andy 12 NIGON, Adam 22 GREEN, Dorian 00 BOCAR BA, Mame BUSCH, Travis 15 ANNESE Mike 20 PERRY, Harvey

44 SMITH, Greg Team

Totals

Score by periods UNLV

			Total	3-Ptr		Re	boun	ds							
na	Player		FG-FGA	FG-FGA	FT-FTA	Off	Def	Tot	PF	TP	Α	TO	Blk	Stl	Min
22	STANBACK, Chace	f	7-11	0-2	5-5	0	5	5	4	19	1	2	1	1	21
34	SHAW, Matt	f	1-3	0-2	0-0	0	4	4	2	2	0	0	0	0	11
00	BELLFIELD, Oscar	g	2-3	2-2	2-2	1	2	3	2	8	8	5	1	2	32
05	JASPER, Derrick	g	3-7	0-2	0-1	0	9	9	3	6	3	3	0	0	32
33	WILLIS, Tre'Von	g	6-11	2-5	7-8	1	3	4	4	21	1	2	1	2	32
02	WALLACE, Kendall		1-3	1-2	0-0	0	0	0	1	3	1	0	0	0	15
03	MARSHALL, Anthony		1-2	0-0	1-2	0	1	1	1	3	0	3	0	1	8
12	MASSAMBA, Brice		3-3	0-0	0-0	- 1	0	- 1	2	6	- 1	0	1	0	22
20	JONES, Steve		1-4	0-0	0-0	0	1	1	1	2	0	0	0	1	6
31	HAWKINS, Justin		2-3	2-2	4-5	0	2	2	1	10	2	0	1	1	14
44	SANTEE, Darris		0-0	0-0	0-0	0	2	2	3	0	0	- 1	1	0	7
	Team					0	4	4							
	Totals		27-50	7-17	19-23	3	33	36	24	80	17	16	6	8	200

FG % 1st Half: 10-30 33.3% 2nd half: 14-32 43.8% Game: 24-62 38.7% 3FG % 1st Half: 3-9 33.3% 2nd half: 5-11 45.5% Game: 8-20 40.0% FT % 1st Half: 10-14 71.4% 2nd half: 6-14 42.9% Game: 16-28 57.1%

1st 2nd Total 38 42 80 33 39 72

Officials: John Higgins, Mike Scyphers, Chris Rastatter Technical fouls: UNLV-STANBACK, Chace. Colorado State-FRANKLIN, Travis. Attendance: 4353

FG-FGA FG-FGA FT-FTA Off Def Tot PF TP A TO Blk Stl Min

| Fig. |

Colorado State vs New Mexico

Colorado State 64 • 11-8, 2-3

1/23/10 1:30 PM at Albuquerque, N.M./The Pit

##	Player		FG-FGA	FG-FGA	FT-FTA	Off	Def	Tot	PF	TP	A	TO	Blk	Stl	Min
01	FRANKLIN, Travis	f	1-4	0-0	2-5	0	2	2	2	4	1	1	0	1	25
04	HORNUNG, Pierce	f	2-3	0-0	0-0	2	- 1	3	5	4	1	0	0	0	13
10	BUSCH, Travis	f	3-10	0-0	1-2	1	2	3	2	7	0	2	0	1	25
12	NIGON, Adam	g	4-7	1-4	0-0	0	2	2	3	9	2	2	0	2	28
22	GREEN, Dorian	g	5-10	3-7	0-0	0	0	0	1	13	2	4	0	1	38
00	BOCAR BA, Mame		0-0	0-0	0-0	0	0	0	0	0	0	- 1	0	0	2
13	MCFARLAND, Andre		2-4	2-4	2-2	0	- 1	1	2	8	0	- 1	0	0	13
15	ANNESE, Mike		0-0	0-0	0-0	0	- 1	- 1	0	0	0	- 1	0	0	2
20	PERRY, Harvey		0-0	0-0	0-0	1	2	3	5	0	1	- 1	- 1	1	12
32	OGIDE, Andy		2-5	0-0	0-0	1	3	4	5	4	1	3	0	1	14
40	DUNN, Arin		1-1	0-0	0-0	0	- 1	1	1	2	1	0	0	1	5
44	SMITH, Greg		2-9	0-1	9-11	0	7	7	3	13	3	0	0	1	23
	Team					0	3	3							
	Totals		22-53	6-16	14-20	5	25	30	29	64	12	16	- 1	9	200

Total 3-Ptr Rebounds

##	Player	FG-FG/	FG-FGA	FT-FTA	Off	Def	Tot	PF	TP	Α	TO	Blk	Stl	Min
00	HARDEMAN, A.J.	2-4	0-0	1-3	4	1	5	2	5	3	2	0	1	20
30	MARTINEZ, Roman	5-8	2-4	0-0	1	5	6	3	12	2	0	0	4	29
01	HOBSON, Darington	5-12	0-4	0-1	1	5	6	3	10	3	2	- 1	0	24
05	GARY, Dairese	3-5	1-1	10-10	0	3	3	1	17	5	3	0	1	27
23	MCDONALD, Phillip	4-8	3-5	0-0	0	3	3	3	11	- 1	3	0	0	31
03	DENNIS, Curtis	2-4	1-3	1-3	0	2	2	1	6	- 1	0	0	0	9
04	ADAMS, Chad	1-2	0-0	3-4	2	2	4	0	5	- 1	- 1	0	1	8
11	GARTH, Nate	1-6	0-2	3-4	1	4	5	1	5	2	0	0	0	15
13	FENTON, Jamal	1-7	1-3	2-2	1	- 1	2	3	5	0	2	0	0	15
15	BROWN, Will	3-7	0-0	0-0	3	- 1	4	2	6	0	- 1	2	0	22
	Team				4	4	8							
	Totals	27-63	8-22	20-27	17	31	48	19	82	18	14	3	7	200

Score by periods	1st	2nd	Total
Colorado State	24	40	64
New Mexico	38	44	82

New Mexico 82 • 18-3, 4-2

Attendance: 2910 Officials: Winston Stith, Bobby Vetkoetter, Glen Mayberry Technical fouls: Colorado State-None. New Mexico-None. Attendance: 13707

Score by periods	1st	2nd	Total
TCU	29	28	57
Colorado State	29	34	63

Last FG - TC 2nd-01:36, CS 2nd-02:22. Largest lead - TC by 5 1st-13:22, CS by 7 2nd-02:22.

TCU vs Colorado State 01/27/10 6:00 PM at Fort Collins, Colo. (Moby Arena)

TCU 57 • 10-11 (2-4)

| In Off 2nd Fast | Paint T/O Chance Break Bench | 14 7 6 2 23 | 30 19 11 6 25 |

		Total	3-Ptr		Re	boun	ds							
an	Player	FG-FGA	FG-FGA	FT-FTA	Off	Def	Tot	PF	TP	Α	TO	Blk	Stl	Min
21	CERINA, Nikola	2-4	1-1	2-4	2	4	6	4	7	1	4	0	0	28
24	BUTLER, Kevin	1-3	0-0	0-0	0	4	4	4	2	0	0	1	1	22
05	MOSS, Ronnie	7-18	4-7	3-4	0	2	2	2	21	4	7	0	0	39
13	RUZGAS, Edvinas	4-7	4-6	2-4	1	5	6	3	14	1	1	0	1	32
22	MITCHEM, Keion	0-3	0-3	0-0	0	- 1	- 1	1	0	2	0	0	0	20
02	ROBERSON, Xavier	2-5	0-1	1-2	1	1	2	2	5	1	2	0	0	15
25	HILL, Greg	1-4	0-2	6-7	0	0	0	4	8	0	1	0	0	24
33	GREEN, Garlon	0-4	0-2	0-0	0	7	7	3	0	0	1	0	0	20
	Team				2	2	4							
	Totals	17-48	9-22	14-21	6	26	32	23	57	9	16	1	2	200

 FG % 1st Half:
 9-22
 40.9%
 2nd half:
 8-26
 30.8%
 Game:
 17-48
 35.4%

 3FG % 1st Half:
 6-12
 50.0%
 2nd half:
 3-10
 30.0%
 Game:
 9-22
 40.9%

 FT % 1st Half:
 5-10
 50.0%
 2nd half:
 9-11
 81.8%
 Game:
 14-21
 66.7%

Colorado State 63 • 12-8 (3-3)

			Total	3-Ptr		Re	boun	ds							
au	Player		FG-FGA	FG-FGA	FT-FTA	Off	Def	Tot	PF	TP	Α	TO	Blk	Stl	Min
01	FRANKLIN, Travis	f	2-5	0-0	3-7	1	8	9	2	7	1	4	0	3	28
10	BUSCH, Travis	f	1-3	0-0	5-6	0	2	2	2	7	0	2	0	0	20
32	OGIDE, Andy	f	7-12	0-0	0-0	3	7	10	4	14	0	1	0	0	29
12	NIGON, Adam	g	2-4	2-3	1-2	0	1	1	2	7	2	1	1	0	21
22	GREEN, Dorian	g	2-10	0-5	3-4	0	- 1	1	4	7	3	0	0	1	37
00	BOCAR BA, Mame		1-1	0-0	0-0	1	0	1	0	2	0	- 1	2	0	6
04	HORNUNG, Pierce		1-1	0-0	0-0	0	- 1	1	1	2	0	3	1	2	19
20	PERRY, Harvey		1-3	0-0	0-0	1	2	3	1	2	0	0	0	- 1	11
44	SMITH, Greg		4-9	0-1	7-9	0	6	6	2	15	- 1	0	1	0	29
	Team					0	- 1	1							
	Totals		21-48	2-9	19-28	6	29	35	18	63	7	12	5	7	200

Officials: Dan Chrisman, Mike Littlewood, Shawn Lehigh Technical fouls: TCU-None, Colorado State-None,

1st	2nd	Total		In	Off	2nd	Fast
29	28	57	Points		T/O	Chance	Break
29	34	63			16	4 7	10
	29	29 28	29 28 57	29 28 57 Points	29 28 57 Points Paint TC 14	29 28 57 Points Paint T/O TC 14 5	29 28 57 Points Paint T/O Chance TC 14 5 4

[76]

San Diego State vs Colorado State 01/30/10 4:00 PM at Fort Collins, Colo. (Moby Arena)

San Diego State 64 • 15-6, 4-3 MWC

		Total	3-Ptr		Re	boun	ds .							
##	Player	FG-FGA	FG-FGA	FT-FTA	Off	Def	Tot	PF	TP	Α	TO	Blk	Stl	Min
04	THOMAS, Malcolm f	2-6	0-0	1-3	6	7	13	4	5	1	2	2	-1	33
15	LEONARD, Kawhi f	6-11	0-1	2-3	4	8	12	2	14	3	2	0	0	33
32	WHITE, Billy f	0-6	0-0	1-2	1	2	3	3	- 1	2	5	1	1	29
22	TAPLEY, Chase g	4-7	2-4	2-3	0	4	4	3	12	2	1	0	-1	27
23	GAY, D.J. g	4-11	1-6	8-13	0	0	0	1	17	1	1	0	5	36
03	SHELLEY, Tyrone	2-3	1-1	0-1	0	- 1	1	3	5	1	1	0	-1	13
05	CARLWELL, Brian	2-3	0-0	1-2	3	0	3	1	5	0	0	0	0	13
40	DAVIS, Kelvin	1-3	0-2	3-6	0	0	0	1	5	0	1	0	-1	16
	Team				1	3	4				2			
	Totals	21-50	4-14	18-33	15	25	40	18	64	10	15	3	10	200

 FG % 1st Half:
 11-27
 40.7%
 2nd half:
 10-23
 43.5%
 Game:
 21-50
 42.0%

 3FG % 1st Half:
 2-5
 40.0%
 2nd half:
 2-9
 22.2%
 Game:
 4-14
 28.6%

 FT % 1st Half:
 8-14
 57.1%
 2nd half:
 10-19
 52.6%
 Game:
 18-33
 54.5%

Colorado State 52 • 12-9, 3-4 MWC

		lotai	. 3-PII		. Re	boun	as							
an.	Player	FG-FGA	FG-FGA	FT-FTA	Off	Def	Tot	PF	TP	Α	TO	Blk	Stl	Min
01	FRANKLIN, Travis f	4-7	0-0	2-8	4	3	7	3	10	1	8	0	1	24
10	BUSCH, Travis f	1-5	0-1	2-2	0	0	0	3	4	2	0	0	0	12
32	OGIDE, Andy f	6-9	0-0	1-2	0	3	3	4	13	0	1	1	1	22
12	NIGON, Adam g	2-4	2-4	0-0	0	- 1	1	1	6	2	2	0	3	29
22	GREEN, Dorian g	2-9	0-2	5-5	0	2	2	2	9	1	2	0	0	40
00	BOCAR BA, Mame	1-2	0-0	0-2	1	- 1	2	2	2	0	0	1	0	14
04	HORNUNG, Pierce	1-4	0-1	0-0	3	4	7	5	2	1	3	2	1	19
20	PERRY, Harvey	0-3	0-3	0-0	0	2	2	2	0	0	1	0	0	17
44	SMITH, Greg	1-6	0-4	4-4	1	4	5	3	6	1	2	0	0	23
	Team				3	- 1	4							
	Totals	18-49	2-15	14-23	12	21	33	25	52	8	19	4	6	200

 FG % 1st Half:
 8-23
 34.8%
 2nd half:
 0-26
 38.5%
 Game:
 18-49
 36.7%

 3FG % 1st Half:
 2-10
 20.0%
 2nd half:
 0-5
 0.0%
 Game:
 2-15
 13.3%

 FT % 1st Half:
 6-12
 50.0%
 2nd half:
 8-11
 72.7%
 Game:
 14-23
 60.9%

Officials: Ruben Ramos, Chris Rastatter, Kevin Brill Technical fouls: San Diego State-None. Colorado State-TEAM. Attendance: 3809

Score by periods	1st	2nd	Total	ı
San Diego State	32	32	64	ı
Colorado State	24	28	52	ı

Last FG - SD 2nd-05:49, CS 2nd-00:11. Largest lead - SD by 17 2nd-04:59, CS by 3 1st-03:19.

Colorado State vs Utah 02/03/10 6:02 p.m. at Salt Lake City, Utah (Huntsman Center)

Colorado State 65 • 13-9, 4-4 MWC

		Total	3-Ptr		Re	boun	ds							
nn	Player	FG-FGA	FG-FGA	FT-FTA	Off	Def	Tot	PF	TP	A	TO	Blk	Stl	Min
01	FRANKLIN, Travis	2-5	0-0	1-2	2	0	2	2	5	0	3	0	1	18
10	BUSCH, Travis	5-8	0-0	3-4	1	1	2	0	13	0	0	1	4	33
32	OGIDE, Andy	5-15	0-0	4-4	1	8	9	2	14	0	1	0	2	26
12	NIGON, Adam	3-4	3-4	0-0	1	2	3	4	9	0	0	0	1	21
22	GREEN, Dorian	2-9	0-3	9-9	0	4	4	2	13	3	1	0	1	40
00	BOCAR BA, Mame	1-2	0-0	0-0	0	3	3	5	2	0	1	1	0	14
04	HORNUNG, Pierce	1-1	0-0	0-0	2	0	2	2	2	0	1	0	1	19
13	MCFARLAND, Andre	0-1	0-1	0-0	1	0	1	0	0	0	0	0	1	7
20	PERRY, Harvey	0-0	0-0	0-0	0	0	0	1	0	0	0	0	0	2
44	SMITH, Greg	3-9	1-1	0-0	2	3	5	1	7	2	1	0	0	20
	Team				1	1	2							
	Totals	22-54	4-9	17-19	11	22	33	19	65	5	8	2	11	200

FG % 1st Half: 13-31 41.9% 2nd half: 9-23 39.1% Game: 22-54 40.7% 3FG % 1st Half: 1-2 50.0% 2nd half: 1-13 33.3% Game: 4-9 44.4% FT% 1st Half: 1-2 50.0% 2nd half: 16-17 9 41.% Game: 17-19 89.7% Deadball Rebounds 0

Utah 50 • 10-12, 3-5 MWC

			Total	3-Ptr		Re	boun	ds							
nn	Player		FG-FGA	FG-FGA	FT-FTA	Off	Def	Tot	PF	TP	Α	TO	Blk	Stl	Min
01	WATKINS, Jay	f	4-6	0-0	5-7	0	1	1	1	13	0	1	0	0	35
51	FOSTER, David	С	2-5	0-0	0-0	3	0	3	4	4	- 1	2	9	0	21
05	DRCA, Luka	g	1-3	0-2	2-2	0	3	3	3	4	2	5	0	0	20
15	BROWN, Carlon	g	4-11	1-5	4-6	0	5	5	1	13	3	2	0	2	36
32	GLOVER, Shawn	g	1-5	0-2	2-2	0	4	4	1	4	- 1	4	1	0	31
00	HINES, Chris		0-0	0-0	0-0	0	0	0	1	0	0	1	0	0	3
02	TAVITA, Jace		2-6	1-4	0-0	0	2	2	3	5	3	0	0	1	31
13	READ, Matt		0-0	0-0	0-0	0	0	0	0	0	0	0	0	0	0+
14	TILLIE, Kim		1-1	0-0	0-0	0	3	3	1	2	- 1	0	0	0	12
42	WASHBURN, Jason		1-2	0-0	3-3	0	1	1	1	5	- 1	0	1	0	11
	Team					0	4	4				1			
	Totals		16-39	2-13	16-20	3	23	26	16	50	12	16	11	3	200
	EG % 1et Holf: 0.10 47.4%	2-	d balf: 7	20 26	nev Gov	mo:	16.20		1.00/						200 dholl

FG % 1st Half: 9-19 47.4% 2nd half: 7-20 35.0% Game: 16-39 41.0% 3FG % 1st Half: 2-5 40.0% 2nd half: 0-8 0.0% Game: 2-13 15.4% FT % 1st Half: 9-9 10.00% 2nd half: 7-11 63.6% Game: 16-20 80.0% Deadball Rebounds

Officials: Mark Whitehead, Eric Curry, Rick Hartzell Technical fouls: Colorado State-None. Utah-None. Attendance: 8110

Score by Colorado

by perioas	1St	2nd	lotai		In .	Off	2nd	rast
do State	30	35	65	Points	Paint	T/O	Chance	Break
	29	21	50	CS UT	20 16	5	13	4

Wyoming vs Colorado State 02/06/10 7:02 p.m. at Fort Collins, Colo. (Moby Arena)

Wyoming 64 • 9-14, 2-7 MWC

		Total	3-Ptr		Re	boun	ds .							
au	Player	FG-FGA	FG-FGA	FT-FTA	Off	Def	Tot	PF	TP	Α	TO	Blk	Stl	Min
25	THIAM, Djibril f	1-3	1-1	0-0	0	2	2	1	3	0	0	- 1	0	20
15	WADDELL, Adam c	4-9	0-0	8-11	4	6	10	3	16	1	0	1	0	34
01	LUSTER, JayDee g	1-5	0-0	5-7	1	- 1	2	2	7	8	3	0	2	37
02	BOUEDO, Arthur g	2-6	0-1	0-0	1	1	2	3	4	0	4	0	0	23
03	JACKSON, Desmar g	6-14	1-4	3-8	0	1	1	5	16	0	1	1	3	27
05	DERMODY, Ryan	1-7	1-6	0-0	0	- 1	- 1	4	3	0	0	0	1	19
22	M'BAYE, Amath	3-6	0-1	0-4	3	0	3	5	6	0	2	0	1	24
33	SYLLA, Boubacar	1-1	0-0	0-0	0	- 1	- 1	1	2	0	0	0	0	4
35	HARRISON, Daylen	2-3	2-3	1-4	0	0	0	1	7	0	0	0	0	12
	Team				2	2	4				1			
	Totals	21-54	5-16	17-34	11	15	26	25	64	9	11	3	7	200

 FG % 1st Half:
 11.30
 36.7%
 2nd half:
 10-24
 41.7%
 Game:
 21-54
 38.9%

 3FG % 1st Half:
 2-10
 20.0%
 2nd half:
 3-6
 50.0%
 Game:
 5-16
 31.3%

 FT % 1st Half:
 2-9
 22.2%
 2nd half:
 15-25
 60.0%
 Game:
 17-34
 50.0%

Colorado State 80 • 14-9, 5-4 MWC

			Total	3-Ptr		Re	boun	ds							
an	Player		FG-FGA	FG-FGA	FT-FTA	Off	Def	Tot	PF	TP	Α	TO	Blk	Stl	Min
01	FRANKLIN, Travis	f	4-8	0-0	12-19	1	5	6	3	20	0	2	1	1	27
10	BUSCH, Travis	f	1-4	0-0	1-2	3	1	4	4	3	2	3	0	2	21
32	OGIDE, Andy	f	6-10	0-0	1-1	1	10	11	4	13	0	5	1	0	26
12	NIGON, Adam	g	2-7	2-6	0-0	0	3	3	2	6	3	1	0	0	26
22	GREEN, Dorian	g	4-5	3-3	0-1	0	3	3	2	11	5	1	0	1	37
00	BOCAR BA, Mame		1-3	0-0	2-2	1	2	3	5	4	0	1	0	0	15
04	HORNUNG, Pierce		1-1	1-1	0-0	2	0	2	5	3	0	0	1	0	13
05	DEL BENE, Johnny		0-1	0-0	0-0	0	0	0	0	0	0	0	0	0	1
13	MCFARLAND, Andre		4-5	3-4	0-0	1	0	1	0	11	1	0	0	0	13
15	ANNESE, Mike		0-0	0-0	0-0	0	0	0	0	0	0	0	0	0	3
40	DUNN, Arin		0-0	0-0	0-0	0	0	0	0	0	0	0	0	0	1
44	SMITH, Greg		2-5	1-1	4-4	1	5	6	3	9	3	4	1	0	17
	Team					3	0	3							
	Totals		25-49	10-15	20-29	13	29	42	28	80	14	17	4	4	200

FG % 1st Half: 16-27 59.3% 2nd half: 9-22 40.9% Game: 25-49 51.0% 3FG % 1st Half: 8-9 88.9% 2nd half: 2-6 33.3% Game: 10-15 66.7% FT % 1st Half: 3-5 60.0% 2nd half: 17-24 70.8% Game: 20-29 69.0%

Officials: Bill Gracey, Mike Giarratano, D.G. Nelson Technical fouls: Wyoming-None. Colorado State-None. Attendance: 5277

e by periods	1st	2nd	Total		In	Off	2nd	Fast
oming	26	38	64	Points	Paint	T/O	Chance	Break
olorado State	43	37	80	WY CS	30 26	18 12	3 18	6

Colorado State vs Air Force 2/9/10 8:00 p.m. at Clune Arena (USAFA, Colo.)

Colorado State 51 • 15-9, 6-4 MWC

			Total	3-Ptr		Re	boun	ds .							
0.0	Player		FG-FGA	FG-FGA	FT-FTA	Off	Def	Tot	PF	TP	Α	TO	Blk	Stl	Min
01	FRANKLIN, Travis	f	1-1	0-0	5-6	0	2	2	4	7	2	2	0	0	19
10	BUSCH, Travis	f	1-2	0-1	0-0	0	0	0	4	2	2	2	0	0	12
32	OGIDE, Andy	f	6-6	0-0	0-1	2	2	4	2	12	0	2	1	1	32
12	NIGON, Adam	g	2-7	1-5	0-3	1	6	7	2	5	0	1	0	2	32
22	GREEN, Dorian	g	2-5	2-5	4-5	1	3	4	2	10	1	0	0	0	39
00	BOCAR BA, Mame		1-1	0-0	0-0	0	0	0	2	2	0	0	0	0	3
04	HORNUNG, Pierce		0-1	0-1	0-0	0	3	3	3	0	1	0	0	0	19
13	MCFARLAND, Andre		1-3	1-3	0-0	0	2	2	0	3	1	1	0	0	11
15	ANNESE, Mike		0-0	0-0	0-0	0	0	0	0	0	0	0	0	0	- 1
20	PERRY, Harvey		0-0	0-0	0-0	0	0	0	0	0	0	1	0	0	3
40	DUNN, Arin		0-1	0-1	0-0	0	0	0	0	0	0	0	0	0	1
44	SMITH, Greg		4-8	1-3	1-2	0	9	9	2	10	1	5	1	1	28
	Team					0	4	4				2			
	Totals		18-35	5-19	10-17	4	31	35	21	51	8	16	2	4	200

 FG % 1st Half:
 9-18
 50.0%
 2nd half:
 9-17
 52.9%
 Game:
 18-35
 51.4%

 3FG % 1st Half:
 3-11
 27.3%
 2nd half:
 2-8
 25.0%
 Game:
 5-19
 26.3%

 FT % 1st Half:
 0-2
 0.0%
 2nd half:
 10-15
 66.7%
 Game:
 10-17
 58.8%

Air Force 47 • 9-14, 1-9 MWC

		Total	3-Ptr		Re	boun	ds							
nn	Player	FG-FGA	FG-FGA	FT-FTA	Off	Def	Tot	PF	TP	Α	TO	Blk	Stl	Min
14	LYONS, Michael	3-5	1-2	0-0	0	4	4	2	7	1	4	0	2	28
50	PARKER, Grant	4-8	1-3	4-5	0	- 1	1	2	13	0	0	0	0	28
33	McLAIN, Mike	0-0	0-0	1-2	1	2	3	3	- 1	1	0	0	1	16
10	FLETCHER, Todd	1-5	1-5	0-0	0	0	0	3	3	3	1	0	1	26
35	WASHINGTON, Evan	3-13	0-4	3-6	4	4	8	- 1	9	3	0	0	2	35
05	FITZGERALD, Mike	0-2	0-2	0-0	0	1	1	1	0	0	0	0	0	9
20	FOW, Tom	1-3	1-2	2-2	0	3	3	3	5	0	0	0	0	15
22	MERRIEX, Avery	1-3	0-1	0-0	0	0	0	2	2	1	3	0	1	18
24	BROOKS, Derek	0-0	0-0	0-0	0	0	0	1	0	0	0	0	0	2
34	BROEKHUIS, Taylor	1-6	0-2	5-6	0	3	3	1	7	0	1	0	0	23
	Team				0	0	0							
	Totals	14-45	4-21	15-21	5	18	23	19	47	9	9	0	7	200

FG % 1st Half: 10-23 43.5% 2nd half: 4-22 18.2% Game: 14-45 31.1% 3FG % 1st Half: 2-9 22.2% 2nd half: 2-12 16.7% Game: 4-21 19.0% FT % 1st Half: 7-10 70.0% 2nd half: 8-11 72.7% Game: 15-21 71.4%

Officials: Scott Thornley, Mike Littlewood, Dan Chrisman Technical fouls: Colorado State-None. Air Force-None. Attendance: 1709

Points Pain	In Off
Poin	
Pain	Paint T/O
	T/O

BYU vs Colorado State 02/17/10 6:02 p.m. at Fort Collins, Colo. (Moby Arena)

BYU 92 • 24-3 (9-2)

		Total	3-Ptr		Re	boun	ds							
nn	Player	FG-FGA	FG-FGA	FT-FTA	Off	Def	Tot	PF	TP	Α	TO	Blk	Stl	Min
34	HARTSOCK, Noah f	3-4	0-0	6-6	2	10	12	3	12	2	- 1	2	0	32
54	MILES, Chris f	4-4	0-0	0-0	- 1	2	3	3	8	0	2	- 1	- 1	23
04	EMERY, Jackson g	6-10	2-3	2-3	- 1	3	4	3	16	- 1	2	0	- 1	22
23	HAWS, Tyler g	2-5	0-2	0-0	0	2	2	2	4	2	- 1	0	0	16
32	FREDETTE, Jimmer g	12-22	6-10	6-7	2	3	5	1	36	6	6	0	- 1	36
00	DAVIES, Brandon	0-1	0-0	0-2	0	0	0	1	0	- 1	0	0	0	6
01	ABOUO, Charles	1-2	1-2	0-0	0	7	7	2	3	- 1	0	0	- 1	16
10	LOYD, JR., Michael	0-2	0-2	0-0	0	0	0	1	0	0	- 1	0	- 1	10
12	MAGNUSSON, Logan	0-0	0-0	0-0	0	- 1	- 1	0	0	0	- 1	0	0	4
13	ZYLSTRA, Brock	0-0	0-0	0-0	0	- 1	- 1	0	0	0	- 1	0	0	2
15	ANDERSON, James	0-0	0-0	0-0	0	0	0	3	0	0	0	1	0	4
45	TAVERNARI, Jonathan	3-10	3-6	4-4	0	2	2	0	13	- 1	- 1	0	4	29
	Team				2	0	2							
	Totals	31-60	12-25	18-22	8	31	39	19	92	14	16	4	9	200

 FG % 1st Half:
 13-29
 44.8%
 2nd half:
 18-31
 58.1%
 Game:
 31-60
 51.7%

 3FG % 1st Half:
 6-13
 46.2%
 2nd half:
 6-12
 50.0%
 Game:
 12-25
 48.0%

 FT % 1st Half:
 6-9
 66.7%
 2nd half:
 12-13
 92.3%
 Game:
 18-22
 81.8%

Colorado State 70 • 15-10 (6-5)

			Total	3-Ptr		Re	boun	ds							
##	Player		FG-FGA	FG-FGA	FT-FTA	Off	Def	Tot	PF	TP	Α	TO	Blk	Stl	Min
01	FRANKLIN, Travis	f	3-9	0-0	8-14	2	5	7	3	14	5	2	0	0	29
10	BUSCH, Travis	f	4-7	0-0	2-2	1	0	- 1	1	10	0	2	- 1	- 1	20
32	OGIDE, Andy	f	5-10	0-0	3-5	1	5	6	1	13	2	- 1	- 1	2	26
12	NIGON, Adam	g	2-6	2-5	0-0	0	- 1	- 1	3	6	2	2	0	0	20
22	GREEN, Dorian	g	2-6	2-5	4-4	0	2	2	1	10	- 1	- 1	0	2	38
00	BOCAR BA, Mame		3-4	0-0	0-0	1	1	2	1	6	0	2	0	0	11
04	HORNUNG, Pierce		0-1	0-1	0-0	0	2	2	1	0	3	0	0	1	18
05	DEL BENE, Johnny		0-1	0-1	0-0	0	0	0	0	0	0	0	0	0	2
13	MCFARLAND, Andre		0-1	0-1	0-0	0	0	0	0	0	0	0	0	0	2
15	ANNESE, Mike		0-1	0-1	0-0	0	0	0	0	0	0	0	0	0	2
20	PERRY, Harvey		0-1	0-1	0-0	0	0	0	2	0	0	0	0	0	5
40	DUNN, Arin		0-1	0-1	0-0	0	0	0	0	0	0	0	0	0	2
44	SMITH, Greg		4-9	0-1	3-3	0	3	3	3	11	2	3	- 1	- 1	25
	Team					2	3	5							
	Totals		23-57	4-17	20-28	7	22	29	16	70	15	13	3	7	200
	FG % 1st Half: 7-23 30.4% FG % 1st Half: 0-5 0.0%			i-34 47.			23-57 4-17		0.4%						Deadball tebounds

Officials: Randy McCall, Winston Stith, Ruben Ramos

Score by periods	1st	2nd	Total
BYU	38	54	92
Colorado State	28	42	70

| In Off 2nd Fast | Points | Paint T/O | Chance Break | Bench BY 28 | 11 | 15 | 4 | 16 | CS | 28 | 11 | 7 | 6 | 17 |

Colorado State vs UNLV 02/20/10 3:00 PM at Tarkanian Court, Thomas & Mack Center

Colorado State 39 • 15-11, 6-6

		Total	3-Ptr		Re	boun	ds							
##	Player	FG-FGA	FG-FGA	FT-FTA	Off	Def	Tot	PF	TP	Α	TO	Blk	Stl	Min
01	FRANKLIN, Travis f	0-3	0-0	1-4	1	2	3	0	1	0	2	3	1	27
10	BUSCH, Travis f	1-5	0-0	3-4	0	0	0	1	5	- 1	0	0	0	15
32	OGIDE, Andy f	2-7	0-0	4-4	5	7	12	2	8	- 1	- 1	0	0	23
12	NIGON, Adam g	2-7	1-3	1-1	1	2	3	1	6	0	- 1	0	- 1	21
22	GREEN, Dorian g	2-7	2-5	0-0	0	- 1	1	2	6	1	2	0	0	34
00	BOCAR BA, Mame	0-0	0-0	1-2	1	2	3	0	- 1	0	0	0	0	7
	HORNUNG, Pierce	0-4	0-2	0-0	1	0	1	3	0	1	1	1	- 1	13
	DEL BENE, Johnny	0-0	0-0	0-0	0	- 1	- 1	0	0	0	0	0	0	2
13	MCFARLAND, Andre	2-5	2-4	0-0	0	0	0	0	6	0	0	0	0	14
15	ANNESE, Mike	1-2	1-1	0-0	0	0	0	1	3	0	2	0	0	9
20	PERRY, Harvey	0-2	0-1	0-0	0	2	2	2	0	0	- 1	0	0	13
	DUNN, Arin	0-1	0-1	0-0	0	0	0	0	0	0	- 1	0	0	3
44	SMITH, Greg	1-7	0-1	1-2	0	2	2	4	3	1	2	0	0	19
	Team				4	_ 1	5				2			
	Totals	11-50	6-18	11-17	13	20	33	16	39	5	15	4	3	200

FG % 1st Half: 4-25 16.0% 2nd half: 7-25 28.0% Game: 11-50 22.0% 3FG % 1st Half: 3-7 42.9% 2nd half: 3-11 27.3% Game: 6-18 33.3% FT % 1st Half: 5-8 62.5% 2nd half: 6-9 66.7% Game: 11-17 64.7%

UNI V 70 • 20-7 8-5

		Total	3-Ptr		Re	boun	ds							
##	Player	FG-FGA	FG-FGA	FT-FTA	Off	Def	Tot	PF	TP	Α	TO	Blk	Stl	Min
22	STANBACK, Chace f	4-9	3-3	1-2	1	2	3	4	12	0	0	2	0	23
44	SANTEE, Darris f	1-1	0-0	0-0	0	3	3	2	2	- 1	2	0	- 1	12
00	BELLFIELD, Oscar g	3-5	1-2	2-2	1	2	3	0	9	4	2	0	0	22
03	MARSHALL, Anthony g	5-5	0-0	2-2	2	8	10	1	12	0	- 1	0	1	26
33	WILLIS, Tre'Von g	2-6	1-3	6-6	0	3	3	2	11	3	2	0	- 1	27
02	WALLACE, Kendall	4-8	3-6	0-0	0	2	2	2	11	- 1	- 1	0	0	23
10	NORMAN, Tyler	0-0	0-0	0-0	0	- 1	- 1	1	0	0	- 1	1	0	3
12	MASSAMBA, Brice	2-3	0-0	3-4	0	3	3	2	7	- 1	- 1	5	0	25
14	HANNI, Todd	0-0	0-0	0-0	0	0	0	0	0	0	0	0	0	3
15	MARTINEZ, Mychal	0-2	0-0	0-0	0	0	0	0	0	0	0	0	0	3
20	JONES, Steve	0-2	0-1	1-2	1	- 1	2	0	1	0	0	0	- 1	14
31	HAWKINS, Justin	2-7	0-1	1-2	0	3	3	0	5	2	- 1	0	2	19
	Team				3	_ 1	4							
	Totals	23-48	8-16	16-20	8	29	37	14	70	12	11	8	6	200

FG % 1st Half: 15-26 57.7% 2nd half: 8-22 36.4% Game: 23-48 47.9% 3FG % 1st Half: 5-9 55.6% 2nd half: 3-7 42.9% Game: 8-16 50.0% FT% 1st Half: 5-7 71.4% 2nd half: 11-13 84.6% Game: 16-20 80.0%

Officials: Mike Reed, Duane Allen, Kevin Brill Technical fouls: Colorado State-None. UNLV-None. Attendance: 13626

Score by periods	1st	2nd	Total
Colorado State	16	23	39
UNLV	40	30	70

| In Off 2nd Fast | Points | Paint | T/O Chance | Break | Bench | CS | 6 | 1 | 11 | 0 | 13 | 13 | LV | 20 | 17 | 6 | 4 | 24 |

Johnny Del Bene



New Mexico vs Colorado State 02/23/10 8:02 p.m. at Fort Collins, Colo. (Moby Arena)

Now	Movico	72.	26 2	1122	MINIC

			rotai	3-Ptf	Rebounds										
nα	Player		FG-FGA	FG-FGA	FT-FTA	Off	Def	Tot	PF	TP	Α	TO	Blk	Stl	Min
00	HARDEMAN, A.J.	f	0-1	0-0	0-0	2	4	6	4	0	0	3	1	0	16
30	MARTINEZ, Roman	f	6-13	4-8	1-2	6	6	12	2	17	2	2	1	0	36
01	HOBSON, Darington	g	3-11	1-3	8-12	5	5	10	3	15	3	1	0	3	36
05	GARY, Dairese	g	7-16	2-5	7-7	0	3	3	2	23	2	2	0	2	36
23	MCDONALD, Phillip	g	2-8	0-3	6-8	2	3	5	2	10	1	1	0	0	30
03	DENNIS, Curtis		0-0	0-0	0-0	0	0	0	0	0	0	- 1	0	0	4
04	ADAMS, Chad		0-0	0-0	0-0	0	1	1	1	0	0	0	0	0	9
11	GARTH, Nate		0-4	0-2	0-0	0	0	0	1	0	1	1	0	0	7
13	FENTON, Jamal		1-2	1-1	0-0	1	0	1	1	3	0	1	0	1	7
15	BROWN, Will		2-2	0-0	0-1	1	2	3	4	4	0	4	1	0	19
	Team					2	1	3							
	Totals		21-57	8-22	22-30	19	25	44	20	72	9	16	3	6	200
31	FG % 1st Half: 11-27 40.7% FG % 1st Half: 3-11 27.3% FT % 1st Half: 4-7 57.1%	2r	d half: 5-	-30 33.3 -11 45.5 -23 78.3	5% Gar	ne:	21-57 8-22 22-30	3	5.8% 5.4% 3.3%						Deadball ebounds 5

Colorado State 66 • 15-12 (6-7 MWC)

		Total 3-Ptr Rebour				boun	ds								
na	Player		FG-FGA	FG-FGA	FT-FTA	Off	Def	Tot	PF	TP	Α	TO	Blk	Stl	Min
01	FRANKLIN, Travis	f	3-6	0-0	1-6	3	3	6	0	7	3	2	0	1	28
10	BUSCH, Travis	f	1-4	0-0	0-0	0	3	3	2	2	0	0	0	0	13
32	OGIDE, Andy	f	3-8	0-0	6-6	3	3	6	4	12	1	2	0	2	26
12	NIGON, Adam	g	6-14	6-13	5-5	2	1	3	4	23	2	0	1	1	30
22	GREEN, Dorian	g	3-8	2-4	3-4	0	1	1	4	11	6	3	1	0	40
00	BOCAR BA, Mame		0-0	0-0	0-0	0	0	0	2	0	0	1	0	1	5
04	HORNUNG, Pierce		1-3	0-1	0-0	1	3	4	4	2	1	2	0	1	21
20	PERRY, Harvey		1-3	0-0	0-0	0	1	1	3	2	0	1	1	1	14
44	SMITH, Greg		2-6	1-3	2-4	1	4	5	2	7	0	1	1	0	23
	Team					2	1	3				2			
	Totals		20-52	9-21	17-25	12	20	32	25	66	13	14	4	7	200
31	FG % 1st Half: 10-24 41.7% FG % 1st Half: 4-10 40.0% FT % 1st Half: 8-12 66.7%	21	nd half: 5	0-28 35. -11 45. -13 69.	5% Gar	me:	20-52 9-21 17-25	4	8.5% 2.9% 8.0%						Deadball ebounds 3

Officials: David Hall, Kelly Self, Chris Rastatter Technical fouls: New Mexico-None. Colorado State-None. Attendance: 4303

Score by periods	1st	2nd	Total
New Mexico	29	43	72
Colorado State	32	34	66

Colorado State vs TCU

02/27/10 7:30pm at Ft. Worth, Texas (Daniel-Meyer Coliseum)

Colorado State 67 • 15-13 (6-8 MWC)

		Total	3-Ptr		Re	boun	ds							
nn	Player	FG-FGA	FG-FGA	FT-FTA	Off	Def	Tot	PF	TP	Α	TO	Blk	Stl	Min
01	FRANKLIN, Travis f	4-10	0-0	4-7	2	3	5	2	12	2	1	0	0	33
10	BUSCH, Travis f	3-8	0-1	1-4	1	4	5	0	7	2	1	0	1	33
32	OGIDE, Andy f	8-9	1-1	2-2	5	10	15	4	19	2	4	0	1	34
12	NIGON, Adam g	4-12	1-9	0-0	1	- 1	2	3	9	2	- 1	- 1	0	28
22	GREEN, Dorian g	4-4	2-2	4-4	0	2	2	3	14	4	2	0	0	36
00	BOCAR BA, Mame	0-0	0-0	0-0	0	0	0	1	0	0	0	0	0	4
04	HORNUNG, Pierce	2-2	0-0	0-0	0	2	2	5	4	0	1	0	0	12
13	MCFARLAND, Andre	0-2	0-1	0-0	0	0	0	0	0	0	2	0	0	7
20	PERRY, Harvey	0-1	0-0	0-0	0	0	0	0	0	0	1	- 1	0	4
44	SMITH, Greg	1-2	0-1	0-0	0	2	2	3	2	2	1	0	0	9
	Team				1	0	1							
	Totals	26-50	4-15	11-17	10	24	34	21	67	14	14	2	2	200
	G % 1st Half: 12-22 54.5% 2	nd half: 14	1-28 50.			26-50		2.0%						Deadball

TCU 73 • 13-16 (5-9 MWC)

		Total	3-Ptr		Re	boun	ds							
nn	Player	FG-FGA	FG-FGA	FT-FTA	Off	Def	Tot	PF	TP	Α	TO	Blk	Stl	Min
13	RUZGAS, Edvinas f	4-8	1-1	4-5	1	1	2	0	13	1	0	0	2	38
15	BULJAN, Zvonko o	6-10	2-3	3-7	3	8	11	4	17	2	0	0	0	30
05	MOSS, Ronnie g	3-10	1-1	1-2	0	- 1	1	4	8	4	2	0	0	31
22	MITCHEM, Keion g	2-3	1-2	2-2	0	0	0	4	7	2	2	0	2	21
24	BUTLER, Kevin g	0-4	0-0	4-4	2	3	5	2	4	0	1	1	0	22
12	LANCON, Logan	0-0	0-0	0-0	0	0	0	0	0	0	0	0	0	1
25	HILL, Greg	5-7	2-4	4-7	0	2	2	1	16	- 1	1	0	1	27
33	GREEN, Garlon	2-4	0-1	4-6	1	2	3	-1	8	2	0	0	3	30
	Team				0	1	1				1			
	Totals	22-46	7-12	22-33	7	18	25	16	73	12	7	1	8	200

Officials: Verne Harris, Mike Giarratano, Brent Dugas Technical fouls: Colorado State-None. TCU-None. Attendance: 4887

Score by periods	1st	2nd	To
Colorado State	31	36	6

	In	Off	2nd	Fast	
Points	Paint	T/O	Chance	Break	Bench
CS	36	6	13	0	6
TC	28	16	7	6	24

Colorado State vs San Diego State 03-03-10 7:32 pm PST at Viejas Arena at Aztec Bowl

Colorado State 55 • 15-14 (6-9 MWC)

			Total	3-Ptr		Re	boun	ds							
88	Player		FG-FGA	FG-FGA	FT-FTA	Off	Def	Tot	PF	TP	Α	TO	Blk	Stl	Min
01	FRANKLIN, Travis	f	1-5	0-0	4-8	2	0	2	3	6	0	2	0	0	25
10	BUSCH, Travis	f	5-9	1-1	0-0	2	2	4	0	11	2	1	0	0	22
32	OGIDE, Andy	f	8-12	0-2	2-4	4	5	9	1	18	- 1	2	0	0	29
12	NIGON, Adam	g	2-9	0-1	0-0	1	2	3	1	4	2	2	1	4	27
22	GREEN, Dorian	g	0-4	0-4	0-0	1	1	2	2	0	3	3	0	1	33
00	BOCAR BA, Mame		3-3	0-0	1-2	2	1	3	1	7	1	0	0	0	14
04	HORNUNG, Pierce		1-3	0-1	0-0	2	0	2	3	2	1	1	0	1	13
13	MCFARLAND, Andre		0-0	0-0	0-0	0	1	1	0	0	0	0	0	0	7
15	ANNESE, Mike		1-2	1-1	0-0	0	0	0	1	3	1	0	0	0	7
20	PERRY, Harvey		0-1	0-0	0-0	0	0	0	1	0	0	0	0	0	6
44	SMITH, Greg		1-7	0-4	2-2	0	4	4	3	4	1	2	0	0	17
	Team					1	1	2				1			
	Totals		22-55	2-14	9-16	15	17	32	16	55	12	14	1	6	200

FG % 1st Half: 9-24 37.5% 2nd half: 13-31 41.9% Game: 22-55 40.0% 3FG % 1st Half: 0-4 0.0% 2nd half: 2-10 20.0% Game: 2-14 14.3% FT % 1st Half: 1-4 25.0% 2nd half: 8-12 66.7% Game: 9-16 56.3%

San Diego State 68 • 21-8 (10-5 MWC)

		Total	3-Ptr		Re	boun	ds							
00	Player	FG-FGA	FG-FGA	FT-FTA	Off	Def	Tot	PF	TP	Α	TO	Blk	Stl	Min
04	THOMAS, Malcolm f	3-5	0-0	4-6	3	5	8	2	10	5	4	2	0	32
15	LEONARD, Kawhi f	5-13	0-1	4-4	4	11	15	1	14	3	2	0	1	35
32	WHITE, Billy f	3-4	0-0	1-2	1	0	1	3	7	0	2	0	1	28
23	GAY, D.J. g	5-7	4-6	2-2	0	2	2	0	16	4	3	0	0	39
40	DAVIS, Kelvin g	3-12	2-10	0-0	0	2	2	3	8	0	0	- 1	1	25
05	CARLWELL, Brian	2-3	0-0	2-2	1	0	1	3	6	1	1	1	1	19
22	TAPLEY, Chase	2-4	2-4	0-0	0	1	1	1	6	2	3	1	1	21
33	KNELLER, Ben	0-0	0-0	1-2	0	0	0	0	1	0	0	0	0	1
	Team				1	1	2							
	Totals	22.40	0.21	1/110	10	22	22	12	60	15	15	- 6	- 6	200

FG % 1st Half: 14-30 46.7% 2nd half: 9-18 50.0% Game: 23-48 47.9% 3FG % 1st Half: 5-12 41.7% 2nd half: 3-9 33.3% Game: 8-21 38.1% FT% 1st Half: 0-0 0.0% 2nd half: 14-18 77.8% Game: 14-18 77.8%

Officials: Randy McCall Winston Stith Mike Littlewood Technical fouls: Colorado State-None. San Diego State-None. Attendance: 8043

Score by periods	1st	2nd	Total
Colorado State	19	36	55
San Diego State	33	35	68

Utah vs Colorado State

03/06/10 1:32 p.m. at Fort Collins. Colo. (Moby Arena)

Utah 67 • 14-16 (7-9 MWC)

			Total	3-Ptr		Re	boun	ds							
au.	Player		FG-FGA	FG-FGA	FT-FTA	Off	Def	Tot	PF	TP	Α	TO	Blk	Stl	Min
32	GLOVER, Shawn	f	1-2	0-1	0-0	0	0	0	2	2	0	- 1	0	0	10
42	WASHBURN, Jason	С	4-6	0-0	2-2	0	5	5	5	10	0	- 1	2	3	24
02	TAVITA, Jace	g	0-1	0-1	1-2	1	- 1	2	2	- 1	0	- 1	0	0	15
03	HENDERSON, Marshall	g	4-10	1-5	9-10	1	3	4	0	18	2	3	0	2	32
05	DRCA, Luka	g	0-3	0-2	4-4	- 1	- 1	2	5	4	2	- 1	0	0	32
00	HINES, Chris		4-11	3-6	1-3	1	- 1	2	4	12	- 1	3	0	-1	27
01	WATKINS, Jay		5-7	0-0	5-8	4	3	7	4	15	- 1	- 1	0	0	28
10	SMITH, Tre		1-4	1-1	1-2	0	- 1	- 1	3	4	- 1	- 1	0	0	14
13	READ, Matt		0-0	0-0	0-0	0	0	0	1	0	0	0	0	0	6
15	BROWN, Carlon		0-3	0-2	1-2	0	2	2	5	- 1	0	- 1	0	0	12
	Team					2	2	4				- 1			
	Totals		19-47	5-18	24-33	10	19	29	31	67	7	14	2	6	200

FG % 1st Half: 9-23 39.1% 2nd half: 10-24 41.7% Game: 19-47 40.4% 3FG % 1st Half: 2-9 22.2% 2nd half: 3-9 33.3% Game: 5-18 27.8% FT % 1st Half: 7-10 70.0% 2nd half: 17-23 73.9% Game: 24-33 72.7%

Colorado State 76 • 16-14 (7-9 MWC)

-	0.000 0.000 10 14 (1 0	••••	,													
			Total	3-Ptr		Re	boun	ds								
an	Player		FG-FGA	FG-FGA	FT-FTA	Off	Def	Tot	PF	TP	Α	TO	Blk	Stl	Min	
01	FRANKLIN, Travis	f	5-6	0-0	6-11	0	0	0	5	16	2	4	0	2	24	
10	BUSCH, Travis	f	4-8	0-0	4-5	2	0	2	4	12	2	3	0	0	22	
32	OGIDE, Andy	f	2-7	0-0	6-8	2	5	7	4	10	0	0	0	0	28	
12	NIGON, Adam	g	0-3	0-1	4-4	0	5	5	2	4	- 1	2	1	1	25	
22	GREEN, Dorian	g	1-5	0-2	3-4	0	4	4	3	5	- 1	- 1	0	0	35	
00	BOCAR BA, Mame		4-4	0-0	1-1	0	2	2	0	9	0	0	0	1	13	
04	HORNUNG, Pierce		1-1	0-0	0-0	3	3	6	4	2	0	0	0	- 1	18	
15	ANNESE, Mike		1-1	1-1	4-4	0	- 1	- 1	2	7	0	0	0	-1	6	
20	PERRY, Harvey		0-0	0-0	1-2	0	0	0	0	- 1	- 1	0	1	0	3	
44	SMITH, Greg		4-10	0-1	2-4	2	0	2	1	10	- 1	- 1	0	0	26	
	Team					1	2	3								
	Totals		22-45	1-5	31-43	10	22	32	25	76	8	11	2	6	200	

FG % 1st Half: 11-25 44.0% 2nd half: 11-20 55.0% Game: 22-45 48.9% 3FG % 1st Half: 1-3 33.3% 2nd half: 0-2 0.0% Game: 15 20.0% FT % 1st Half: 12-16 75.0% 2nd half: 19-27 70.4% Game: 31-43 72-1%

Technical fouls: Utah-None. Colorado State-None. Attendance: 3832

Score by periods	1st	2nd	Total		In	Off
Utah	27	40	67	Points	Paint	T/C
Colorado State	35	41	76	UT	18 32	12

Colorado State vs San Diego State

03/11/10 2:30 p.m. at Las Vegas, Nev. (Thomas & Mack Center)

Colorado State 71 • 16-15

		Total	3-Ptr		Re	boun	ds							
na	Player	FG-FGA	FG-FGA	FT-FTA	Off	Def	Tot	PF	TP	Α	TO	Blk	Stl	Min
01	FRANKLIN, Travis f	3-5	0-0	3-5	4	3	7	4	9	3	1	0	2	30
10	BUSCH, Travis f	2-6	0-1	1-2	3	3	6	1	5	1	0	0	1	29
32	OGIDE, Andy f	3-4	0-0	0-0	1	3	4	3	6	1	2	0	0	9
12	NIGON, Adam g	7-12	4-7	0-0	1	1	2	2	18	1	4	0	0	34
22	GREEN, Dorian g	4-9	2-3	2-3	0	1	1	1	12	4	2	- 1	1	39
00	BOCAR BA, Mame	4-9	0-0	1-1	3	2	5	4	9	0	1	0	0	24
04	HORNUNG, Pierce	1-4	1-1	0-0	1	0	1	3	3	1	1	0	1	15
13	MCFARLAND, Andre	1-2	0-1	0-0	1	0	- 1	0	2	1	1	0	0	3
15	ANNESE, Mike	0-0	0-0	0-0	0	0	0	0	0	1	0	0	0	1
44	SMITH, Greg	3-6	1-2	0-0	0	1	- 1	0	7	2	4	- 1	1	16
	Team				2	0	2	1			1			
	Totals	28-57	8-15	7-11	16	14	30	19	71	15	17	2	6	200

FG % 1st Half: 14-30 46.7% 2nd half: 14-27 51.9% Game: 28-57 49.1% 3FG % 1st Half: 4-9 44.4% 2nd half: 4-6 66.7% Game: 8-15 53.3% FT % 1st Half: 1-3 33.3% 2nd half: 6-8 75.0% Game: 7-11 63.6%

Rehounds

San Diego State 72 • 23-8

na	Player	FG-FGA	FG-FGA	FT-FTA	Off	Def	Tot	PF	TP	Α	TO	Blk	Stl	Min
04	THOMAS, Malcolm f	6-8	0-0	3-6	4	3	7	2	15	4	3	3	0	35
15	LEONARD, Kawhi f	6-15	0-3	0-0	3	3	6	5	12	2	2	1	3	26
32	WHITE, Billy f	6-11	0-0	3-6	2	2	4	1	15	3	2	0	3	31
23	GAY, D.J. g	1-5	0-3	5-6	0	2	2	2	7	3	2	0	0	40
40	DAVIS, Kelvin g	0-2	0-2	0-2	0	0	0	2	0	1	1	0	2	22
03	SHELLEY, Tyrone	1-2	0-0	1-1	0	0	0	2	3	1	1	0	1	12
05	CARLWELL, Brian	1-1	0-0	3-4	0	4	4	3	5	0	2	1	0	13
22	TAPLEY, Chase	6-7	1-2	2-3	1	2	3	1	15	2	0	0	0	21
	Team				1	0	1							
	Totals	27-51	1-10	17-28	11	16	27	18	72	16	13	5	9	200

Total 3-Ptr

Officials: Eric Curry, Dan Chrisman, Ken Nielson Technical fouts: Colorado State-BOCAR BA, Mame; OGIDE, Andy; TEAM. San Diego

Technical fouls: Colorado State-BOCAR BA, Mame; OGIDE, And State-None.
Attendance: 11031
2010 Mountain West Conference
Quaterfinal 2: San Diego State Advances
Ogide Ejected - Intentional Flagrant Technical Foul at 6:27 (1st)

Score by periods	1st	2nd	Total
Colorado State	33	38	71
San Diego State	41	31	72

Colorado State vs Morehead State 03/17/10 9 p.m. at Morehead, Kv. (Johnson Arena)

Colorado State 60 • 16-16

		Total	3-PII		Rei	boun	us							
au.	Player	FG-FGA	FG-FGA	FT-FTA	Off	Def	Tot	PF	TP	Α	TO	Blk	Stl	Min
01	FRANKLIN, Travis *	5-5	0-0	0-3	1	3	4	1	10	2	3	0	2	29
10	BUSCH, Travis *	2-5	0-0	0-1	0	0	0	0	4	1	2	0	1	26
12	NIGON, Adam *	5-7	3-5	0-0	0	2	2	4	13	2	3	1	5	26
22	GREEN, Dorian *	4-8	4-8	0-0	- 1	1	2	3	12	5	4	0	0	38
32	OGIDE, Andy *	5-9	0-0	3-6	2	5	7	3	13	3	2	0	3	29
00	BOCAR BA, Mame	1-2	0-0	0-1	0	1	- 1	1	2	0	0	0	1	12
04	HORNUNG, Pierce	0-2	0-0	0-0	0	2	2	2	0	1	1	0	0	17
13	MCFARLAND, Andre	0-0	0-0	0-0	0	0	0	0	0	0	0	0	0	2
15	ANNESE, Mike	2-3	0-0	0-0	0	0	0	2	4	0	2	0	1	8
20	PERRY, Harvey	0-2	0-1	0-0	0	2	2	1	0	0	0	0	0	6
40	DUNN, Arin	1-2	0-1	0-0	0	0	0	0	2	0	1	0	0	2
44	SMITH, Greg	0-1	0-0	0-0	0	0	0	2	0	0	3	0	0	5
	Team				1	0	1							
	Totals	25-46	7-15	3-11	5	16	21	19	60	14	21	1	13	200

FG % 1st Half: 14-23 60.9% 2nd half: 11-23 47.8% Game: 25-46 54.3% 3FG % 1st Half: 5-7 71.4% 2nd half: 2-8 25.0% Game: 7-15 46.7% FT % 1st Half: 2-6 33.3% 2nd half: 1-5 20.0% Game: 3-11 27.3%

Morehead State 74 • 24-10

		rotai	3-PII		Re	Douri	us							
a n	Player	FG-FGA	FG-FGA	FT-FTA	Off	Def	Tot	PF	TP	Α	TO	Blk	Stl	Min
01	STALLWORTH, Maze *	2-5	2-3	1-3	2	1	3	4	7	2	3	0	1	30
13	PROFFITT, Ty *	3-3	2-2	0-0	0	0	0	2	8	2	2	0	0	18
22	HARPER, Demonte *	4-10	1-4	3-4	0	3	3	2	12	3	3	0	2	30
24	PETERSON, Steve *	0-5	0-1	0-0	0	2	2	1	0	4	1	0	0	24
35	FARIED, Kenneth *	8-11	0-0	7-9	5	10	15	2	23	0	3	- 1	3	31
11	HILL, Terrance	4-5	3-4	2-2	1	1	2	1	13	3	4	0	2	26
15	SHINGLES, Brandon	1-1	1-1	0-0	0	0	0	1	3	0	2	0	1	6
34	GOODMAN, Sam	3-5	0-0	0-0	0	0	0	1	6	2	1	0	2	25
45	SIMMONS, Les	1-2	0-0	0-2	1	3	4	1	2	0	2	0	1	10
	Team				1	1	2							
	Totals	26-47	9-15	13-20	10	21	31	15	74	16	21	- 1	12	200


FG % 1st Half: 17-26 65.4% 2nd half: 9-21 42.9% Game: 26-47 55.3% 3FG % 1st Half: 7-10 70.0% 2nd half: 2-5 40.0% Game: 9-15 60.0% FT % 1st Half: 3-5 60.0% 2nd half: 10-15 66.7% Game: 13-20 65.0%

Officials: Brent Hampton, Brian Shea, Jerry Heater Technical fouls: Colorado State-None. Morehead State-None. Attendance: 1612 2010 COLLEGE BASKETBALL INVITATIONAL - OPENING ROUND

Score by periods	1st	2nd	Total
Colorado State	35	25	60
Morehead State	44	30	74



Rams Basketball Legacy



Colorado State Rich In Tradition

Rams basketball history can be traced from A to Z: Donald Abbot to Robert Zimdahl. From Boyd Grant, the only player in school history to later serve as the Rams' head coach, to Lonnie Wright, an all-star guard for the Rams in the 1960s who competed for a spot on the Olympic Team.

Wright was the first athlete in history to compete in professional football (Denver Broncos, AFL) and professional basketball (Denver Rockets, ABA) simultaneously.

Then there is the legend of Bill Green, the school's first basketball All-American, who concluded his playing career in 1963 and was a first-round draft choice by the Boston Celtics. Green, who despised air travel, passed on a pro career to instead chase his educational dreams. He earned

a master's degree, then a doctorate and was a decorated teacher and administrator.

Until his death in 1994, Green was regarded as one of the nation's foremost educators in his position at a middle school in The Bronx, N.Y.

In The Beginning...

Any and all discussions involving Rams basketball history begin with legendary coach Jim Williams.

For 26 seasons, Williams roamed the sidelines at Colorado State. Depending on the need and the case, Williams coddled, coerced, shoved, pushed, forced and massaged the school's basketball program into one of the finest in the nation.

Williams was an innovator, a basketball devotee, when he arrived in Fort Collins in time for the 1954-55 season. Williams followed Bill Strannigan, who left for Iowa State after having guided Colorado State to its first-ever NCAA berth in 1954.

Williams had finished a hitch in the military when he moved to Ephraim, Utah, as a football and basketball coach. He stayed there until coming over the Rockies to take control of Colorado State's program.

One of the players who joined him in Fort Collins was a slender, talented scoring guard named Boyd Grant. After helping the Rams succeed as


a player, Grant stayed on as an assistant to Williams for several years.

Grant returned as head coach in 1988 to lead the Rams to a third-place NIT finish and back-to-back conference championships and NCAA appearances.

In 26 seasons, Williams put the program on college basketball's map. The Rams won 352 games and played in the NCAA tournament four times and the NIT twice. Williams' teams played 635 games under his watch - almost 30 percent of the school's total entering the 2009-10 season.


In 1969, he guided Colorado State to the final eight of the NCAA tournament. Following a first-round victory over Dayton, the Rams defeated in-state rival Colorado, 64-56, in the regional semifinals in Manhattan, Kan. Two days later, the team narrowly missed a chance to make the school's first-ever Final Four trip, losing to Drake, 84-77.

During his career, Williams guided Colorado State to four NCAA and two NIT appearances, including the glorious '69



[80]

Rams Basketball Legacy



season. He won more games, 352, than any college basketball coach at any level in state history.

Williams' career at Colorado State wasn't simply about wins and losses. It was about building a program, as he served as athletic director when the school began construction of Hughes Stadium and Moby Arena.

Names like Chuck Newcomb, Stan Albert, Mike Childress, Gary Rhoades, Rudy Carey, Eddie Hughes, Tim Hall, Rick Fisher, Cliff Shegogg, and the Kerr twins, Lloyd and Floyd, all bring to mind the many who etched their names among the prominent figures in Rams history.

Let it be noted that Williams stood toe-to-toe with UCLA's blossoming basketball program and its coach, John Wooden. Colorado State attracted national attention with the challenging schedules Williams put before his team, including annual dates with UCLA.

Grant Makes A Return...

For 35 years, Boyd Grant's heart had been in Fort Collins.

Grant followed his heart back to Fort Collins in 1988 to rejuvenate the Rams' basketball fortunes.

He wasted little time in restoring the pride, tradition, and excellence that had existed during his previous time with the program.

Grant in 1988 guided the Rams to 23 wins and a thirdplace finish in the NIT. It was the first time in two decades that Colorado State had been involved in postseason competition.

The Rams simply didn't finish the season with 23 victories. Grant and the Rams brought the madness back to Moby.



Once invited to the NIT, the Rams played three home games before overflow crowds in Moby Arena and then traveled to New York City and Madison Square Garden for the semifinals. Following a last-second loss to Ohio State in the semifinals, the Rams defeated Boston College, finishing with a 22-13 record.

In 1989, Grant and the Rams, behind the play of all-star forward Pat Durham and shooting ace Joel Tribelhorn, won a school-record 11 consecutive games and, in the process, Colorado State's first-ever WAC title.

A week later, the journey continued when the Rams routed Florida of the SEC, 68-48, in the first round of the NCAA tournament before losing to Syracuse, a squad featuring five future NBA players in the starting lineup. The Rams

Colorado State University Basketball [81]

Rams Basketball Legacy



finished with a 23-10 record, setting a record for most wins in a season in school history.

Grant and the Rams weren't finished. Their encore included another WAC title in 1990 and a trip to the NCAA tournament. Alabama defeated the Rams in the first round, but not before Colorado State had enjoyed a third consecutive 20-win season with a 21-9 final record.\

Grant won 81 games in four seasons, averaging more than 20 victories per season in returning Colorado State's program to elite status.

He was followed along the sidelines by Stew Morrill, who

in seven seasons won 20 games twice and guided Colorado State to a pair of NIT appearances. Morrill and his staff helped continue the resurgence of Colorado State's program that began with Grant's return to Moby Arena.

Back to the Future...

Dale Layer took over the Colorado State program in 2001, intent on nurturing growth and respecting the history that has embodied the program for a century.

Layer was no stranger to Colorado State's program, having spent two seasons as an assistant during a time the Rams won 37 games - 24 in Moby Arena - and achieved an NIT final eight berth.

In 1999, Colorado State shocked the basketball world by winning 19 games with a team returning only two seniors and one starter. The Rams advanced to the final eight of the NIT behind the play of senior leaders Milt Palacio and Andre McKanstry. Palacio turned in his Colorado State jersey for a career in the NBA.

The Rams, in the postseason for the second year in a row and fourth time in a decade, dispatched Mississippi State, 69-56, to advance to the second round.


Colorado State faced in-state rival Colorado before a capacity crowd in Moby Arena. Shaking off a double-digit first-half deficit, the Rams moved to the final eight of the tournament with a convincing 86-76 victory in one of the most emotional games in school history. The rivals, separated by only 50 miles, met in the postseason for the first time since the 1969 classic in the NCAA tournament.

A year later, the Rams won 18 games led by the stalwart play of Ceedric Goodwyn. He was the only player in the Mountain West Conference to score in double figures every game, and like Palacio, was destined for a professional career. Twice during the season the Rams defeated nationally ranked teams, including UCLA and Utah, and at one point had a streak of 11 consecutive victories over Front Range rivals.


In 2003 the Rams claimed their first conference title in 13 years. Brian Greene hit a running jumper against UNLV with only seconds remaining to take a one-point lead over the Rebels and earn a trip to the NCAA tournament.

In 2006 Jason Smith was named as Colorado State's first ever all-Mountain West Conference first-team selection.

The Rams won 17 games and Smith earned all-Mountain West first-team honors for the second consecutive season in 2006-07. Smith was chosen by the Miami Heat with the 20th overall pick in the 2007 NBA Draft.



[82]



SANTA CLARA 73. COLORADO STATE 50

Corvallis, Ore. - In the first round of the NCAA tournament, on March 12, 1954, Colorado State lost to Santa Clara 73-50. At halftime, Santa Clara led Colorado State 44-27 and, although scoring was close in the second half, Santa Clara's first half lead proved to be insurmountable. Two of Colorado State's players scored in double figures with Dennis Stuehm leading Colorado State with 18 points and Ronald Caylor adding 11.

IDAHO STATE 62, COLORADO STATE 57

Corvallis, Ore. - 1954

OKLAHOMA CITY 70, COLORADO STATE 67

Lubbock, Texas - On March 9, 1963, in the first round of the NCAA tournament, Colorado State dropped a first round game to Oklahoma City University by a score of 70-67. During the first half of the game, Colorado State went on a 19-5 run to lead 42-31 at halftime and kept the lead through most of the second half, but lost the lead with 42 seconds left in the game. CSU could not regain the lead and lost 70-67. Four of Colorado State's players scored in double figures, led by Bill Green who had a double-double with 19 points, 12 rebounds. CSU's other top scorers included Terry Matthews with 17 points, Dave Sigafoos with 12 points, and Gary Anderson with 10 points. Brian Etheridge led Colorado State with 15 rebounds

OKLAHOMA CITY 78, COLORADO STATE 70

Lubbock, Texas - In the first round of the NCAA tournament, on March 8, 1965, Colorado State was defeated by Oklahoma City University by a score of 78-70. Colorado State kept it close throughout the first half, but trailed 36-32 at halftime. Colorado State was down the entire second half of the game. With 51 seconds left in the game CSU tied the game up 68-68, but couldn't make a shot before Oklahoma City scored the winning basket with one second left in the game. Colorado State's Sonny Bustion had a double-double with 30 points, 20 rebounds. Two other CSU players scored in double figures: Dick Vidakovich scored 13 points, and William Westoby scored 12.

HOUSTON 82. COLORADO STATE 76

Wichita, Kan. - On March 7, 1966, Colorado State was defeated 82-76 by Houston University in the first round of the NCAA tournament. Colorado State trailed the entire first half, and headed to the locker room down 44-35 at halftime. In the second half, CSU went on a few short runs to keep the game close but with one minute left in regulation, CSU tried to go on a quick run to continue on in the playoffs but fell short and lost by a score of 82-76. Five of CSU's players scored in the double digits. Bobby Rule led the team with 18 points while Lonnie Wright was the second leading scorer with 17 points. Other top scorers were: Dick Vidakovich with 14 points, Richard Fines with 11 points, and Dale Schlueter who had a double-double with 11 points and 19 rebounds.

COLORADO STATE 52, DAYTON 50

Fort Worth, Texas - On March 8, 1969, in the first round of the NCAA tournament, Colorado State beat the University of Dayton 52-50 earning its first-ever NCAA Tournament victory. Colorado State used a 17-9 first half run to lead by a score of 27-23 at halftime. In the second half of the game, the lead switched back and forth between the two teams seven times and with three minutes left in the game, the score was tied 49-49. Colorado State made two free throws and that was all CSU needed to clinch a spot in the second round. Colorado State went on to win the game 52-50. Colorado State's leading scorers were: Lloyd Kerr with 17 points, Clifford Shegogg with 12 points, and Floyd Kerr with 11 points.

COLORADO STATE 64. COLORADO 56

Manhattan, Kan. - In the second round of the NCAA tournament, on March 13, 1969, Colorado State defeated the University of Colorado, by a score of 64-56. The first half of the game was a close one, but Colorado State scored four points in the last 42 seconds of the half to lead 28-27 at halftime. Colorado State allowed Colorado to score the first three points in the second half but tied the game up in the next few seconds and never looked back. Colorado State outscored CU 14 to 10 in the last four minutes of the game and went on to win the game 64-56, landing them a spot in the NCAA Midwest Regional Finals. Colorado State had four major contributors to the win. Clifford Shegogg led the team with 20 points, Floyd Kerr scored 14, Lloyd Kerr scored 12 points, and Michael Davis had a double-double with 10 points and 13 rebounds.

NCAA Tournament History

DRAKE 84. COLORADO STATE 77

Manhattan, Kan. - On March 15, 1969, Colorado State competed against Drake in the NCAA Midwest Regional Finals, but lost by a score of 84-77. The first half of this regional finals game was neck and neck. The teams went into their locker rooms at halftime, with Drake holding a narrow 38-37 lead. The second half was much like the first. The teams were neck and neck but once Drake pulled out to a 72-69 lead, with four and a half minutes left, they never looked back. Drake went on to win the game 84-77. Four of Colorado State's players scored in double figures led by Floyd Kerr, who scored 21 points. William Peden was the second leading scorer with 19 points. The other leading scorers were Lloyd Kerr with 12 points, and Michael Davis had a double-double with 13 points and 16 rebounds.

COLORADO STATE 68. FLORIDA 46

Dallas, Texas - In the first round of the NCAA tournament, on March 17, 1989, Colorado State defeated the Florida Gators 68-46. Once Colorado State scored the first basket in the game, they kept the game under control. At halftime, Colorado State was ahead 31-22. CSU kept building its lead throughout the second half of the game, and with two and a half minutes remaining in the game, CSU was ahead by 18 points. Colorado State went on to win the game by a score of 68-46. Colorado State's leading scorers were Joel Tribelhorn with 20 and Pat Durham with 16. With a win in the first round, CSU continued on to the second round of the NCAA Playoffs.

SYRACUSE 65. COLORADO STATE 50

Dallas, Texas - On March 19, 1989, in the second round of the NCAA tournament, Colorado State fell to Syracuse 65-50. In the first half of the game, Colorado State tried to keep the game close as they went into the locker room, but trailed by a score of 38-28 at halftime. In the second half of the game, the closest CSU could get to Syracuse was 10 points. The Orangemen continued to increase the gap and won by a final score of 65-50. Andy Anderson scored 15 points, and was the only Colorado State player to score in double figures.

ALABAMA 71. COLORADO STATE 54

Long Beach, Calif. - On March 16, 1990, Colorado State was defeated by Alabama, by a score of 71-54 in the first round of the NCAA tournament. In the first half of the game, the lead changed three times. At one point, CSU led by seven points. But Alabama surged back, outscoring CSU 18-3 in the last 10 minutes of the half. Alabama led Colorado State 33-22 at halftime. and in the second half, Alabama took off and never looked back. At one point Alabama led CSU by 20 points and won the game by a score of 71-54. In the loss, two Rams scored in double figures. Mike Mitchell led the team with 24 points and Mark Meredith contributed 15 points.

DUKE 67, COLORADO STATE 57

Salt Lake City, Utah - On March 20, 2003, Colorado State earned the right to play Duke in the first round of the NCAA tournament but fell by a score of 67-57. The Blue Devils jumped out to an early lead but CSU came back to tie the score 20-20 before an 11-2 Duke run put them up by nine. The Rams trailed by just two with 3:01 to play but the postseason experience of the Blue Devils showed through as they answered CSU's six-point run with an eight-point run of their own to close the game on top by ten. Brian Greene led CSU with a 14-point, 10-rebound night while coming up with three steals in the game.

Colorado State University Basketball [83]

All-Time Letterwinners

A THING ESTERN	• • • • • • • • • • • • • • • • • • • •
Α	
Abbott, Donald W	1962
Adams, Melvin	1936
Aguilar, Ronnie	2008
Aicher, Edward	1906-07
Aicher, Lou	1000
Alcher, Lou	1907
Albert, Stanley G	1956-58
Alford, "Sparks"	1913-14
Allen, Ben	1946, 49-50
Allen, Jim	1975-76-77
Allen, Milton W	1017
Allred, Douglas V	1901-04
Anderson, Andy	1989-90
Anderson, George	1923
Anderson, Glendon	1948-51
Anderson, Tobe	1956-58
Anderson, Waymon	1056
Andrews, Emmett	1020 20
Allulews, Ellillett	1930-38
Andrews, Phillip	1948-49
Annese, Mike	2009-10
Anzures, Fred	1974-77
Ash, Jeffrey	1966-69
Atencio, John	1060
Atting lov W	1015
Atkins, Jay W	
Atkinson, Aaron	
Aurand, H. A	
Ayres, Gordon	1934
,,	
<u>B</u>	
Ba, Mame Bocar	0000 10
Ba, Marrie Bocar	2009-10
Bacon,	1923
Bailey, Barry	1985-88
Baker, Dennis A	1965
Baker, Herbert	1933-34
Baker, John	1000
Dakel, Julii	1920
Ball, Nick	2004-05
Ball, Paul	1971-73
Ball, W.E	1928-31
Ball, Walter	1923-25
Balmer, Young R	1903
Barnes, Randall T.	1060 71
Darries, Hariuali I	1900-71
Barnett, Matt	1995-96-97
Barrows, George	1928-31
Barrows, Jack	1934
Barry, Frank C	1922
Barton, Richard	1021-2/
Darton, Milliana D	1051 54 55
Bartran, William D	1901, 04-55
Bauer, Alan J	1965
Baum, Brent	1972-73
Beck, Myrl	1919
Beckley, James	1940
Beckman, Steven C.	106/
Bell, Virgil	1939
Benedict, Walter, J	1964
Benn, Todd	1982-85
Benson, Scott	
Bergman, Walter F	
Betz, Robert W	
Bever, Gary	
Bevka, John	. 1943, 46-48
Bice, Eugene	1907-08
Binder, Richard	1940-43
Binkley, A.M.	1021-22
Dirloy Andy	000 01 00 00
Birley, Andy20	00-01-02-03

Blackmon, Clarence	1963
Blake, Pershing	1037-40
Bland, Michael	1979-82
Blanton, Horace (Sonny)	1956-59
Blessman, Lyle	1957-58
Bloomfield, Jack	1905
Boatner, Dwight	2004
Bonds, Keith	1002 02
oulus, keili	1992-93
Booker, Britt	1997
Boom, Fred L	1955
Borfitz, Jack	1958-59
Bouldin, Ronald	1974-76
Bouton, Garrett	1038-30
Ducton, danett	1070 77 70
Brandon, Alton	
Brannamon, Bo	
Bresnahan, Charles	1918-1920
Briggs, Joe	1945
Brill, Joe	1911-12
Broadhurst, Kenneth	
Dioauliuist, Keillietti	4004.00
Bromley, Kevin	1981-82
Brookshire, Robert	
Brown, L. Vern	.1967-68, 70
Brown, Matt	2001-02
Brown,	1017
Drawn Dahart I	1001
Brown, Robert L	1901
Brown, Ryan	2006
Brown, Stephen J	1960
Bryant, Jack	1953-56
Buffington, Gary	1070
Dungar Alfrad	1000
Bunger, Alfred	1923
Burke, Darian	2002-03
Burke, Joe	1907
Burman, Milton	1927
Busch, Travis	2010
Bustion, Sonny	1063-66
Butz, Homer	1945
•	
Cable, James	
Cable, James	1936-37
Caldwell, R	1923, 25-27
Camphell Malcolm	1056
Campbell, Malcolm Campbell, Sam	1022.75
Janippen, Sam	1933-33
Carey, Rudy	
Carlson, Lawrence	1971-74
Carlson, Rodney E	1971-74 1927
	1927
Carr Jesse	1927 1970 2009
Carr, Jesse	1927
Carruthers, Morris G	1927 1970 2009 1965
Carruthers, Morris G	
Carruthers, Morris G Cash, L. Lorenzo Cates, Robert G	
Carruthers, Morris G Cash, L. Lorenzo Cates, Robert G	
Carruthers, Morris G Cash, L. Lorenzo Cates, Robert G Caton, Robert L	
Carruthers, Morris G. Zash, L. Lorenzo Cates, Robert G. Zaton, Robert L. Zavanaugh, Richard	
Carruthers, Morris G	
Carruthers, Morris G	
Carruthers, Morris G	
Carruthers, Morris G. Zash, L. Lorenzo. Zates, Robert G. Zaton, Robert L. Zavanaugh, Richard. Zaylor, Ronald N. Zhase, A. E. Chavis, Darien	
Carruthers, Morris G. Zash, L. Lorenzo. Zates, Robert G. Zaton, Robert L. Zavanaugh, Richard. Zaylor, Ronald N. Zhase, A. E. Chavis, Darien	
Carruthers, Morris G. Zash, L. Lorenzo. Zates, Robert G. Zaton, Robert L. Zavanaugh, Richard. Zaylor, Ronald N. Zhase, A. E. Chavis, Darien Zheeley, Ned. Childress, Michael L.	
Carruthers, Morris G. Zash, L. Lorenzo Cates, Robert G. Caton, Robert L. Zavanaugh, Richard Caylor, Ronald N. Chase, A. E. Chavis, Darien Cheeley, Ned Childress, Michael L. Childs, John	
Carruthers, Morris G. Cash, L. Lorenzo Cates, Robert G. Caton, Robert L. Cavanaugh, Richard Caylor, Ronald N. Chase, A. E. Chavis, Darien Cheley, Ned Childress, Michael L. Childs, John Chilton, Ryan	
Carruthers, Morris G. Cash, L. Lorenzo Cates, Robert G. Caton, Robert L. Cavanaugh, Richard Caylor, Ronald N. Chase, A. E. Chavis, Darien Cheeley, Ned Childress, Michael L. Childs, John Chilton, Ryan Christensen, Bert H.	
Carruthers, Morris G. Cash, L. Lorenzo Cates, Robert G. Caton, Robert L. Cavanaugh, Richard Caylor, Ronald N. Chase, A. E. Chavis, Darien Cheeley, Ned Childress, Michael L. Childs, John Chilton, Ryan Christiansen, Bert H. Christiansen, Bryan	
Carruthers, Morris G. Cash, L. Lorenzo Cates, Robert G. Caton, Robert L. Cavanaugh, Richard Caylor, Ronald N. Chase, A. E. Chavis, Darien Cheeley, Ned Childress, Michael L. Childs, John Chilton, Ryan Christiansen, Bert H. Christiansen, Bryan	
Carruthers, Morris G. Cash, L. Lorenzo Cates, Robert G. Caton, Robert L. Cavanaugh, Richard Caylor, Ronald N. Chase, A. E. Chavis, Darien Cheeley, Ned Childress, Michael L. Childs, John Chilton, Ryan Christiansen, Bert H. Christiansen, Bryan Chung, Norman	
Carruthers, Morris G. Zash, L. Lorenzo Cates, Robert G. Caton, Robert L. Zavanaugh, Richard Caylor, Ronald N. Chase, A. E. Chavis, Darien Cheeley, Ned Childress, Michael L. Childs, John Christensen, Bert H. Christiansen, Bryan Chung, Norman Clark, C.J.	
Carruthers, Morris G. Cash, L. Lorenzo Cates, Robert G. Caton, Robert L. Cavanaugh, Richard Caylor, Ronald N. Chase, A. E. Chavis, Darien Cheeley, Ned Childress, Michael L. Childs, John Christiensen, Bert H. Christiansen, Bryan Chung, Norman Clark, C.J. Clark, Ronnie	
Carruthers, Morris G	

Clayman, Flynn	2008-0
Codd, Timothy	107
Cohen, David	
Collins, Harold	
Collins, James	103
Conger, Kraig	1993-9
Converse, Charles	. 1000 0 1910-1
Cook, Douglas	1972-7
Corser, Elbert	193
Crawford, Damon1991-	92-93-9
Creason, Stuart	.2005-0
Cribari, Stephen	
Crider, Robert J	
Cunningham, Alan	. 1977-7
Cunningham,	190
D	
Dalbey, Rolland	. 1947-4
Damke, Kenyth	. 1932-3
Damman, Julian	193
Danforth, Ben	193
Davis, Glen	. 1927-2
Davis, Michael D	. 1966-6
Davis, Ralph	193
Davis, Theodore R	. 1956-5
Day, Albert	. 1928-3
Day, Milo	. 1910-1
Deason, Robert	. 1938-3
DeLavallade, Mick	
Denham, David	197
Denson, Tim	
Dent, Lewis Devine, Jack	
Dick, Horace	
Dickinson,	
Dimmitt,	192 1019-1
Divilbliss, Edward	1012-1
Dobler, Donald	1947-5
Doherty, Ben	196
Doke, Horace	1913-1
Donnelly, William	1957-5
Doleshaw, Davis	1942-4
Dotson, Harry L. (Hap)19	16-17. 2
Doyle, James	. 1937-3
Duchels, Fred A	
Dudley, John	
Dunn, Arin	
Durham, Pat	
<u>E</u>	
Eastlack, Leon C	.1939-4
Edwards, Alonzo	191
Edwards,	190
Edwards, Willard	. 1970-7
Ellis, Harry W. (Bill)	. 1961-6
Ellis, John	
Ellis, Smith	
Erhler,	
Estey, Harold	
Ethridge, Brian N	
Evans, David	. 1995-9
E	
Farnsworth	190
Farnsworth,	190

Ferguson, Irvine	1940-4
Fines, Richard H	1964-6
Firth, David	194
Fisher, David	1999-2000-0
Fisher, Richard B	197
Fitsimmons,	192
Folsom, George	1923-2
Folsom, Joe	
Ford, John1	997-98-99-200
Forman, Allison	
Foster, Dennis R	1962-6
Fox, Carroll W	1940-4
Frank, John	193
Franklin, Travis	2009-Presei
French, Jack	1933, 36-3
French, Jasper	1936-3
French, John S	1941-4
Friehauf, Eric	1988-89-9
Frye, Richard D	197
Gardner, Willis	
Gardner, Willis	2008-0
Garfield, Merle	194
Garfield, Wilbur	1943-4
Gausman, Claude	1936-3
Gausman, Clyde	1937-3
Gausman, Glen	1936-3
Gettman, Alan R	1965, 67-6
Gilbert, Bill M	1938-3
Gillen, John A	1957-6
Gillling, Stephan	2006-0
Giocomo, David	1972-7
Gipson, Wayne	199
Gondrezick, George	197
Good,	
Goodrum, Anthony	1986-8
Goodwyn, Ceedric	
Godd, Michael B	1966-6
Gordon, Jack	193
Gossett, Billie P	1948-49,
Grady, Ron	2000-0
Graf, Todd	198
Grant, John (Boyd)	1955-5
Gray, Mike	1984-8
Green, Darrel J	196
Green, Dorian	1000 c
Green, William E.	1960-6
Greene, Brian	2000-01-02-0
Gregory, Leonard P	
Gregory, Richard	1932-3
Grier, Barry	1955-5
	1955-5 197
Griffith, Clarence	1955-5 197 190
Gustafson, Carl	1955-5 197 190
Gustafson, Carl	1955-5 197 190 1949-5
Gustafson, Carl H Haigler, Doyle	1955-5 197 1949-5 1938-4
Gustafson, Carl	1955-5 197 1949-5 1938-4
H Haigler, Doyle Hall, Timothy L Harris, Chris	
Haigler, DoyleHall, Timothy L	
H Haigler, DoyleHarris, ChrisHarris, R'Cell.Harris, Roy T.	
H Haigler, DoyleHarris, ChrisHarris, R'Cell	
H Haigler, Doyle Hall, Timothy L. Harris, Chris. Harris, R'Cell Harris, Roy T. Harris, Shawn Harrison, Michael	
H Haigler, Doyle Hall, Timothy L Harris, Chris Harris, R'Cell Harris, Spy T. Harris, Shawn Harrison, Michael Hartman, James	
H Haigler, Doyle Hall, Timothy L. Harris, Chris. Harris, R'Cell Harris, Roy T. Harris, Shawn Harrison, Michael	

Haynes, Jasper	1948
Hallback Occar	1015 17
Hellbeck, Oscar	1910-17
Hemphill, Lester	1920-21
Henize, Wilson	1936-37
Hendricks, William L	1976
Hensleigh, James L	1969
Hensley, Frank	10/6-/0
Herigstad, Oscar	1001 00
nerigstau, Oscar	1921-23
Herrick, Robert	
Hess, Martin H	1966-68
Hessel, Davis L	1955-56
Hibbard, Gary	1953-56
Hightower, Charles	1006-07
Tilgittower, orialies	1000-07
Hillyard, Coyle	1927
Hincken, A. H.	1908
Hinds, Ervin	1921-23
Hines, Jamie	1989-90
Hitchcock, Orville	1929-32
Hoch, Carl	1017
11-# 1-b	4007
Hoffman, Johnie	1907
Hoffman, Wynn R196	0-62, 64
Hoffner, Larry K	1957-60
Holmes, Ray	1981
Honstein, Henry	1030
Hannan Thomas I	1066 60
Hopman, Thomas J	1900-00
Hopper, Robert1940,4	2, 46-47
Hornung, Pierce2010	-Present
Howard, Dennis L	1966-68
Hughes, Eddie	1979-82
Humphrey, Foster	1015-19
Humanian Inda	1910-10
Hunsaker, Lyle195	8, 60-61
Hunt, Kim	1969
Huse, Delon A196	3, 65-66
Hutchinson,	1905
Hyde, Kenneth	
11940, 1011110411	.020 20
I	
<u>L</u>	4000
Irvin, Lance	1988
Irwin, Robert	1937-38
J	
Jackson, Bernard	1945
Jankovich, Robert	10/0 50
Jankovicii, nobell	1949-00
Janzen, George	1948-51
Jeep, Fred	
	1937
Jensen, Wade	1955-56
Jensen, Wade	1955-56
Johannsen, Andy	1955-56 1984-85
Johannsen, Andy Johnson,	1955-56 1984-85 1927
Johannsen, Andy Johnson, Johnson, A. G	1955-56 1984-85 1927 1913-14
Johnson, Johnson, A. G. Johnson, Bice	1955-56 1984-85 1927 1913-14 3, 25-27
Johnson, A. G. Johnson, Bice 192 Johnson, Fred	1955-56 1984-85 1927 1913-14 3, 25-27 1925-27
Johnson, A. G. Johnson, Bice 192 Johnson, Fred	1955-56 1984-85 1927 1913-14 3, 25-27 1925-27
Johnson, Andy Johnson, Johnson, Bice Johnson, Fred Johnson, G.	1955-56 1984-85 1927 1913-14 3, 25-27 1925-27 1926
Johnson, A. G. Johnson, Bice	1955-56 1984-85 1927 1913-14 3, 25-27 1925-27 1926 95-96-97
Johnson, A. G. Johnson, Bice 192 Johnson, G. Johnson, G. Johnson, Company Comp	1955-56 1984-85 1927 1913-14 3, 25-27 1925-27 1926 95-96-97 2003-04
Johnson, A. G. Johnson, Bice 192 Johnson, Fred Johnson, G. Johnson, Lorenzo 199 Johnson, Shelton Jones,	1955-56 1984-85 1927 1913-14 3, 25-27 1925-27 1926 95-96-97 2003-04 1903
Johnson, A. G. Johnson, Bice 192 Johnson, G. Johnson, G. Johnson, Company Comp	1955-56 1984-85 1927 1913-14 3, 25-27 1925-27 1926 95-96-97 2003-04 1903
Johnson, A. G. Johnson, Bice 192 Johnson, Fred Johnson, G. Johnson, Lorenzo 199 Johnson, Shelton Jones,	1955-56 1984-85 1927 1913-14 3, 25-27 1925-27 1926 95-96-97 2003-04 1903 1948
Johannsen, Andy Johnson, Johnson, A. G. Johnson, Bice Johnson, Fred Johnson, Communication Johnson, Lorenzo Johnson, Shelton Jones, George E. V. Jordan, Tracy	1955-56 1984-85 1927 1913-14 3, 25-27 1925-27 1926 95-96-97 2003-04 1903 1948 1990-91
Johannsen, Andy Johnson, Johnson, A. G. Johnson, Bice Johnson, Fred Johnson, G. Johnson, Lorenzo Johnson, Shelton Jones, Jones, George E. V.	1955-56 1984-85 1927 1913-14 3, 25-27 1925-27 1926 95-96-97 2003-04 1903 1948 1990-91
Johannsen, Andy Johnson, Johnson, A. G. Johnson, Bice Johnson, Fred Johnson, G. Johnson, Lorenzo Johnson, Shelton Jones, Jones, George E. V. Jordan, Tracy Jung, Mark.	1955-56 1984-85 1927 1913-14 3, 25-27 1925-27 1926 95-96-97 2003-04 1903 1948 1990-91
Johannsen, Andy Johnson, Johnson, A. G. Johnson, Bice Johnson, Fred Johnson, Corenzo Johnson, Lorenzo Johnson, Shelton Jones, Jones, George E. V. Jordan, Tracy Jung, Mark.	1955-56 1984-85 1927 1913-14 3, 25-27 1925-27 1926 95-96-97 2003-04 1903 1948 1990-91 1979-80
Johannsen, Andy Johnson, Johnson, A. G. Johnson, Bice Johnson, Fred Johnson, Communication Johnson, Lorenzo Johnson, Shelton Jones, Jones, George E. V. Jordan, Tracy Jung, Mark. K Karlpiak, Harry	1955-56 1984-85 1927 1913-14 3, 25-27 1925-27 1926 05-96-97 2003-04 1948 1990-91 1979-80
Johannsen, Andy Johnson, Johnson, A. G. Johnson, Bice Johnson, Fred Johnson, Communication Johnson, Shelton Johnson, Shelton Jones, Jones, George E. V. Jordan, Tracy Jung, Mark. K Karlpiak, Harry Kerr, Floyd	1955-56 1984-85 1927 1913-14 3, 25-27 1925-27 1926 05-96-97 2003-04 1948 1990-91 1979-80
Johannsen, Andy Johnson, Johnson, A. G. Johnson, Bice Johnson, Fred Johnson, Communication Johnson, Lorenzo Johnson, Shelton Jones, Jones, George E. V. Jordan, Tracy Jung, Mark. K Karlpiak, Harry	1955-56 1984-85 1927 1913-14 3, 25-27 1925-27 1926 95-96-97 2003-04 1948 1990-91 1979-80

Kilby, Xavier	
	2007
Kimbrough, Nelson	
Kinard, Harold G	1902-00
King, Charles	1949-50
Kirkman, John D	1967-68, 70
Kittel, Robert	1937
Klemmedson, Linne	
Kne, Andrew	
Kopsa, Brian E	
Kristoff,	1922
Kreutzer,	1908
Kuhn, Heiko	1952
,	
<u>L</u>	
Lackey, Travis	1969-72
Lamb, Cecil P	1913-15
Lambert, Harry	1932-35
Lanbom,	
Lance, Joe	
Larimer, Dick	
Larrew, Tery R	1973-76
Larsen, Paco	1986-87
Larson, Doug	
Laster, Jon	
Laster, Juli	
Lebsack, Michael	
Ledbetter, John	
Lee, Anthony	1984, 86-87
Lego, Raymond J	
Leminger, Mark	
Lewis, Cory	
Lewis, Kish	1995
Lind, Victor J	1948-51
Littler, Ralph	1912
Lohrey, Brian	
Lovitt, Roy	
	1007
Mabey, Scott	
Mabey, Scott Mackay, Norman H	1969-71
Mabey, Scott Mackay, Norman H	1969-71
Mabey, Scott Mackay, Norman H Macklin, Joe	1969-71 2002
Mabey, Scott Mackay, Norman H Macklin, Joe Madison, Delmonte	1969-71 2002 1995-96
Mabey, Scott Mackay, Norman H Macklin, Joe Madison, Delmonte Madda, Chester	1969-71 2002 1995-96 1941-42
Mabey, Scott Mackay, Norman H. Macklin, Joe Madison, Delmonte Maeda, Chester Maguire, James	1969-71 2002 1995-96 1941-42 1936-38
Mabey, Scott Mackay, Norman H. Macklin, Joe Madison, Delmonte Maeda, Chester Maguire, James Mahmud, Jameel	1969-71 2002 1995-96 1941-42 1936-38 1996-97
Mabey, Scott Mackay, Norman H. Macklin, Joe Madison, Delmonte Maeda, Chester Maguire, James Mahmud, Jameel	1969-71 2002 1995-96 1941-42 1936-38 1996-97
Mabey, Scott	1969-71 2002 1995-96 1941-42 1936-38 1996-97 1977-78
Mabey, Scott	
Mabey, Scott	
Mabey, Scott Mackay, Norman H. Mackilin, Joe Madison, Delmonte Maeda, Chester Maguire, James Mahmud, Jameel Manahan, Pat Mangrin, Mangum, Mandhart,	
Mabey, Scott Mackay, Norman H. Macklin, Joe Madison, Delmonte. Maeda, Chester Maguire, James Mahmud, Jameel Manahan, Pat Mangrin, Mangum, Manhart, Mann, David R.	
Mabey, Scott Mackay, Norman H. Macklin, Joe Madison, Delmonte Madison, Delmonte Madison, Delmonte Manguire, James Mahmud, Jameel Manahan, Pat Mangrin, Mangum, Mann, David R Mann, Scott	
Mabey, Scott Mackay, Norman H. Macklin, Joe Madison, Delmonte Madison, Delmonte Madison, Delmonte Manguire, James Mahmud, Jameel Manahan, Pat Mangrin, Mangum, Mann, David R Mann, Scott	
Mabey, Scott Mackay, Norman H. Macklin, Joe Madison, Delmonte Madison, Delmonte Maguire, James Mahmud, Jameel Manahan, Pat Mangrin, Mangum, Mann, David R Mann, Scott Mansell, Derrick	
Mabey, Scott	
Mabey, Scott Mackay, Norman H. Mackilin, Joe Madison, Delmonte. Maeda, Chester Maguire, James Mahmud, Jameel Manahan, Pat Mangrin, Mangum, Mandrin, Mann, David R. Mann, Scott Mansell, Derrick Maroney, Tyson Martin, Paul	
Mabey, Scott Mackay, Norman H. Macklin, Joe Madison, Delmonte. Maeda, Chester Maguire, James Mahmud, Jameel Manahan, Pat Mangrin, Mann, David R. Mann, Scott Mansell, Derrick Maroney, Tyson Martin, Paul Matson, Siguard	
Mabey, Scott Mackay, Norman H. Macklin, Joe Madsion, Delmonte Madson, Chester Maguire, James Mahmud, Jameel Manahan, Pat Mangrin, Mann, David R. Mann, Scott Mansell, Derrick Maroney, Tyson Martin, Paul Matson, Siguard Matthews, Terry C	
Mabey, Scott Mackay, Norman H. Macklin, Joe Madison, Delmonte Madison, Delmonte Madison, Delmonte Maguire, James Mahmud, Jameel Manahan, Pat Mangrin, Mangum, Mann, David R Mann, Scott Maroney, Tyson Martin, Paul Matson, Siguard Matthews, Terry C Mayer, Nick	
Mabey, Scott Mackay, Norman H. Macklin, Joe Madison, Delmonte Madison, Delmonte Madison, Delmonte Maguire, James Mahmud, Jameel Manahan, Pat Mangrin, Mangum, Mann, David R Mann, Scott Maroney, Tyson Martin, Paul Matson, Siguard Matthews, Terry C Mayer, Nick	
Mabey, Scott Mackay, Norman H. Mackin, Joe Madison, Delmonte Maeda, Chester Maguire, James Mahmud, Jameel Manahan, Pat Mangrin, Mangum, Mann, David R Mansell, Derrick Maroney, Tyson Martin, Paul Mattson, Siguard Matthews, Terry C Mayer, Nick McBeth, Scott H.	
Mabey, Scott Mackay, Norman H. Mackilin, Joe Madison, Delmonte Maeda, Chester Maguire, James Mahmud, Jameel Manahan, Pat Mangrin, Mann, David R Mann, Scott Mansell, Derrick Maroney, Tyson Martin, Paul Matson, Siguard Matthews, Terry C Mayer, Nick McBeth, Scott H McCluskey, H. B.	
Mabey, Scott Mackay, Norman H. Macklin, Joe Madsion, Delmonte. Maddson, Delmonte. Maeda, Chester Maguire, James Mahmud, Jameel Manahan, Pat Mangrin, Mann, David R. Mann, David R. Mann, Scott Mansell, Derrick Mansell, Derrick Maroney, Tyson Martin, Paul Matson, Siguard Matthews, Terry C Mayer, Nick McBeth, Scott H. McCluskey, H. B. McCoy, Frederick D.	
Mabey, Scott Mackay, Norman H. Macklin, Joe Madsion, Delmonte. Madson, Chester Maguire, James Mahmud, Jameel Manahan, Pat Mangrin, Mann, David R. Mann, Scott Mansell, Derrick Maroney, Tyson Martin, Paul Matson, Siguard Matthews, Terry C. Mayer, Nick McBeth, Scott H. McCluskey, H. B. McCoy, Frederick D. McCrary, Ron.	
Mansell, Derrick	
Mabey, Scott Mackay, Norman H. Macklin, Joe Madison, Delmonte Madison, Delmonte Madea, Chester Maguire, James Mahmud, Jameel Manahan, Pat Mangrin, Mann, David R Mann, Cott Mansell, Derrick Maroney, Tyson Martin, Paul Matson, Siguard Matthews, Terry C Mayer, Nick McBeth, Scott H McCluskey, H. B McCoy, Frederick D McCrary, Ron McEwen, Gene	
Mabey, Scott Mackay, Norman H. Macklin, Joe Madsion, Delmonte. Madson, Chester Maguire, James Mahmud, Jameel Manahan, Pat Mangrin, Mann, David R. Mann, Scott Mansell, Derrick Maroney, Tyson Martin, Paul Matson, Siguard Matthews, Terry C. Mayer, Nick McBeth, Scott H. McCluskey, H. B. McCoy, Frederick D. McCrary, Ron.	

McCinness Arthur	1006 00 10
McGinness, Arthur	
McIntyre, James	
McKanstry, Andre	1998-99
McMillan, Charles	1905-07
McReynolds, Francis	1945
Meeker, Charles T	
Meredith, Mark	
Meyers, John	
Michael, Matt	
Michalis, Herbert	1046 47
Mitchell, Mike	
Minor, Timothy R	1960-62
Molyneaux, Dwayne	
Montel, Gary K	
Montgomery, Aylmer	1923-25
Moore, Joe	1980
Moorehead, Myron	
Moren, Paul	
Morris, Micheal	
Morris, Sean	2005-06
Morrison, James	
Moyer, Joe	1973
Murphy, Harry L	1912-13
Murphy, Tim	1982-83
Myles, Curtis	1984-86
,,	
N	
**	
Neal, Lawrence	
Nebeker, Irwin L	
Nelson, James C	
Nelson, Kent P	
Nelson, Matt	2002-05
Nelson, Milton	1937
Nelson, Milton Newcomb, Charles C	1937 1957-60
Nelson, Milton Newcomb, Charles C Newton,	1937 1957-60 1910-11
Nelson, Milton Newcomb, Charles C Newton, Nicholl, Gerald	1937 1957-60 1910-11 1936
Nelson, Milton	1937 1957-60 1910-11 1936 1987
Nelson, Milton	
Nelson, Milton	19371957-601910-11193619871980 008-Present
Nelson, Milton	19371957-601910-11193619871980 008-Present1947-48
Nelson, Milton	19371957-601910-11193619871980 008-Present1947-48
Nelson, Milton Newcomb, Charles C Newton, Nicholl, Gerald Nicholson, Max Nickell, Roger Nigon, Adam 20 Nix, Tom Nordon, Mark Northrup, Hobart	19371957-601910-11193619871980 008-Present1947-481972
Nelson, Milton Newcomb, Charles C Newton, Nicholl, Gerald Nicholson, Max Nickell, Roger Nigon, Adam 20 Nix, Tom Nordon, Mark Northrup, Hobart	19371957-601910-11193619871980 008-Present1947-481972
Nelson, Milton Newcomb, Charles C Newton, Nicholl, Gerald Nicholson, Max Nickell, Roger Nigon, Adam 20 Nix, Tom Nordon, Mark Northrup, Hobart Novak, John	19371957-601910-1119361980198019801947-48197219161945-47
Nelson, Milton	19371957-601910-11193619871980 008-Present1947-4819721916
Nelson, Milton Newcomb, Charles C Newton, Nicholl, Gerald Nicholson, Max Nickell, Roger Nigon, Adam 20 Nix, Tom Nordon, Mark Northrup, Hobart Novak, John	19371957-601910-11193619871980 008-Present1947-4819721916
Nelson, Milton Newcomb, Charles C Newton, Nicholl, Gerald Nicholson, Max Nickell, Roger Nigon, Adam 20 Nix, Tom Nordon, Mark Northrup, Hobart Novak, John Nowicki, Thomas J Nye, William	
Nelson, Milton Newcomb, Charles C Newton, Nicholl, Gerald Nicholson, Max Nickell, Roger Nigon, Adam 20 Nix, Tom Nordon, Mark Northrup, Hobart Novak, John Nowicki, Thomas J Nye, William	
Nelson, Milton Newcomb, Charles C Newton, Nicholl, Gerald Nicholloson, Max Nickell, Roger Nigon, Adam 20. Nix, Tom Nordon, Mark Novak, John Nowak, John Nowicki, Thomas J Nye, William 0. O'Boyle, John W	
Nelson, Milton Newcomb, Charles C Newton, Nicholl, Gerald Nicholl, Gerald Nickell, Roger Nigon, Adam Nigon, Adam Nordon, Mark Nordhrup, Hobart Novak, John Nowicki, Thomas J Nye, William O'Boyle, John W O'Brien, Robert	
Nelson, Milton Newcomb, Charles C Newton, Nicholl, Gerald Nicholl, Gerald Nickell, Roger Nigon, Adam Nordon, Mark Nordon, Mark Northrup, Hobart Novak, John Nowicki, Thomas J Nye, William O O'Boyle, John W O'Brien, Robert O'Brien, William	
Nelson, Milton Newcomb, Charles C Newton, Nicholl, Gerald Nicholl, Gerald Nickell, Roger Nigon, Adam Nordon, Mark Nordon, Mark Northrup, Hobart Novak, John Nowicki, Thomas J Nye, William O O'Boyle, John W O'Brien, Robert O'Brien, William	
Nelson, Milton Newcomb, Charles C Newton, Nicholl, Gerald Nicholl, Gerald Nicholson, Max Nickell, Roger Nigon, Adam Nordon, Mark Nordon, Mark Northrup, Hobart Novak, John Nowicki, Thomas J Nye, William O O'Boyle, John W O'Brien, Robert O'Brien, William O'Connell, Thomas Oidde, Andy 2	
Nelson, Milton Newcomb, Charles C Newton, Nicholl, Gerald Nicholl, Gerald Nicholson, Max Nickell, Roger Nigon, Adam Nordon, Mark Nordon, Mark Northrup, Hobart Novak, John Nowicki, Thomas J Nye, William O O'Boyle, John W O'Brien, Robert O'Brien, William O'Connell, Thomas Oidde, Andy 2	
Nelson, Milton Newcomb, Charles C. Newton, Nicholl, Gerald Nicholson, Max Nickell, Roger Nigon, Adam Nordon, Mark Nordhrup, Hobart Novak, John Nowicki, Thomas J. Nye, William O O O'Boyle, John W. O'Brien, Robert O'Brien, William O'Connell, Thomas Ogide, Andy Olander, James M.	
Nelson, Milton Newcomb, Charles C Newton, Nicholl, Gerald Nicholl, Gerald Nicholl, Gerald Nickell, Roger Nigon, Adam Nigon, Adam Nordon, Mark Nordhrup, Hobart Novak, John Nowicki, Thomas J Nye, William O'Boyle, John W O'Brien, Robert O'Brien, William O'Connell, Thomas Ogide, Andy Olander, James M Olson, Harvey C	
Nelson, Milton Newcomb, Charles C Newton, Nicholl, Gerald Nicholl, Gerald Nicholl, Gerald Nickell, Roger Nigon, Adam Nigon, Adam Nordon, Mark Nordhrup, Hobart Novak, John Nowicki, Thomas J Nye, William O O'Boyle, John W O'Brien, Robert O'Brien, William O'Connell, Thomas Qgide, Andy 2i Olander, James M Olson, Harvey C Omdahl, Jack L	
Nelson, Milton Newcomb, Charles C Newton, Nicholl, Gerald Nicholl, Gerald Nicholl, Gerald Nickell, Roger Nigon, Adam Nigon, Adam Nordron, Mark Northrup, Hobart Novak, John Nowicki, Thomas J Nye, William O O'Boyle, John W O'Brien, Robert O'Brien, William O'connell, Thomas Ogide, Andy Olander, James M Olson, Harvey C Omdahl, Jack L Osborn, Llewellyn	
Nelson, Milton Newcomb, Charles C. Newton, Nicholl, Gerald Nicholson, Max Nickell, Roger. Nigon, Adam Nordon, Mark Northrup, Hobart. Novak, John Nowicki, Thomas J. Nye, William O O'Boyle, John W. O'Brien, Robert O'Brien, William O'Connell, Thomas Ogide, Andy Olson, Harvey C. Omdahl, Jack L Osborn, Llewellyn Ostrom, George P.	
Nelson, Milton Newcomb, Charles C Newton, Nicholl, Gerald Nicholl, Gerald Nicholl, Gerald Nickell, Roger Nigon, Adam Nigon, Adam Nordron, Mark Northrup, Hobart Novak, John Nowicki, Thomas J Nye, William O O'Boyle, John W O'Brien, Robert O'Brien, William O'connell, Thomas Ogide, Andy Olander, James M Olson, Harvey C Omdahl, Jack L Osborn, Llewellyn	
Nelson, Milton Newcomb, Charles C. Newton, Nicholl, Gerald Nicholson, Max Nickell, Roger Nigon, Adam 20 Nix, Tom Nordon, Mark Northrup, Hobart Novak, John Nowicki, Thomas J. Nye, William O O'Boyle, John W. O'Brien, Robert O'Brien, William O'Connell, Thomas Ogide, Andy Olander, James M. Olson, Harvey C. Omdahl, Jack L Osborn, Llewellyn Ostrom, George P.	
Nelson, Milton Newcomb, Charles C Newton, Nicholl, Gerald Nigon, Adam 20 Nix, Tom Nordon, Mark Nordhrup, Hobart Novak, John Nowicki, Thomas J Nye, William 0 0 0'Boyle, John W 0'Brien, Robert 0'Brien, William 0'Connell, Thomas 0gide, Andy 21 Olander, James M Olson, Harvey C Omdahl, Jack L Osborn, Llewellyn Ostrom, George P Oyler, George	
Nelson, Milton Newcomb, Charles C Newton, Nicholl, Gerald Nigon, Adam 20 Nix, Tom Nordon, Mark Nordhrup, Hobart Novak, John Nowicki, Thomas J Nye, William 0 0 0'Boyle, John W 0'Brien, Robert 0'Brien, William 0'Connell, Thomas 0gide, Andy 21 Olander, James M Olson, Harvey C Omdahl, Jack L Osborn, Llewellyn Ostrom, George P Oyler, George	
Nelson, Milton Newcomb, Charles C Newton, Nicholl, Gerald Nigon, Adam Nigon, Adam Nordhrup, Hobart Novak, John Novak, John Nowicki, Thomas J Nye, William O O'Boyle, John W O'Brien, Robert O'Brien, William O'Connell, Thomas Ogide, Andy Olson, Harvey C Omdahl, Jack L Osborn, Llewellyn Ostrom, George P Oyler, George P Pack, Thomas F	
Nelson, Milton Newcomb, Charles C. Newton, Nicholl, Gerald Nicholson, Max Nickell, Roger Nigon, Adam Nordon, Mark Nordon, Mark Northrup, Hobart Novak, John Nowicki, Thomas J. Nye, William O O'Boyle, John W. O'Brien, Robert O'Brien, William O'Connell, Thomas Ogide, Andy Olson, Harvey C. Omdahl, Jack L. Osborn, Llewellyn Ostrom, George P. Oyler, George P Pack, Thomas F. Paige, Larry	
Nelson, Milton Newcomb, Charles C. Newton, Nicholl, Gerald Nicholson, Max Nickell, Roger Nigon, Adam Nordon, Mark Nordhrup, Hobart Novak, John Nowicki, Thomas J. Nye, William O O'Boyle, John W. O'Brien, Robert O'Brien, William O'Connell, Thomas Ogide, Andy Olson, Harvey C. Omdahl, Jack L. Osborn, Llewellyn Ostrom, George P. Oyler, George P Pack, Thomas F. Paige, Larry. Palacio, Milton	
Nelson, Milton Newcomb, Charles C. Newton, Nicholl, Gerald Nicholson, Max Nickell, Roger Nigon, Adam Nordon, Mark Nordon, Mark Northrup, Hobart Novak, John Nowicki, Thomas J. Nye, William O O'Boyle, John W. O'Brien, Robert O'Brien, William O'Connell, Thomas Ogide, Andy Olson, Harvey C. Omdahl, Jack L. Osborn, Llewellyn Ostrom, George P. Oyler, George P Pack, Thomas F. Paige, Larry	

Parker, Maurice	1939-42
Partridge,	1905
Patik, Garrett	1999-2000-01
Patterson, Andrew	2005-06
Peden, William D Penley,	1968-/
Perry, Harvey	2009-10 2009-10
Peters, Joe	1936-39
Peterson, Fred H	1948-49
Phelps, Guy	1907
Phelps, Harvey	1907
Phillips, Danny H	1971-74
Pigford, Carl	1957
Pivic, Stanley	1051-5/
Polk, Dwayne	
Pontliana, Como T	1972-75
Price, George T	1969-71
Prins, Ardell	1982-85
Probst, Leon	1911-12
Prohs, Jack	1935
R	
Rakiecki, Jon	2002-05
Ranson, James E	1947-50
Ratekin, John	1919
Rea, Charles	1933
Reales, Antonio	1960
Reid, ARerucha, Russell	1900 1050-53
Rhoades, Gary E.	1970-73
Rhodes, William	1940-41
Richards, Toby D	1958-59
Ricketts, Stanley	1916
Riddle, Robert R	1973
Riegal, Albert	1949
Rittencutter,	2004 06-07
Roper, Vaughn	1974
Rougas, Dean J	1972-75
Rue,	1924
Rule, Bobby	1966-67
Rulon, James	1974
S	
Sabas, Barry L.	1975-76
Sabas, John R	1966-68
Sajevic, Peter	1942-43, 46
Samsa, Louis	
Sanborne, Neal	
Sanders, Gary	
Sandstead, Morris	
Sargent, Homer	1929-30, 32
Savioni, James G	1953-55
Schick, Gregory	1970-72
Schlerodt, E	1923-25
Schleuter, Dale W	
Scott, HarryScotthorn, Donald L	
Sedivic, Mathus	
Selch, Ralph	1948-49
Sellers, Bobby1	993-94-95-96
Semin, Rick	1982-83

Sharp, Matt	1989
Shegogg, Clifford	1066 60
Shelley, Jeff	1993-94
Shippen, Trent	1988-89
Sholine, Edwin	1942-43
Sigafoos, David	1961-64
Simmons, Josh	
Simpson, William	1945
Sinnard,	1906
Sivesind, John	1000 0000 01
Sivesilia, Joilli	1999-2000-01
Smith, Chris	1992-93-94
Smith, James	
Smith, Don	1940
Smith, Erik	1999
Smith, Greg	
Smith, Jason	2005-07
Smith, Max	1945
Smith, Owen	
Smith, Quantone	2002
Smith, Tyler	
Sneath, Robert	
Soden, Thomas	1933-34
Soukup, Brian	1973
Speas, John	1942-43
Staver, Steve	1083
Staver, Steve	1900
Steele, Mark	1982-83
Stephens, Paul	1929-32
Stevens, Derrick	2002 04
Stinnett, James	1939-40
Stockham, James M	
Strickland, Charles	
Strong, Richard	1983-86
Stuahm Dannis	
Stuehm, Dennis	1951-54
Stuehm, George M	1951-54 1954-56
Stuehm, George M	1951-54 1954-56
Stuehm, George M Stuver, Deane S	1951-54 1954-56 1910-11
Stuehm, George M Stuver, Deane S Surratt, Jordan	1951-54 1954-56 1910-11 2007
Stuehm, George M Stuver, Deane S	1951-54 1954-56 1910-11 2007
Stuehm, George M Stuver, Deane S Surratt, Jordan Swan,	1951-54 1954-56 1910-11 2007 1908
Stuehm, George M Stuver, Deane S Surratt, Jordan	1951-54 1954-56 1910-11 2007 1908
Stuehm, George M	1951-54 1954-56 1910-11 2007 1908 1951-53
Stuehm, George M	1951-54 1954-56 1910-11 2007 1908 1951-53
Stuehm, George M	1951-54 1954-56 1910-11 2007 1908 1951-53
Stuehm, George M	
Stuehm, George M. Stuver, Deane S. Surratt, Jordan Swan, Sweitzer, Richard B. T Talley, Reggie Talley, Terry Tanck, Douglas J. M. Tate, Richard D. Taylor, Richard (Dickey) Thomas, Thomas, John Thomas, Robert L. Thomasson, Phillip Tiley, Bill. Tomlin, Oliver B. Toyne, Llewellyn Tribelhorn, Joel	
Stuehm, George M. Stuver, Deane S. Surratt, Jordan Swan, Sweitzer, Richard B. T Talley, Reggie Talley, Terry Tanck, Douglas J. M. Tate, Richard D. Taylor, Richard (Dickey) Thomas, Thomas, John Thomas, Robert L. Thomasson, Phillip Tiley, Bill. Tomlin, Oliver B. Toyne, Llewellyn Tribelhorn, Joel	
Stuehm, George M. Stuver, Deane S. Surratt, Jordan Swan, Sweitzer, Richard B. T Talley, Reggie Talley, Terry Tanck, Douglas J. M. Tate, Richard D. Taylor, Richard (Dickey). Thomas, Thomas, John Thomas, Robert L. Thomasson, Phillip. Tiley, Bill. Tomlin, Oliver B. Toyne, Llewellyn. Tribelhorn, Joel Trumper, Roger K.	
Stuehm, George M. Stuver, Deane S. Surratt, Jordan Swan, Sweitzer, Richard B. T Talley, Reggie Talley, Terry Tanck, Douglas J. M. Tate, Richard D. Taylor, Richard (Dickey) Thomas, Thomas, John Thomas, Robert L. Thomasson, Phillip Tiley, Bill Tomlin, Oliver B. Toyne, Llewellyn Tribelhorn, Joel Trumper, Roger K. Tryon, Lynn	
Stuehm, George M. Stuver, Deane S. Surratt, Jordan Swan, Sweitzer, Richard B. T Talley, Reggie Talley, Terry Tanck, Douglas J. M. Tate, Richard D. Taylor, Richard (Dickey). Thomas, Thomas, John Thomas, Robert L. Thomasson, Phillip. Tiley, Bill. Tomlin, Oliver B. Toyne, Llewellyn. Tribelhorn, Joel Trumper, Roger K.	
Stuehm, George M. Stuver, Deane S. Surratt, Jordan. Swan, Sweitzer, Richard B. T Talley, Reggie Talley, Terry Tanck, Douglas J. M. Tate, Richard D. Taylor, Richard (Dickey) Thomas, Thomas, John Thomas, Robert L. Thomasson, Phillip Tiley, Bill Tomlin, Oliver B. Toyne, Llewellyn. Tribelhorn, Joel. Trumper, Roger K. Tryon, Lynn. Tubbs, Howard	
Stuehm, George M. Stuver, Deane S. Surratt, Jordan. Swan, Sweitzer, Richard B. T Talley, Reggie Talley, Terry. Tanck, Douglas J. M. Tate, Richard D. Taylor, Richard (Dickey). Thomas, Thomas, John Thomas, Robert L. Thomasson, Phillip Tiley, Bill. Tomlin, Oliver B. Toyne, Llewellyn. Tribelhorn, Joel Trumper, Roger K. Tryon, Lynn. Tubbs, Howard. Tucker, Orman.	
Stuehm, George M. Stuver, Deane S. Surratt, Jordan. Swan, Sweitzer, Richard B. T Talley, Reggie Talley, Terry. Tanck, Douglas J. M. Tate, Richard D. Taylor, Richard (Dickey). Thomas, Thomas, John Thomas, John Thomas, Robert L. Thomasson, Phillip Tiley, Bill. Tomlin, Oliver B. Toyne, Llewellyn. Tribelhorn, Joel Trumper, Roger K. Tryon, Lynn. Tubbs, Howard Tucker, Orman Turcotte, David.	
Stuehm, George M. Stuver, Deane S. Surratt, Jordan. Swan, Sweitzer, Richard B. T Talley, Reggie Talley, Terry. Tanck, Douglas J. M. Tate, Richard D. Taylor, Richard (Dickey). Thomas, Thomas, John Thomas, John Thomas, Robert L. Thomasson, Phillip Tiley, Bill. Tomlin, Oliver B. Toyne, Llewellyn. Tribelhorn, Joel Trumper, Roger K. Tryon, Lynn. Tubbs, Howard Tucker, Orman Turcotte, David.	
Stuehm, George M. Stuver, Deane S. Surratt, Jordan Swan, Sweitzer, Richard B. T Talley, Reggie Talley, Terry Tanck, Douglas J. M. Tate, Richard D. Taylor, Richard (Dickey). Thomas, Thomas, John Thomas, Robert L. Thomasson, Phillip Tiley, Bill. Tomlin, Oliver B. Toyne, Llewellyn Tribelhorn, Joel Trumper, Roger K. Tryon, Lynn Tubbs, Howard Tucker, Orman Turcotte, David. Turner, James T.	
Stuehm, George M. Stuver, Deane S. Surratt, Jordan. Swan, Sweitzer, Richard B. T Talley, Reggie Talley, Terry. Tanck, Douglas J. M. Tate, Richard D. Taylor, Richard (Dickey). Thomas, Thomas, John Thomas, John Thomas, Robert L. Thomasson, Phillip Tiley, Bill. Tomlin, Oliver B. Toyne, Llewellyn. Tribelhorn, Joel Trumper, Roger K. Tryon, Lynn. Tubbs, Howard Tucker, Orman Turcotte, David.	
Stuehm, George M. Stuver, Deane S. Surratt, Jordan. Swan, Sweitzer, Richard B. T Talley, Reggie Talley, Terry. Tanck, Douglas J. M. Tate, Richard D. Taylor, Richard (Dickey). Thomas, Thomas, John Thomas, John Thomas, Robert L. Thomasson, Phillip Tiley, Bill. Tomlin, Oliver B. Toyne, Llewellyn. Tribelhorn, Joel Trumper, Roger K. Tryon, Lynn Tubbs, Howard. Tucker, Orman Turcotte, David. Turner, James T. Tway, Gary M.	
Stuehm, George M. Stuver, Deane S. Surratt, Jordan Swan, Sweitzer, Richard B. T Talley, Reggie Talley, Terry Tanck, Douglas J. M. Tate, Richard D. Taylor, Richard (Dickey) Thomas, Thomas, John Thomas, Pobert L. Thomasson, Phillip Tiley, Bill Tomlin, Oliver B. Toyne, Llewellyn Tribelhorn, Joel Trumper, Roger K. Tryon, Lynn Tubbs, Howard Tucker, Orman Turcotte, David Turner, James T. Tway, Gary M.	
Stuehm, George M. Stuver, Deane S. Surratt, Jordan Swan, Sweitzer, Richard B. T Talley, Reggie Talley, Terry Tanck, Douglas J. M. Tate, Richard D. Taylor, Richard (Dickey) Thomas, Thomas, John Thomas, Pobert L. Thomasson, Phillip Tiley, Bill Tomlin, Oliver B. Toyne, Llewellyn Tribelhorn, Joel Trumper, Roger K. Tryon, Lynn Tubbs, Howard Tucker, Orman Turcotte, David Turner, James T. Tway, Gary M.	
Stuehm, George M. Stuver, Deane S. Surratt, Jordan Swan, Sweitzer, Richard B. T Talley, Reggie Talley, Terry Tanck, Douglas J. M. Tate, Richard D. Taylor, Richard (Dickey). Thomas, Thomas, John Thomas, Robert L. Thomasson, Phillip Tiley, Bill. Tomlin, Oliver B. Toyne, Llewellyn. Tribelhorn, Joel Trumper, Roger K. Tryon, Lynn Tubbs, Howard Tucker, Orman Turcotte, David Tway, Gary M.	
Stuehm, George M. Stuver, Deane S. Surratt, Jordan Swan, Sweitzer, Richard B. T Talley, Reggie Talley, Terry Tanck, Douglas J. M. Tate, Richard D. Taylor, Richard (Dickey) Thomas, Thomas, John Thomas, Pobert L. Thomasson, Phillip Tiley, Bill Tomlin, Oliver B. Toyne, Llewellyn Tribelhorn, Joel Trumper, Roger K. Tryon, Lynn Tubbs, Howard Tucker, Orman Turcotte, David Turner, James T. Tway, Gary M.	

All-Time Letterwinners

II-TIME Letterw	/inners
anderhoff, L	1922-25
andervieren, Dan	2009
anTassel, Jared	2008
aughn, Howard	1918
erwers, Stephen	2004-05
ickers, Carylyle	1926-28
ickers, Charles	1939-40
ictor, Spook (Raymond)	1995-96
idakovich, Dick	1974
/idakovich, Dick/idakovich, Thomas E	1963-66
/oael. Joe	1993-94-95-96
orhees, Roy	1936-38
N	
N Vagner, William	1934-37
Vaite,	1923
Valker, David	1977
Valker, Marcus	2008-09
Valker, Mike	1977
Valker, Robert	1930
Valker, Willie	1995
Vallace, Barry K	1959, 62-64
Varner. James H	1963-64
Vatlev. Rudv	1977-80
Vatts, Oliver E	1958-61
Veems, Joseph A	1969-70
Veikel, John	
Velsh. Everett	1936-37
Vennemonk, Maurice	1924
Vest, Raymond	1913-16
Vesthoff, Robert	1949-50
Vesthoff, Robert Vestoby, William	1964-65
Vhalen, James E	1960
Vheinberg,	1924
Vhite, Chuckie (John)	1991
Vhite, Wilbur	1932-35
Villiams, Bernie	1926-28
Villiams, Mark	
Villiams, Matt	2002-05
Villiams, Raymond	1948-49 51
Villiams, Solomon	1980
Villiamson, Kim	
Vilmore, Joe	
Vilson, Brent	107/1-75
Vilson, Carren	1990
Vilson, David K	1056-50
Vilson, Roland	1027-20
Vood, Harold	
Voodard, Jesse	24-176100
Voodburg	1010
Voodbury, Vright, Lawrence	1062.66
viigiii, Lawielice	1903-00
/oder, Ryan	
oder, Ryan	1991-92-93-94
'oder, Stanley A	
oung, Barry	1978-80
•	
Zimdahl, Robert	1938

Award Winners



Most Valuable Player	
2007	Jason Smith, 7-0, F
2006	Jason Smith, 7-0, F
2005	Matt Nelson, 7-0, C
2004	Matt Nelson, 7-0, C
2003	Matt Nelson, 7-0, C
	Brian Greene, 6-8, F
2002	Brian Greene, 6-8, F
2001	John Sivesind, 6-3, G
2000	Ceedric Goodwyn, 6-9, F
1999	Milt Palacio, 6-3, G
1998	Jameel Mahmud, 6-0, G
1997	Bryan Christiansen, 6-5, G/F
1996	
1995	David Evans, 6-1, G
1994	
1993	Keith Bonds, 6-2, G
1992	Aaron Atkinson, 6-7, F

Best Defensive Player	
2007	Tim Denson, 6-1, G
2006	Freddy Robinson, 6-5, F
2005	Jason Smith, 7-0, F
2004	
2003	
2002	
2001	Ron Grady, 6-3, G
	Brian Greene. 6-8. F
2000	
1999	
1998	
1997	
	Britt Booker, 5-11, G
1996	
1995	Bobby Sellers, 6-1, G
1994	
1993	
1992	Keith Bonds, 6-2, G

Most	Improved	Plaver	Award

2007	Cory Lewis, G
2006	
	Sean Morris, G
	Stuart Creason, C
	Dwight Boatner, G
	Matt Williams, F
	Matt Nelson, C
	Andy Birley, G
	David Fisher, F
2000	Aki Palmer, G
	Ceedric Goodwyn, F
	Matt Barnett, F
	Jameel Mahmud, G
	Delmonte Madison, G/F
	Jon Laster, G
	Delmonte Madison, G/F
	Damon Crawford, F
	Dwayne Molyneaux, F
	Lynn Tryon, G

Most Inspirational Player

most mopilational i layt	<i>/</i> !
2007	Freddy Robinson, 6-5, F
2006	Andrew Patterson, 6-3, G
2005	Brian Lohrey, 6-5, G
2004	Jon Rakiecki, 6-3, G
2003	Andy Birley, 6-3, G
2002	Andy Birley, 6-3, G
2001	Aki Palmer, 5-10, G
2000	John Sivesind, 6-3, G
1999	John Sivesind, 6-3, G
1998	
1997	Jameel Mahmud, 5-11, G
1996	Delmonte Madison, 6-5, G/F
1995	Jon Laster, 6-3, G
	Delmonte Madison, 6-5, G/F
1994	Damon Crawford, 6-6, F
1993	Dwayne Molyneaux, 6-6, F
1992	Lynn Tryon, 6-3, G

Ram Basketball Program Award

2007	Stuart Creason, 7-0, F
2006	Cory Lewis, 6-0, G
2005	Matt Williams, 6-6, F
2004	Brian Lohrey, 6-5, G
2003	Andy Birley, 6-3, G
2002	Andy Birley, 6-3, G
2001	John Sivesind, 6-3, G
2000	Garrett Patik, 6-7, F
1999	Andre McKanstry, 6-0, G
1998	Matt Barnett, 6-8, F
1997	Matt Barnett, 6-8, F
1996	Joe Vogel, 6-10, C
1995	Joe Vogel, 6-10, C
1994	Ryan Yoder, 5-10, G
1993	Doug Larson, 6-8, C
	Ryan Yoder, 5-10, G
1992	Ryan Yoder, 5-10, G

First-Team All-WAC/All-MWC

2007	Jason Smith, 7-0, F
2006	Jason Smith, 7-0, F
1999	Milt Palacio, 6-3, G
1998	Milt Palacio, 6-3, G
1996	David Evans, 6-1, G
1994	Ryan Yoder, 5-10, G
1993	Keith Bonds, 6-2, G
1990	Mike Mitchell, 6-8, F
1989	Pat Durham, 6-8, F
1988	Pat Durham, 6-8, F
1986	Rich Strong, 6-9, 0
1979	Eddie Hughes, 5-10, G
1977	Alan Cunningham, 6-8, F
1973	Gary Rhoades, 6-3, G
1972	George Price, 6-2, G

Second-Team All-WAC/All-MWC

2010	Andy Ogide, 6-9, F
2008	Marcus Walker, 6-0, G
2005	Matt Nelson, 7-0, C
2002	Brian Greene, 6-8, F
2000	Ceedric Goodwyn, 6-7, F
1998	Jameel Mahmud, 5-11, G
1997	Bryan Christiansen, 6-6, G/F
1989	Joel Tribelhorn, 6-0, G
1987	Pat Durham, 6-9, F
1985	Rich Strong, 6-9, F
	Mike Gray, 6-9, C
1984	Rich Strong, 6-9, F
1983	Mark Steele, 6-9, F
1980	Eddie Hughes, 5-10, G
	Barry Young, 6-5, F
1976	Lorenzo Cash, 6-5, F
1975	Tim Hall, 6-8, F
	Barry Sabas, 6-3, G
1974	Tim Hall, 6-8, F
1972	Gary Rhoades, 6-3, G
1971	Mike Childress, 6-9, C
	Rick Fisher, 6-5, F
1970	Cliff Shegogg, 6-5, F

Third-	[nam	ΛII	RMMC	
1 IIII U-	ıcaııı	AII-	IVI VV G	

2009Marcus Walker, 6-0, (G
2004	
2003 Matt Nelson, 7-0,	

Honorable Mention All-WAC/All-MWC

HUHULADIC MEHLIUH	AII-WAG/AII-WWG
2006	Michael Harrison, 6-9, F
2005	Jason Smith, 7-0, F
	Matt Williams, 6-6, F
2003	Brian Greene, 6-8, F
	Andy Birley, 6-3, G
2002	Andy Birley, 6-3, G
1999	Andre McKanstry, 6-0, G
1995	David Evans, 6-1, G
1994	Damon Crawford, 6-5, F
	Jeff Shelley, 6-5, F
1993	Ryan Yoder, 5-10, G
	Aaron Atkinson, 6-7, F
	Keith Bonds, 6-1, G
	Andy Anderson, 6-7, F
1988	David Turcotte, 6-3, G
1987	David Turcotte, 6-3, G
1985	Todd Benn, 6-0, G
1984	Todd Benn, 6-0, G
	Mike Gray, 6-9, C
	Scott Mann, 6-7, F
1983	Ray Lego, 6-3, G
	Tim Murphy, 6-6, F
1982	Eddie Hughes, 5-10, G
	Mark Steele, 6-9, F
	Tim Murphy, 6-6, F
	Ray Lego, 6-3, G

Conference All-Tournament Team

2003	
	Brian Greene, 6-8, F
1996	David Evans, 6-1, G
1994	Delmonte Madison, 6-5, G/F
	Joe Vogel, 6-10, C
1989	Pat Durham, 6-8, F
1988	Pat Durham, 6-8, F

Postseason All-Star Games

2003	Matt Nelson, Pan-Am Trials
1976	Barry Sabas, Pizza Hut Classic
	Aloha Classic
1966	Lonnie Wright, East-West Game
1964	Lonnie Wright, Olympic Trials
1963	Bill Green
	East-West Hall of Fame Game
1960	Larry Hoffner
	Chuck Newcomb, (MVP, 26 points
	East-West Shrine Game
1958	Stan Albert
	East-West Shrine Game



Individual Records



SCORING

Career

1.	Pat Durham, 1986-89	1,980
2.	Bill Green, 1961-63	1,682
3.	Matt Nelson, 2002-05	1,637
4.	Rich Strong, 1983-86	1,555
5.	David Turcotte, 1985-88	1,508
6.	Barry Young, 1978-80	1,413
7.	Eddie Hughes, 1979-82	1,360
8.	Gary Rhoades, 1971-73	1,292
9.	Jason Smith, 2005-07	1,281
10.	Brian Greene, 2000-03	1,259

Season

1.	Pat Durham, 1988	6/6
2.	Bill Green, 1963	649
3.	Pat Durham, 1989	611
4.	Gary Rhoades, 1973	595
5.	Mike Mitchell, 1990	586
6.	Bill Green, 1962	573
7.	David Evans, 1996	568
8.	Milt Palacio, 1999	552
9.	Barry Young, 1978	548
0.	Marcus Walker, 2008	547
١		

Game

1.	Bill Green vs. Denver, 1963	48
2.	Bill Green vs. Regis, 1963	44
3.	Marcus Walker vs. Tennessee St., 2008	43
4.	Barry Young vs. Pacific, 1977	42
	Gary Rhoades vs. Arizona State, 1977	42
6.	Bill Green vs. Montana State, 1963	38
7.	Bill Green vs. Holy Cross, 1962	37
	Barry Young vs. UCLA, 1979	37
9.	Bill Green vs. Northwestern, 1962	36
	David Evans vs. RVII 1996	36

REBOUNDING

Career

1.	Pat Durham, 1986-89	851
2.	Rich Strong, 1983-86	805
3.	Matt Barnett, 1995-98	768
4.	Mike Childress, 1970-71	741
5.	Bill Green, 1961-63	726
3.	Jason Smith, 2005-07	683
7.	Brian Greene, 2000-03	669
3.	Tim Hall, 1973-75	663
9.	Richard Gregory, 1956-58	642
0.	Larry Hoffner, 1958-60	638

ť	1SUII	
١.	Mike Childress, 1970	. 392
2.	Mike Childress, 1971	. 349
3.	Jason Smith, 2007	. 304
1.	Gary Hibbard, 1956	. 288
5.	Pat Durham, 1987	. 271
3.	Tim Hall, 1974	. 269
7.	Dennis Stuehm, 1954	. 268
3.	Travis Lackey, 1972	. 267
9.	Bill Gossett, 1951	. 254
).	Pat Durham, 1989	. 251

uar	ne	
1.	Mike Childress vs. Rice, 1970	2
	Mike Childress vs. San Jose State, 1969	2
3.	Mike Childress vs. Arizona, 1970	2
	Mike Childress vs. Utah State, 1970	2
5.	Mike Childress vs. Wyoming, 1971	2
6.	Mike Childress vs. Denver, 1969	2
7.	Mike Childress vs. Arizona, 1971	2
	Alan Cunningham vs. Stanford, 1976	2
	Mike Childress vs. New Mexico, 1970	2
10.	Pat Durham vs. New Mexico, 1987	2
	Gary Rhoades vs. Utah State, 1971	2
	Mike Childress vs. Wyoming, 1970	2
	Mike Childress vs. Air Force, 1970	2
	Mike Childress vs. Missouri, 1969	2
	Tom Hopman vs. Montana State, 1966	
	Sonny Bustion vs. Oklahoma City, 1965	2
	*	

Mike Childress

ASSISTS Career

1.	Ryan Yoder, 1991-94	529
2.	Milt Palacio, 1997-99	425
3.	Bobby Sellers, 1993-96	
4.	Matt Barnett, 1995-98	368
5.	Micheal Morris, 2003-05	367
6.	Eddie Hughes, 1978-82	366
7.	David Turcotte, 1985-88	344
8.	Barry Bailey, 1985-88	334
9.	Andy Birley, 2000-03	324
0.	Rich Strong, 1983-86	294
Sea	ason	
	D 1/ 1 4000	004

sea	ason	
1.	Ryan Yoder, 1993	20
2.	Ryan Yoder, 1994	18
3.	Bobby Sellers, 1996	15
4.	Milt Palacio, 1998	14
5.	Milt Palacio, 1997	14
6.	Rudy Carey, 1974	14
7.	Cory Lewis, 2006	13
8.	Cory Lewis, 2007	13
9.	Milt Palacio, 1999	13
10.	Ryan Yoder, 1992	12
	•	

Game

uui	110	
1.	Ryan Yoder vs. Fort Lewis, 1993	12
	Rudy Carey vs. WiscMilwaukee, 1974	12
3.	Micheal Morris vs. San Diego State, 2005	11
	Bobby Sellers vs. Utah, 1996	11
	Bobby Sellers vs. Fresno State, 1995	11
	Ryan Yoder vs. New Mexico, 1994	11
	Ryan Yoder vs. Hawaii, 1994	11
	Ryan Yoder vs. Hawaii, 1993	11
	Ryan Yoder vs. Colorado, 1993	11
	Ryan Yoder vs. Fort Lewis, 1993	11
	Ryan Yoder vs. East Carolina, 1992	11
	Ryan Yoder vs. Rice, 1992	
	II D COALS MADE	

FIELD GUALS MADE

Career

1.	Pat Durham, 1986-89	705
2.	Rich Strong, 1983-86	629
3.	Matt Nelson, 2002-05	594
4.	Bill Green, 1961-63	578
5.	Eddie Hughes, 1979-82	566

Season

1.	Bill Green, 1963	. 21
2.	Pat Durham, 1989	. 21
3.	Marcus Walker, 2008	. 20
4.	Matt Nelson, 2003	. 20
5.	Gary Rhoades, 1973	. 20
6.	David Evans, 1996	. 19
7.	Ceedric Goodwyn, 2000	. 19
8.	Milt Palacio, 1999	. 18
9.	Brian Greene, 2002	. 18
10.	Jason Smith, 2006	. 17

Game

1.George Price vs. BYU; 1971

FIELD GOALS ATTEMPTED

Career

١.	Pat Durham, 1986-89	1,378
2.	Rich Strong, 1983-86	1,213
3.	Eddie Hughes, 1979-82	1,154
1.	David Turcotte, 1985-88	1,140
5.	Hal Kinard, 1952-55	1,137

Season

	Pat Durham, 1988	502
	Gary Rhoades, 1973	485
١.	Marcus Walker, 2008	467
١.	George Price, 1972	459
i.	Milt Palacio, 1999	418
i.	Dennis Stuehm, 1954	407
٠.	David Evans, 1996	403
.	Marcus Walker, 2009	397
).	Mike Mitchell, 1990	393
).	David Turcotte, 1988	392

Game

1	George Price vs	: RYII: 1971	

FIELD-GOAL PERCENTAGE

Career

•	001	
	Michael Harrison, 2006 (160-257)	623
	Matt Nelson, 2002-05 (594-965)	616
	Stuart Creason, 2005-08 (328-545)	602
	John Ford, 1996-00	587
	Jason Smith, 2004-08 (175-302)	579
	Lorenzo Johnson, 1994-98	573
	Bill Green, 1961-63	561
	David Fisher, 1999-01	559
	Joel Tribelhorn, 1989	539
).	Matt Williams, 2002-05	529
	,	

e	ason	
1.	Stuart Creason, 2007	67
2.	Matt Nelson, 2003	64
3.	Michael Harrison, 2006	62
4.	Stuart Creason, 2006	61
5.	Matt Nelson, 2002	61
6.	Matt Nelson, 2005	60
7.	Matt Nelson, 2004	59
8.	David Fisher, 2001	58
9.	Bill Green, 1962	58
0.	Jason Smith, 2007	57

Game (min. of 7 attempts)

1. 1.000 by many; last by Jason Smith vs. UCCS, 2005

Individual Records



FREE	: TH	ROV	vs i	NADE
_				

Career				
1.	Pat Durham, 1986-89	569		
2.	Bill Green, 1961-63	525		
3.	Matt Nelson, 2002-05	449		
4.	Gary Rhoades, 1971-73	425		
5.	Jason Smith, 2005-07	361		

Season

1.	Bill Green, 1963	219
2.	Pat Durham, 1989	218
3.	Gary Rhoades, 1973	201
4.	Pat Durham, 1988	172
5.	Bill Green, 1962	167
6.	Dennis Stuehm, 1954	156
7.	Jason Smith, 2007	154
8.	Mike Mitchell, 1990	143
9.	Jason Smith, 2006	142
10.	Pat Durham, 1987	140

Game

1.	Lonnie Wright vs. Wyoming; 1965	18
	Bill Green vs. Denver; 1963	18

FREE THROWS ATTEMPTED

Career

Season		
	Barry Young, 1978-80	
4.	Gary Rhoades, 1971-73	565
3.	Matt Nelson, 2002-05	593
2.	Bill Green, 1961-63	767

269	ISON	
1.	Bill Green, 1963	291
2.	Pat Durham, 1989	290
3.	Bill Green, 1962	263
4.	Gary Rhoades, 1973	258
5.	Dennis Stuehm, 1954	254
6.	Pat Durham, 1988	249
7.	Travis Franklin, 2010	244
8.	Aaron Atkinson, 1992	210
9.	Pat Durham, 1987	206
10.	Jason Smith, 2007	200

1. Gary Rhoades vs. TCU; 1972......21

FREE-THROW PERCENTAGE

∪a:	reer	
1.	Ryan Yoder, 1991-94	88
2.	Joel Tribelhorn, 1989	86
	John Sivesind, 1999-01 (142-166)	
4.	Mark Meredith, 1990-91	83
5.	Willis Gardner, 2008-09	82
Sea	ason	
1.	Mark Meredith, 1990 (64-69)	92
2	Ryan Voder 1994	91

1.	Mark Meredith, 1990 (64-69)	928
2.	Ryan Yoder, 1994	91
3.	John Sivesind, 2001 (59-65)	908
4.	Willis Garnder, 2008	896
5.	Ryan Yoder, 1992	88.
6.	Joel Tribelhorn, 1989 (59-68)	868
7.	Ryan Yoder, 1993	86
8.	Matt Williams, 2005 (70-83)	843
9.	Dorian Green, 2010 (109-131)	
10.	Keith Bonds, (72-87)	828

Season

1.	By Many 1.00	0	
	Last time: Jason Smith at New Mexico, 2006		

THREE-POINTERS MADE

Career

1.	Andy Birley, 2000-03	235
2.	John Sivesind, 1999-01	216
3.	Mark Meredith, 1990-91	154
4.	David Evans, 1995-96	150
5.	Bryan Christiansen, 1996-98	146
6.	Stephan Gilling, 2006-07	130
7.	Lynn Tryon, 1989-92	129
8.	Jon Rakiecki, 2002-05	126
9.	Ryan Yoder, 1991-94	123
0.	David Turcotte, 1985-88	120

Season			
1.	Andy Birley, 2003	90	
2.	David Evans, 1996	88	
3.	Bryan Christiansen, 1997	85	
4.	Mark Meredith, 1990	84	
5.	Andy Birley, 2002	80	
6.	Jeff Shelley, 1994	79	
7.	Joel Tribelhorn, 1989	76	
8.	John Sivesind, 1999	75	
9.	John Sivesind, 2000	74	
10.	Keith Bonds, 1993	72	

Game

uai	116	
1.	Sean Morris vs. Colorado, 2006	. 9
	Sean Morris at UNLV, 2005	. 9
	Aki Palmer at Michigan, 2000	. 9
4.	David Evans vs. East Carolina, 1995	. 8
5.	Andre McFarland vs. UC Davis, 2010	. 7
	Cory Lewis vs. Kansas State, 2007	. 7
	Andy Birley vs. Gardner-Webb, 2002	. 7
	John Sivesind at Michigan, 2000	. 7
	Willie Walker vs. Simon Fraser, 1994	. 7
	David Turcotte vs. Wyoming, 1987	. 7
	David Turcotte vs. Drexel, 1986	. 7

THREE-POINTERS ATTEMPTED Career

1.	Andy Birley, 2000-03	535
2.	John Sivesind, 1999-01	494
3.	Bryan Christiansen, 1996-99	393
4.	David Evans, 1995-96	386
5.	Jon Rakiecki, 2002-05	371
6.	Lynn Tryon, 1989-92	354
7.	Marcus Walker, 2008-09	347
8.	Mark Meredith, 1990-91	342
9.	Ryan Yoder, 1991-94	309
10.	Jameel Mahmud, 1996-98	304

Sea	ason	
1.	David Evans, 1996	223
2.	Bryan Christiansen, 1997	214
3.	Andy Birley, 2003	213
4.	Aaron Atkinson, 1992	210
5.	Jeff Shelley, 1994	202
6.	Marcus Walker, 2008	195
7.	Andy Birley, 2002	184
	John Sivesind, 1999	184
9.	Mark Meredith, 1990	179
10.	Jameel Mahmud, 1998	176

Gar	ne (Since Zuuu)	
1.	Sean Morris vs. Colorado, 2005	16
2.	Sean Morris vs. UNLV, 2005	14
3.	Adam Nigon vs. New Mexico, 2010	13
	John Sivesind vs. Wyoming, 2001	13
5.	Marcus Walker vs. No. Colorado, 2007	12
	Stephen Gilling vs. Western Michigan, 2005.	12
7.	Dorain Green vs. San Francisco, 2010	11
	Marcus Walker vs. TCU, 2009	11
	Sean Morris vs. New Mexico, 2005	11
	Andy Birley vs. Wyoming, 2003	11
	Andy Birley vs. New Mexico, 2002	11
	John Sivesind vs. Colorado, 2000	11

Andy Birley

THREE-POINT PERCENTAGE

Career

vai	CG1	
1.	Joel Tribelhorn, 1989	53
2.	Trent Shippen, 1988-89	48
3.	Aki Palmer, 2000-01	45
	Mark Meredith, 1990-91	45
5.	Andy Birley, 2000-03	43
6.	John Sivesind, 1999-01	43
7.	Stephan Gilling, 2006-07	42
8.	David Turcotte, 1985-88	42
9.	Sean Morris. 2005-06	40
10.	Keith Bonds, 1992-93	40
	,	

Sean Morris

ot o	15UII	
1.	Joel Tribelhorn, 1989	56
2.	Trent Shippen, 1988	52
3.	Aki Palmer, 2000	49
4.	John Sivesind, 2000	47
5.	Mark Meredith, 1990	46
6.	Jameel Mahmud, 1997	45
7.	David Turcotte, 1987	44
8.	John Sivesind, 2001	44
9.	Stephan Gilling, 2007	43
10.	Mark Meredith, 1991	43

Colorado State University Basketball [89] Individual Records | Freshman records



ST	ΈA	LS
----	----	----

Career

1.	Milt Palacio, 1997-99	152
2.	Brian Greene, 2000-03	131
3.	David Evans, 1995-96	116
4.	Eddie Hughes, 1979-82	112
5.	Pat Durham, 1986-89	109
6.	Cory Lewis, 2006-07	108
7.	Damon Crawford, 1991-94	107
8.	Ryan Yoder, 1991-94	106
9.	Eric Friehauf, 1988-90	103
10.	Micheal Morris, 2003-06	95

Season

,,,	13011	
1.	David Evans, 1996	. 72
2.	Andre McKanstry, 1999	. 68
3.	Damon Crawford, 1994	. 66
4.	Milt Palacio, 1999	. 60
5.	Cory Lewis, 2006	. 61
6.	Pat Durham, 1989	. 54
7.	Brian Greene, 2002	. 52
8.	Milt Palacio, 1998	. 48
	Delmonte Madison, 1996	. 48
	Eric Friehauf, 1988	. 48

Game

uar	ne
1.	Eddie Hughes vs. SDSU, 1982
	Milt Palacio vs. Nevada; 1999
3.	David Evans vs. BYU, 1996
	Damon Crawford vs. SEMS, 1993
	Milt Palacio at S. Alabama, 1999
6.	Tyler Smith vs. Boise State, 2007
	Tyler Smith vs. TCU, 2007
	David Evans vs. Utah, 1996
	Delmonte Madison vs. SDSU, 1996
	Damon Crawford vs. SDSU, 1994
	Damon Crawford vs. Utah, 1994
	Bobby Sellers vs. Rice, 1993
	Mark Meredith vs. Air Force, 1991



BLOCKS Career

oui	1001	
1.	Ryan Chilton, 1995-98	18
2.	Joe Vogel, 1993-96	18
3.	Pat Durham, 1986-89	17
4.	Matt Nelson, 2002-05	15
5.	Stuart Creason, 2007-08	15
6.	Jason Smith, 2005-07	14
7.	Micheal Morris, 2003-05	13
8.	Rich Strong, 1983-86	10
9.	Jason Smith, 2005-06	10
10.	John Ford, 1997-00	9
Sea	ason	
1.	Ryan Chilton, 1998	7
2.	Michael Harrison, 2006	6
	Jason Smith, 2006	6
4.	Ryan Chilton, 1997	6
5.	Joe Vogel,1996	
	Pat Durham, 1987	6
7.	Joe Vogel, 1994	5
8.	Jason Smith, 2007	4
9.	Pat Durham, 1988	4
10.	Micheal Morris, 2003	4
	Matt Nelson, 2003	4
	Pat Durham, 1989	

Game

uai	IIIG	
1.	John Ford vs. Florida A&M, 2000	11
2.	Joe Vogel at Utah, 1994	8
3.	Stuart Creason at Wyoming, 2007	7
	Jason Smith at Northern Colorado, 2006	7
	Joe Vogel vs. BYU, 1996	7
	Joe Vogel vs. Utah St., 1993	7
7.	Stuart Creason at TCU	6
	Michael Harrison vs. San Diego State, 2006	6
	Joe Vogel vs. San Diego State, 1996	6
	Ryan Chilton, Three Times	6
	-	

GAMES PLAYED

uicoi			
1.	Pat Durham, 1986-89	125	
	David Turcotte, 1985-88		
3.	Barry Bailey, 1985-88	122	
4.	Andy Birley, 2000-03	121	
5.	Brian Greene. 2000-03	120	





FRESHMAN RECORDS Scoring Average

	Eddie Hughes, 1979	15.4
	Matt Nelson, 2002	14.0
.	Dorian Green, 2010	11.8
	Jason Smith, 2005	
	Rich Strong, 1983	

Rebounding Average

ICN	Juliuliy Avelaye	
1.	Rich Strong, 1983	6.
2.	Jason Smith, 2005	5.
	Kish Lewis, 1995	
	Matt Nelson, 2002	
5.	Mark Jung, 1979	4.
	3,	

Assists

"	31313	
	Micheal Morris, 2003	12
	Eddie Hughes, 1979	
	Dorian Green, 2010	
	John Dudley, 1983	
	David Turcotte, 1985	
	2414 1410010, 1000 1111111111111111111111	

Games Played

Micheal Morris, 2003	33
Dorian Green, 2010	32
Pierce Hornung, 2010	32
Lance Irvin, 1988	32
Andre McFarland, 2008	
Josh Simmons, 2008	32
Flynn Clayman, 2008	32
Adam Nigon, 2008	32


Games Started

١.	Dorian Green, 2010	32
2.	Andre McFarland, 2008	31
3.	Rich Strong, 1983	30
	Eddie Hughes, 1979	
5.	Stephan Gilling, 2006	24
	,	

Blocked Shots

1.	Micheal Morris, 2003	4
2.	Matt Nelson, 2002	4
	Jason Smith. 2005	
4	Kish Lewis, 1995	:
	Ryan Chilton, 1995	
٠.	,	ı

Team Records



SINGLE SEASON

	NGLE SEASON	
Wi	ns	
1.	1988-89	23
2.	1953-54	22
	1987-88	22
4.	1989-90	21
5.	1996-97	20
	1997-98	
Pη	ints	
1.	2002-03	2.450
2	1995-96	
3.	1994-95	,
4.	2005-06	
5.	1987-88	
J.	1907-00	2,202
Eio	eld Goals Made	
1.	2002-03	076
2.	1995-96	•••••••••••••••••••••••••••••••••••••••
3.	1978-79	
4.	2005-06	
5.	1974-75	/9/
г:-	uld Caala Attamata	
	eld Goals Attempte	;a
1.	1972-73	1970
F:-		
	eld-Goal Percentaç	
1.	2002-03	
	1995-96	
3.	1962-63	
4.	2005-06	
5.	1975-76	
	2006-07	488
	ocked Shots	
1.	2005-06	
2.	2004-05	
3.	2002-03	
4.	1995-96	141
5.	2003-04	140

Fev	west Points Allowed	
1.	1965-66	1,57
2.	1966-67	1.58
3.	1982-83	1.64
4.	1976-77	
5.	1997-98	
		,
Re	bounds	
1	1970-71	1 23
2.	1994-95	
3.	1971-72	
4	1972-73	
5.	1974-75	
		,
Ste	eals	
1	1998-99	24
2	2009-10	
3.	2005-06	
4.	1993-94	
5	1995-96	
٥.		
Scr	oring Average	
1	1971-72	70
2.	1995-96	
3.	1993-94	
4.	1974-75	
5	1978-79	
٥.		
Thi	ree-Point Percentage	
1.	1988-89 (141-305)	46
2.	1999-00 (255-579)	
3.	1987-88 (135-323)	
4.	1989-90 (187-449)	41
5.	2000-01 (183-454)	40
٠.		

Three-Pointers Attempted
1. 1999-00......
2. 2007-08.....

1993-94.

1998-99.

5. 2008-09...

.403

..579

.577

.561

.543

.542

ned an appearance in the NCAA tournament	
Three-Pointers Made 1. 1999-00	12 96 93
SINGLE GAME Points 1. Fort Lewis, 1993 1 2. West Texas State, 1971 1 3. Fort Lewis, 1992 1 4. Air Force, 1972 1 TCU, 1972 1 New Mexico State, 1966 1	17 13 09 09
Field Goals 1. Air Force, 1972. 2. Texas-Arlington, 1984	42 40 39
Field Goal Attempts 1. Cal State Fullerton; 1970	99
Field-Goal Percentage 1. Denver, 2002	88 86 85 79
Field-Goal Perecntage (Half)	10
1 Denver: 2001 8	10

Fre	ee-Throw Attempts
1.	UNLV, 200456
2.	San Diego State, 200453
3.	Oral Roberts, 198950
4.	Washington State, 200347
5.	Arizona State, 197845
٥.	Alizona State, 197645
ا _	
Fre	ee Throws Made
1.	Oral Roberts, 198939
2.	San Diego State, 200437
3.	TCU, 200634
	UNLV, 200434
	West Texas A&M, 199434
	, , , , ,
D.	bounds
_	
1.	West Texas State, 197079
2.	Indiana State, 197570
3.	Fort Lewis, 199466
4.	Boise State, 197562
5.	Fort Lewis, 199357
Th	ree-Pointers Attempted
1.	Utah, 200832
2.	Fresno State, 199328
۷.	
•	Fresno State, 1993
3.	Michigan, 200027
	Hawaii, 199727
	New Mexico, 199427
Th	ree-Pointers Made
1.	Michigan, 200017
2.	FourTimes14
	Last vs. SDSU: Jan. 29. 2008
	Euct vo. 0500, 0um 20, 2000
Th	roo Doint Doroontono
	ree-Point Percentage
1.	New Mexico, 19891.000
2.	Wyoming, 1991714
3.	Colorado, 2008667
	Wyoming, 2010667
5.	Utah, 1996650
Ass	sists
1.	Fort Lewis, 199330
2.	Colorado, 199427
3.	Stetson, 2005
٥.	
_	Wyoming, 198526
5.	UCCS, 200625
Blo	ocked Shots
	Auburn, 200612
1.	/www.ii, 2000IZ
1.	Pepperdine, 2006
1.	Pepperdine, 200612
1. 4.	Pepperdine, 200612 Wyoming, 200612
	Pepperdine, 2006
	Pepperdine, 2006
	Pepperdine, 2006 12 Wyoming, 2006 12 Drake, 2005 11 San Diego State, 2004 11 New Mexico, 2003 11
	Pepperdine, 2006

OPPONENT TEAM RECORDS
Points
1. lowa, 1981113
2. New Mexico, 1978111
3. Oklahoma, 1987108
4. Arizona, 1975107
5. Arizona State, 1975104
Field Goals
1. Brigham Young, 197944
2. Brigham Young, 197839
3. Arizona State, 197838
4. Brigham Young, 200937
New Mexico, 197837
,
Field-Goal Percentage 1. Air Force, 2003719
2. Brigham Young, 2009
3. San Diego State, 2006
Brigham Young, 1979638
5. Denver, 1977630
Free-Throw Attempts
1. New Mexico, 200047
2. Arkansas-Little Rock, 200245
3. Montana State, 200444
Northwestern, 198044
5. Pepperdine, 200543
Free Throws
1. New Mexico, 200039
2. Colorado, 199934
3. Rice, 200730
Utah, 200530
UNLV, 200430
Brigham Young, 199430
0
Rebounds
1. Arizona State, 197559
2. Brigham Young, 198058
3. Brigham Young, 198856
4. Utah, 197552
Three-Point Field Goal Attempts
1. UNLV, 200737
2. Arkansas Tech, 200634
UTEP, 199534
Oral Roberts, 199034
5. Fresno State, 199733
Three-Point Field Goals
1. Michigan, 200017
2. UNLV, 200715
Air Force, 200715
New Mexico, 199415

Brigham Young, 199015

Colorado State University Basketball [91]

All-Time Series

Opponent	Overall	Home	Road	Opponent	Overall	Home	Road	Opponent	Overall	Home	Road	Opponent	Overall	Home	Road
Adams State	3-0	3-0		Emporia	0-2		0-2	New Mexico	41-66	29-23	#12-43	Southern Illinois	1-2	1-0	0-2
Air Force	65-30	35-9	#30-21	Florida	1-0		#1-0	New Mexico State	2-1	2-0	0-1	SIU-Edwardsville	1-0	1-0	
Alabama	0-1	0-0	#0-1	Florida A&M	1-0		#1-0	New Orleans	2-0	2-0	0-0	SMU	2-4	1-0	0-4*
Alabama State	1-0		#1-0	Florida Atlantic	1-0	1-0	#1 U	New York	1-0		1-0	Southern Mississippi	1-0		1-0
Alabama-Huntsville	1-0	1-0	#1-0	Florida State	0-1	1-0	#0-1	North Carolina	1-0		#1-1	Southern Oregon	1-0	1-0	1-0
	1-0	1-0		Fordham	0-1		#0-1 0-1	North Dakota	1-0	1-0	#1-1	Southwest Kansas	0-2		0-2
American Appalachian State	1-0	1-0		Fort Lewis	3-0	3-0	U-1 	North Dakota State	2-1	2-0	0-1	Southwest Louisiana	1-0	1-0	U-Z
• • •		I											_		
Arizona	11-14	9-3	2-11	Fresno State	8-10	8-2	0-8	North Texas	4-2	3-0	1-2 	Southwest Texas	1-0	1-0	0-4
Arizona State	7-15	6-6	1-9	Gardner-Webb	2-1	1-0	0-1	Northeast Louisiana	1-0	1-0		Stanford	2-6	2-2	
Arkansas -Little Rock	0-2	0-1	0-1	Georgia Tech	0-1	1-0	0-1	Northeastern	1-0	#1-0		Stetson	2-0	1-0	1-0
Arkansas - Pine Bluff	1-0	1-0		Gonzaga	2-2	1-0	1-2	Northern Arizona	2-2	2-0	#0-2	Syracuse	0-1		#0-1
Arkansas State	3-0	2-0	1-0	Hampton				Northern Colorado	61-35	43-11	18-24	Tennessee-Chattanooga	0-1		0-1
Arkansas Tech	1-0	1-0		Hastings	1-0	1-0		Northwest Oklahoma	2-0	2-0		Tennessee State	1-0		#1-0
Auburn	1-2	1-0	0-2	Hawaii	23-21	15-4	.#8-17	Northwestern	1-2	0-1	1-1	Texas	0-2		0-2
Austin Peay State	0-1	0-1		Holy Cross	0-1		0-1	Northwestern State (La.)	2-0	1-0	1- 0	Texas A&M	2-1	0-1	2-0
Baylor	3-4	2-0	#1-4	Houston	1-1	1-0	#0-1	Ohio	0-2	0-1	0-1	Texas A&M Kingsville	1-0	1-0	
Boise State	5-2	4-0	1-2	Idaho	6-7	2-1	4-6	Ohio State	0-1	0-0	#0-1	Texas-Arlington	2-0	1-0	1-0
Boston College	1-1	0-0	#1-1	Idaho State	1-7	8-1	5-6	Oklahoma	1-2		1-2	Texas-El Paso	24-45	22-35	14-48*
Bucknell	1-0	1-0		Illinois	0-1		0-1	Oklahoma City	3-2	1-0	#2-2	Texas-Pan American	4-0	2-0	2-0
Buffalo	0-1		0-#1	Indiana	0-2		0-2	Oklahoma Panhandle St.	0-1	0-1		TCU	7-10	5-3	#2-7
BYU	46-88	33-30	#13-58	Indiana State	1-2	1-0	0-2	Oklahoma State	1-4	1-1	#0-3	Texas Southern	1-0	1-0	0-0
BYU-Hawaii	1-0	1-0	0-0	Indiana State-Evansville	1-0	1-0		Oral Roberts	3-1	2-0	1-1	Texas State	1-0	1-0	
UC Davis	1-0	0-0	#1-0	Iowa	2-2	1-0	1-2	Oregon	1-7	0-1	1-6	Texas Tech	3-5	1-2	#2-3
UC San Diego	1-0	1-0		Iowa State	1-5	0-2	#1-3	Oregon State	4-2	1-0	#3-2	Toledo	3-2	1-1	2-1
Cal Poly	1-0	1-0		IPFW	2-0	2-0	0-0	Pacific	3-2	2-0	#1-2	Troy State	1-0	1-0	
Cal State Fullerton	5-2	5-0	#0-2	IUPUI	1-1	1-0	0-1	Pan American	3-0	2-0	1-0	Tulsa	2-3	1-1	1-2
Cal State Los Angeles	0-1	0-1		Jacksonville	1-0		#1-0	Penn State	1-0		1-0	UCLA	3-4	1-0	#2-4
Cal State Northridge	4-0	4-0		Kansas				Pepperdine	3-3	1-0	#2-3	UNLV	8-31	5-13	#3-18
Central Connecticut	1-0	#1-0		Kansas State	5-7	3-1	2-6	Phillips	2-0	2-0		U.S. International	3-0	2-0	1-0
Chapman	3-0	2-0	1-0	Kent State	1-0	1-0		Portland	1-1	1-0	0-1	Utah	45-98	29-39	#16-61
Chattanooga	1-0		#1-0	Lamar	1-0	1-0		Portland State	5-0	2-0	#3-0	Utah State	43-48	27-15	8-33
Chicago State	1-0	1-0		Lewis & Clark	1-0		1-0	Prairie View A&M	1-0	1-0		Valparaiso	0-1		0-#1
Cleveland State	4-0	2-0	#2-0	Long Beach State	2-0	1-0	1-0	Pratt (Kan.)	0-1	0-1		Vermont	1-0		#1-0
Colorado	35-85	27-30	#8-55	Loyola-Chicago	1-1	1-0	0-1	Purdue	1-4	1-1	0-3	Villanova	0-1		0-1
Colorado College	22-33	18-14	4-19	Loyola Marymount	1-4	1-1	0-3	Regis	22-7	12-3	10-4	Washington	1-1	1-0	0-1
Colorado-Colo, Springs	1-0	1-0		Marshall	2-1	1-0	1-1	Rice	5-3	3-0	#1-3	Washington State	8-1	3-1	#5-0
Colorado Mines	46-18	28-6	18-12	Massachusetts	1-0		#1-0	Rutgers	1-0		1-0	Weber St.	1-5	1-2	#0-3
Cornell	1-0		1-0	Mayville State	1-0	1-0	0-0	Sacramento State	4-0	2-0	2-0	West Alabama	1-0	1-0	
Creighton	1-3	1-1	0-2	McNeese State	2-0	1-0	1-0	Sam Houston State				West Texas A&M	8-2	5-0	3-2
Dakota Wesleyan	0-1		0-1	McPherson (Kan.)	1-0		1-0	St. Bonaventure	1-1		1-#1	Western Michigan	3-0	1-0	#2-0
Dayton	1-0		#1-0	Mesa	2-0	2-0		St. Louis	0-1		0-1	Western St.	6-3	6-3	# Z O
Denver	89-69	51-28	#38-41	Metro State	2-0	2-0		St. Martin's	0-1	0-1		Whitworth	1-1		1-1
DePauw	2-0	2-0	#30-41 	Michigan	0-2	0-1	0-1	St. Mary's	2-1		#2-1	Wichita St.	1-7	1-3	.0-4
Detroit	0-2		0-2	Michigan State	0-1		0-1	San Diego State	35-29	23-8	#12-21	William & Mary	0-1		#0-1
Doane	1-0	1-0	U-Z	Minnesota	1-4	1-1	0-1	San Francisco	1-3	1-0	0-3	Winston-Salem State	1-0	0-0	#1-0
Dominican				Missouri	1-4	1-0	0-3 0-1	San Jose State	6-0	3-0	#3-0	Wisconsin-Green Bay	2-2	2-0	#1-0 0-2
Drake	5-4	3-0	#2-4	Mississippi	1-1	1-0	U-1	Santa Barbara	1-0	3-0 1-0	#3-0	Wisconsin-La Crosse	1-0	1-0	U-Z
	_			• • • • • • • • • • • • • • • • • • • •					-						
Drexel	1-1	0-1	#1-0	Montana	18-13	13-3	5-10	Santa Clara	0-1		0-1	Wisconsin-Milwaukee	1-0	1-0	
Duke	0-1		#0-1	Montana State	11-4	7-2	4-2	Seattle	3-5	3-1	0-4	WiscStevens Point	0-1	0-1	 #20.70
Duquesne	0-1		0-1	Montana State-Northern	1-0	1-0		Simon Fraser	4-0	4-0		Wyoming	83-129	44-51	#39-78
East Carolina	1-1	1-0	0-1	Montana Tech	3-0	3-0		South Alabama	1-1	1-0	0-1	Yale	2-0	2-0	#1-0
East Tennessee State				Morehead State	0-1	0-0	0-1	South Carolina	1-1	1-0	0-1				
Eastern Illinois	1-1	1-0	0- 1	Morris Brown	1-0	1-0	0-0	South Carolina State	1-0	0-0	#1-0	*Includes neutral site pos		nament game	BS.
Eastern Kentucky	2-1	1-0	#1-1	Muscatine (Iowa)	0-1	0-1		South Florida	2-0	1-0	1-0	#Includes Neutral Site Ga	mes.		
Factorn Michigan	1-0	1-0		Mahraeka	3-7	2-2	1-5	Southeast Missouri State	2-0	1-0	1-0				

3-7

1-0

4-6

2-2

1-0

2-2

1-5

2-4

Southeast Missouri State

Southern California

Southern Colorado

2-0

2-6

5-0

1-0

0-3

5-0

1-0

2-3

Eastern Michigan

Eastern Montana

Eastern Washington

1-0

2-0

5-0

1-0

1-0

4-0

Nebraska

Nevada

Nebraska-Omaha

1-0

1-0

[#]Includes Neutral Site Games.

²⁰¹⁰⁻¹¹ Opponents in Bold

Coaching Records

			Co	nfere	nce			Ove	erall					Co	nferer	nce			Ove	rall	
Year	Coach	W	L			RANK	W	L	PTS.	OPP.	Year	Coach	W	L			RANK	W	L	PTS.	OPP.
1901-02	None	-	-	-	-	_	2	0	73	19	1957-58	Jim Williams	9	5	940	861	T2	14	11	1641	1578
1902-03	None	-	-	-	-	_	1	0	19	17	1958-59	Jim Williams	6	8	930	959	6	8	14	1431	1490
1904-05	None	-	-	-	-	_	2	2	70	107	1959-60	Jim Williams	10	4	1007	902	T1	13	10	1603	1445
1905-06	Claude Rothgeb	-	-	-	-	_	2	2	109	123	1960-61	Jim Williams	12	2	926	759	T1	17	9	1678	1506
1906-07	Claude Rothgeb	-	-	-	-	_	5	3	234	245	1961-62	Jim Williams	10	4	942	854	3	18	9	1766	1670
1907-08	Claude Rothgeb	-	-	-	-	_	2	3	131	157	1962-63	Jim Williams	-	-	-	-	_	18	5	1650	1399
1909-10	Claude Rothgeb	-	-	-	-	_	1	2	105	125	1963-64	Jim Williams	-	-	-	-	_	16	9	1712	1506
1910-11	George Cassidy	-	-	-	-	_	5	4	294	255	1964-65	Jim Williams	-	-	-	-	_	16	8	1780	1623
1911-12	Harry Hughes	-	-	-	-	_	3	5	198	178	1965-66	Jim Williams	-	-	-	-	_	14	8	1667	1575
1912-13	Harry Hughes	-	-	-	-	_	4	4	210	188	1966-67	Jim Williams	-	-	-	-	_	13	10	1653	1580
1913-14	Harry Hughes	-	-	-	-	_	5	3	286	199	1967-68	Jim Williams	-	-	-	-	_	11	13	1766	1830
1914-15	Harry Hughes	-	-	-	-	_	7	3	285	221	1968-69	Jim Williams	-	-	-	-	_	17	7	1715	1620
1915-16	Harry Hughes	-	-	-	-	_	6	6	317	297	1969-70	Jim Williams	7	7	1096	1157	T5	14	9	1799	1686
1916-17	Harry Hughes	-	-	-	-	_	8	5	396	297	1970-71	Jim Williams	7	7	1121	1071	5	15	10	1981	1833
1917-18	Harry Hughes	-	-	-	-	_	5	5	259	248	1971-72	Jim Williams	7	7	1136	1161	T4	15	9	1901	1755
1918-19	Harry Hughes	-	-	-	-	_	1	13	262	414	1972-73	Jim Williams	5	9	957	1029	6	13	15	1964	2006
1919-20	Harry Hughes	-	-	-	-	_	5	5	259	248	1973-74	Jim Williams	5	9	922	911	7	12	14	1764	1684
1920-21	Harry Hughes	-	-	-	-	_	4	7	229	273	1974-75	Jim Williams	6	8	1051	1047	5	14	12	1990	1837
1921-22	Harry Hughes	-	-	-	-	_	4	7	218	254	1975-76	Jim Williams	6	8	1038	1087	T5	10	16	1915	1992
1922-23	Harry Hughes	-	-	-	-	_	0	1	13	26	1976-77	Jim Williams	6	8	966	946	T5	13	12	1770	1648
1923-24	Harry Hughes	6	3	190	221	2	6	5	217	260	1977-78	Jim Willliams	8	6	1087	1092	3	18	9	2055	1972
1924-25	Harry Hughes	2	10	208	356	7	2	10	208	356	1978-79	Jim Williams	3	9	837	919	T6	11	16	1986	2006
1925-26	P.E. Lavik	2	10	264	433	7	2	11	286	457	1979-80	Jim Williams	5	9	1032	1098	5	10	17	1969	2083
1926-27	P.E. Lavik	4	8	310	366	6	4	8	310	366	1980-81	Tony McAndrews	1	15	880	1140	9	3	24	1554	1911
1927-28	P.E. Lavik	5	7	411	469	T5	5	7	411	469	1981-82	Tony McAndrews	2	14	843	949	9	8	19	1536	1655
1928-29	Joe Ryan	6	6	401	398	T5	6	6	401	398	1982-83	Tony McAndrews	6	10	894	935	T7	11	17	1611	1645
1929-30	Joe Ryan	4	10	425	500	7	4	10	425	500	1983-84	Tony McAndrews	9	7	962	961	T4	16	14	1828	1794
1930-31	Joe Ryan	4	8	335	370	7	4	8	335	370	1984-85	Tony McAndrews	9	7	1067	1057	T3	18	12	2077	2001
1931-32	Joe Ryan	4	8	340	336	5	4	8	340	336	1985-86	Tony McAndrews	6	10	1044	1074	7	11	18	1816	1887
1932-33	Joe Ryan	7	5	364	375	3	7	5	364	375	1986-87	Tony McAndrews	7	9	1039	1092	6	13	16	1922	2020
1933-34	Joe Ryan	5	7	283	351	6	5	7	283	351	1987-88	Boyd Grant	8	8	1009	955	T5	22	13	2202	2007
1934-35	Saaly Salwachter	6	6	302	295	5	6	6	302	295	1988-89	Boyd Grant	12	4	1046	972	1	23	10	2125	2012
1935-36	Sam Campbell	3	9	484	612	6	3	9	484	612	1989-90	Boyd Grant	11	5	1017	958	T1	21	9	2029	1778
1936-37	Sam Campbell	7	5	457	462	4	7	6	482	504	1990-91	Boyd Grant	6	10	904	959	7	15	14	1814	1783
1937-38	John Davis	3	9	484	612	6	7	9	652	740	1991-92	Stew Morrill	8	8	1049	1091	T6	14	17	2004	2049
1938-39	John Davis	2	10	410	602	7	2	14	519	764	1992-93	Stew Morrill	9	9	1282	1279	T4	17	12	2170	2074
1939-40	John Davis	3	9	511	611	T5	6	12	797	891	1993-94	Stew Morrill	8	10	1314	1312	5	15	13	2153	2007
1940-41	John Davis	4	8	418	484	T5	10	9	699	695	1994-95	Stew Morrill	7	11	1305	1359	7	17	14	2321	2305
1941-42	John Davis	1	11	380	601	7	3	16	616	844	1995-96	Stew Morrill	11	7	1377	1362	4	18	12	2355	2224
1942-43	John Davis	0	4	139	237	2	7	9	622	637	1996-97	Stew Morrill	10	6	1169	1188	4	20	9	2180	2021
1944-45	John Davis	-	-	-	-	_	7	11	712	819	1997-98	Stew Morrill	8	6	893	886	T4	20	9	2011	1790
1945-46	E.D. Taylor	6	6	510	534	T4	15	9	1101	1005	1998-99	Ritchie McKay	7	7	1045	1010	T4	19	11	2168	1991
1946-47	E.D. Taylor	1	11	488	654	7	3	18	850	1089	1999-00	Ritchie McKay	8	6	963	924	4	18	12	2105	1924
1947-48	E.D. Taylor	1	9	458	614	6	6	15	1085	1190	2000-01	Dale Layer	6	8	896	875	T4	15	13	1932	1774
1948-49	E.D. Taylor	3	17	980	1227	6	14	21	1843	1935	2001-02	Dale Layer	3	11	930	1015	T7	12	18	2064	2047
1949-50	H.B. Lee	2	18	870	986	6	7	23	1410	1499	2002-03	Dale Layer	5	7	962	1011	6	19	14	2450	2363
1950-51	Bill Strannigan	6	14	994	1111	6	13	20	1748		2003-04	Dale Layer	4	10	933	1026	T7	13	16	2036	
1951-52	Bill Strannigan	3	11	798	880	7	13	15	1770	1759	2004-05	Dale Layer	3	11	911	1002	T7	11	17	1966	1943
1952-53	Bill Strannigan	5	9	923	970	T5	12	14	1652	1643	2005-06	Dale Layer	4	10	1167	1224	8	16	15	2294	2219
1953-54	Bill Strannigan	12	2	905	813	1	22	7	1906	1689	2006-07	Dale Layer	6	10	1156		T6	17	13	2178	2130
1954-55	Jim Williams	5	9	894	944	5	11	12	1464	1520	2007-08	Tim Miles	0	16	976	1206	9	7	25	2051	
1955-56	Jim Williams	7	7	933	945	T3	12	13	1608	1651	2008-09	Tim Miles	4	12	1149		8	9	22	2142	2300
1956-57	Jim Williams	6	8	927	939	6	9	16	1651	1739	2009-10	Tim Miles	7	9	1020		T5	16	16	2120	2134



Cumulative Coaching Re	ecords				
Coach	Years	Games	Won	Lost	Pct.
No Coach	3	7	5	2	.714
Claude Rothgeb (1906-08, 10)	4	20	10	10	.500
George Cassidy (1911)	1	9	5	4	.556
Harry Hughes (1912-25)	14	139	60	79	.432
P.E. Lavik (1926-29)	3	37	11	26	.297
Joe Ryan (1929-34)	6	74	30	44	.405
Saaly Salwachter (1935)	1	12	6	6	.500
Sam Campbell (1936-37)	2	25	10	15	.400
John Davis (1938-43, 45)	7	122	42	80	.344
E.D. Taylor (1946-49)	4	101	38	63	.376
H.B. Lee (1950)	1	30	7	23	.233
Bill Strannigan (1951-54)	4	116	60	56	.517
Jim Williams (1955-80)	26	645	352	293	.546
Tony McAndrews (1981-87)	7	200	80	120	.400
Boyd Grant (1988-91)	4	127	81	46	.638
Stew Morrill (1992-98)	7	207	121	86	.585
Ritchie McKay (1999-2000)	2	60	37	23	.617
Dale Layer (2001-07)	7	209	103	106	.493
Tim Miles (2007-present)	3	95	32	63	.337
Totals	106	2235	1090	1145	.488

Annual Leaders

	uai Luaudis		
Scoring			
Year	Player, Pos.	Pts.	Avg.
2009-10	Dorian Green, G	376	11.8
2008-09	Marcus Walker, G	462	17.1
2007-08	Marcus Walker, G	547	17.1
2006-07	Jason Smith, F	504	16.8
2005-06	Jason Smith, F	503	16.2
2004-05	Matt Nelson, C	427	15.8
2003-04	Matt Nelson, C	374	15.6
2002-03	Matt Nelson, C	527	17.0
2001-02	Brian Greene, F	485	16.2
2000-01	John Sivesind, G	352	12.6
1999-00 1998-99	Ceedric Goodwyn, F	533 552	17.8 18.4
1997-98	Milt Palacio, G Jameel Mahmud. G	398	13.7
1996-97	Bryan Christiansen, G/F	451	15.6
1995-96	David Evans, G	568	18.9
1994-95	David Evans, G	427	17.1
1993-94	Damon Crawford, F	469	16.8
1992-93	Keith Bonds, G	390	13.4
1991-92	Aaron Atkinson, F	420	13.5
1990-91	Chuckie White, F	392	14.5
1989-90	Mike Mitchell, F	586	19.5
1988-89	Pat Durham, F	611	18.5
1987-88	Pat Durham, F	676	19.3
1986-87	Pat Durham, F	526	18.1
1985-86	Rich Strong, C	490	16.9
1984-85	Rich Strong, C	400	13.3
1983-84	Rich Strong, C	399	13.3
1982-83	Mark Steele, F	337	13.5
1981-82	Mark Steele, F	292	11.7
1980-81	Eddie Hughes, G	346	13.7
1979-80	Barry Young, F	397	14.7
1978-79	Barry Young, F	468	17.5
1977-78	Barry Young, F	548	20.2
1976-77 1975-76	Alan Cunningham, F Lorenzo Cash, F	457 486	19.0 18.7
1974-75	Barry Sabas, G	368	14.2
1973-74	Tim Hall, F	409	15.7
1972-73	Gary Rhoades, G	597	21.3
1971-72	George Price, F	465	19.4
1970-71	Rick Fisher, F	450	18.7
1969-70	Cliff Shegogg, F	435	18.9
1968-69	Cliff Shegogg, F	400	16.6
1967-68	Lloyd Kerr, G	350	14.6
1966-67	Bob Rule, F	340	14.8
1965-66	Lonnie Wright, G	459	20.9
1964-65	Lonnie Wright, G	434	19.7
1963-64	Lonnie Wright, G	353	14.1
1962-63	Bill Green, C	649	28.2
1961-62	Bill Green, C	573	21.2
1960-61	Bill Green, C	440	17.7
1959-60	Chuck Newcomb, F	395	17.2
1958-59	Chuck Newcomb, F	344 346	15.6
1957-58 1956-57	Chuck Newcomb, F Stan Albert, G	365	13.8 15.2
1955-56	Gary Hibbard, C	391	17.0
1953-56	Hal Kinard, G	305	13.3
1953-54	Dennis Stuehm, C	480	16.6
1952-53	Dennis Stuehm, C	296	11.4
1951-52	Bob Betz, G	291	10.4
1950-51	Bill Gossett, C	464	14.2
1949-50	Glen Anderson, F	365	12.2
1948-49	Don Dobler, F	379	10.8
1947-48	Don Dobler, F	281	13.1

	_		
Reboun			
Year	Player, Pos.	Reb.	Avg.
2009-10	Andy Ogide, F	208	6.5
2008-09 2007-08	Andy Ogide, F	173 159	5.8
2007-08	Ronnie Aguilar, C Jason Smith, F	304	6.1 10.1
2005-07	Jason Smith, F	227	7.3
2003-00	Matt Nelson, C	159	5.9
2003-04	Matt Nelson, C	137	5.7
2002-03	Brian Greene, F	204	6.2
2001-02	Brian Greene, F	226	7.5
2000-01	Garrett Patik, F	167	6.0
1999-00	Garrett Patik, F	167	5.6
1998-99	Milt Palacio, G	157	5.2
1997-98	Matt Barnett, F	219	7.6
1996-97	Matt Barnett, F	226	7.8
1995-96	Matt Barnett, F	196	6.5
1994-95	Kish Lewis, F	176	5.7
1993-94	Jeff Shelley, F	221	7.9
1992-93	Doug Larson, F	148	5.1
1991-92	Doug Larson, F	176	5.7
1990-91	Chuckie White, F	163	6.0
1989-90	Mike Mitchell, F	201 251	6.7
1988-89 1987-88	Pat Durham, F Pat Durham, F	228	7.6 6.5
1986-87	Pat Durham, F	271	9.4
1985-86	Rich Strong, C	221	7.6
1984-85	Rich Strong, C	211	7.0
1983-84	Rich Strong, C	198	6.6
1982-83	Mark Steele, F	184	7.1
1981-82	Mark Steele, F	150	6.0
1980-81	Rick Semin, F	126	4.8
1979-80	Rudy Watley, F	189	7.0
1978-79	Rudy Watley, F	168	6.1
1977-78	Alan Cunningham, F	246	9.1
1976-77	Larry Paige, C	218	8.7
1975-76	Lorenzo Cash, F	157	6.0
1974-75 1973-74	Tim Hall, F	191 269	7.3 7.1
1973-74	Tim Hall, F Gary Rhoades, G	209	7.1
1971-72	Travis Lackey, F	267	11.1
1970-71	Mike Childress. F	349	13.9
1969-70	Mike Childress, F	392	17.0
1968-69	Cliff Shegogg, F	158	6.1
1967-68	Mike Davis, F	178	7.4
1966-67	Bob Rule, F	197	8.6
1965-66	Bob Rule, F	206	9.8
1964-65	Sonny Bustion, F	223	10.1
1963-64	Sonny Bustion, F	192	7.7
1962-63	Bill Green, C	211	9.2
1961-62	Bill Green, C	258	9.6
1960-61	Bill Green, C	257	9.9
1959-60 1958-59	Larry Hoffner, F	236 234	
1958-59	Larry Hoffner, F Chuck Newcomb, F	234 189	7.6
1956-57	Richard Gregory, F	230	9.2
1955-56	Gary Hibbard, F	288	12.5
1954-55	Dennis Stuehm, C	268	9.6
	0		0.0

Assists		
Year	Player, Pos.	Ast.
2009-10	Dorian Green, G	80
2008-09	Jesse Carr, G	63
2007-08	Willis Gardner, G	87
2006-07	Cory Lewis, G	135
2005-06	Cory Lewis, G	136
2004-05	Micheal Morris, G	87
2003-04	Micheal Morris, G	96
2002-03	Micheal Morris, G	121
2001-02	Andy Birley, G	116
2000-01	Andy Birley, G	77
1999-00	Aki Palmer, G	78
1998-99	Milt Palacio, G	130
1997-98	Milt Palacio, G	148
1996-97	Milt Palacio, G	147
1995-96	Bobby Sellers, G	155
1994-95 1993-94	Bobby Sellers, G	109 187
1993-94	Ryan Yoder, G Ryan Yoder, G	204
1992-93	Ryan Yoder, G	126
1990-91	Lynn Tryon, G	77
1989-90	Lynn Tryon, G	109
1988-89	Trent Shippen, G	97
1987-88	David Turcotte, G	115
1986-87	Anthony Lee, G	104
1985-86	David Turcotte, G	91
1984-85	Rich Strong, C	107
1983-84	Rich Strong, C	88
1982-83	Ray Lego, G	84
1981-82	Eddie Hughes, G	94
1980-81	Kevin Bromley, G	106
1979-80	Eddie Hughes, G	77
1978-79	Alton Brandon, G	110
1977-78	Alton Brandon, G	84
1976-77	Fred Anzures, G	100
1975-76	Fred Anzures, G	114
1974-75	Fred Anzures, G	47
1973-74	Rudy Carey, G	140





	Blocked	Shots		Steals		
	Year	Player, Pos.	BS	Year	Player, Pos.	Stl.
	2009-10	Andy Ógide, F	12	2009-10	Adam Nigon, G	43
		Pierce Hornung, F	12	2008-09	Marcus Walker, G	29
	2008-09	Andy Ogide, F	19	2007-08	Marcus Walker, G	35
	2007-08	Stuart Creason, C	31	2006-07	Cory Lewis, G	61
	2006-07	Stuart Creason, C	64	2005-06	Cory Lewis, G	47
	2005-06	Michael Harrison, F	66	2004-05	Micheal Morris, G	36
		Jason Smith, F	66	2003-04	Dwight Boatner, G	30
	2004-05	Jason Smith, F	36	2002-03	Brian Greene, F	38
	2003-04	Matt Nelson, C	39	2001-02	Brian Greene, F	52
		Micheal Morris, G	39	2000-01	Aki Palmer, G	41
	2002-03	Matt Nelson, C	44	1999-00	John Sivesind, G	30
		Micheal Morris, G	44	1998-99	Andre McKanstry, G	68
	2001-02	Matt Nelson, C	41	1997-98	Milt Palacio, G	49
	2000-01	Garrett Patik, F	9	1996-97	Milt Palacio, G	43
	1999-00	John Ford, C	41	1995-96	David Evans, G	72
	1998-99	John Ford, C	33	1994-95	David Evans, G	46
	1997-98	Ryan Chilton, C	72	1993-94	Damon Crawford, F	66
	1996-97	Ryan Chilton, C	63	1992-93	Ryan Yoder, G	39
	1995-96	Joe Vogel, C	62	1991-92	Doug Larson, F	46
	1994-95	Joe Vogel, C	43	1990-91	Mark Meredith, G	46
	1993-94	Joe Vogel, C	57	1989-90	Mike Mitchell, F	59
	1992-93	Joe Vogel, C	18	1988-89	Pat Durham, F	54
	1991-92	Doug Larson, F	22	1987-88	Eric Friehauf, F	48
	1990-91	Mark Meredith, G	15	1986-87	Anthony Lee, G	43
	1989-90	Eric Friehauf, F	17	1985-86	John Dudley, G	25
	1988-89	Pat Durham, F	44	1984-85	Todd Benn, G	33
	1987-88	Pat Durham, F	45	1983-84	John Dudley, G	25
	1986-87	Pat Durham, F	62	1982-83	Mark Steele, F	25
	1985-86	Rich Strong, C	36	1981-82	Eddie Hughes, G	32
	1984-85	Mike Gray, F	26	1980-81	Eddie Hughes, G	38
	1983-84	Rich Strong, C	33	1979-80	Eddie Hughes, G	42
	1982-83	Rich Strong	23			
	1981-82	Mark Steele, C	23			
ı	1980-81	Ray Holmes, F	9			

Miscellaneous Streaks | Moby Arena Facts and Records

Miscellaneous Streaks Win Streaks

Wins	Season(s)	Coach
11	1988-89	Boyd Grant
10	1997-98	Stew Morrill
8	1999-2000	Ritchie McKay
8	1962-63	Jim Williams
8	1945-46	E.D. Taylor
8	1953-54	Bill Strannigan
8	1968-69	Jim Williams
7	1977-78	Jim Williams
7	1960-61	Jim Williams
6	1984-85	Tony McAndrews
6	1989-90	Boyd Grant
6	1994-95	Stew Morrill

Road/Neutral Site Win Streaks

rioda, riodilai ono trini on odi					
Wins	Season(s)	Coach			
6	1988-89	Boyd Grant			
6	1963-64	Jim Williams			
6	1945-46	E.D. Taylor			
4	1990-91	Boyd Grant			
4	1968-69	Jim Williams			
4	1962-63	Jim Williams			
4	1961-62	Jim Williams			
4	1953-54	Bill Strannigan			

Seaso	n Victories	3
Wins	Season(s)	Rec. (Postseason)
23	1988-89	23-10 (NCAA)
22	1953-54	22-7 (NCAA)
22	1987-88	22-13 (NIT)
21	1989-90	21-9 (NCAA)
20	1996-97	20-9
20	1997-98	20-8
19	2002-03	19-14 (NCAA)
18	1999-00	18-12
18	1995-96	18-12 (NIT)
18	1962-63	18-5 (NCAA)
18	1977-78	18-9
18	1961-62	18-9 (NIT)
18	1984-85	18-12
17	1968-69	17-7 (NCAA)
17	1960-61	17-9 (NIT)

Season Winning Percentage

Ocasu	***********************************	j i Gibbiik
Pct.	Season	Record
.782	1962-63	18-5
.759	1953-54	22-7
.708	1968-69	17-7
.700	1989-90	21-9
.696	1988-89	23-10
.689	1996-97	20-9
.689	1997-98	20-9
.667	1961-62	18-9
.667	1977-78	18-9
.667	1964-65	16-8
.653	1960-61	17-9
.640	1963-64	16-9
.633	1998-99	19-11

		14110	0011	uiio	Juo	otioano ji	VIOD	<i>y 1</i> 11	oria i	uoto	uiic	<i>i</i> 1 (0)	301 a0
Moby Arena Facts & Figures	Home Win Streaks		Lar	gest M	oby C	rowds	Mob	y Wins		Mob	y Win F	Percent	age
Dedication Game	Wins Season(s)	Ended By	1.	11,642		New Mexico; L 82-91	Rank	Year	W-L	Rank	Year	W-L	Pct.
	22 1960-62	Utah State	2.	11,324	1969	Wyoming: L 74-76	1.	1988	15-2	1.	1990	13-1	.929
Jan. 27, 1966	15 1954-55	Brigham Young	3.	10,758	1970	Wyoming; L 87-88	2.	2003	14-4	2.	1978	12-1	.923
Result	14 2001-02 - 2002-03	Wyoming W	4.	10,409	1988	Arkansas St.; W 64-49		1999	14-2	3.	1992	10-1	.909
CSU vs. New Mexico St. (W, 109-70)	14 1989-90	Wyoming	5.	10,321	1973	Wyoming; W 61-59		1997	14-3	4.	1969	10-1	.909
	11 1977-78	New Mexico	6.	10,230	1972	New Mexico; W 92-65		1993	14-2	5.	1988	15-2	.882
Longest Moby Win Streak	10 6 Times		7.	10,187	1988	Wyoming; W 54-49	6.	1990	13-1	6.	1999	14-2	.875
14, Twice			8.	10,186	1972	UTEP; W 63-62		1984	13-5	7.	1993	14-2	.875
All-Time Moby Record	Moby Win Streaks		9.	10,001	1990	Wyoming; L 67-71	8.	1998	12-3	8.	1989	12-2	.857
434-188 (.698)	Wins Season(s)	Ended By	10.	9,990	1990	BYU; W 59-57		1995	12-4	9.	1967	10-2	.833
434-100 (.090)	14 2001-02 - 2002-03							1994	12-3	10.	1997	14-3	.823
		Wyoming						1989	12-2				
	14 1989-90 11 1977-78	, ,						1985	12-3				
		New Mexico						1978	12-1				
	10 4 Times							1972	12-3				

Team Records		
Field Goals		
Attempts: 115	vs. West Texas State	Dec. 12,1970
By Two Teams: 219	vs. West Texas State	Dec. 12, 1970
Fewest Attempts: 39	vs. Air Force	Jan. 20, 2009
	vs. UTEP	Feb. 15, 1975
	vs. Air Force	Jan. 12, 2004
Fewest By Two Teams: 72	vs. Air Force	Feb. 20, 1989
Made: 45	vs. New Mexico State	Jan. 24, 1966
Made By Two Teams: 81	vs. Cal State-Hayward	Dec. 2, 1975
Fewest Made: 14	vs. UTEP	Feb. 23, 1974
Fewest In A Half By Two Teams: 13	vs. Utah	Feb. 14, 1998
Best Percentage: .692	vs. Southern Oregon	Nov. 18, 2000
In A Half: .800	vs. New Mexico	Jan. 11, 1986
Lowest Percentage: .236	vs. Pacific	Dec. 9, 1976

Lowest Percentage: .236	vs. Pacific	Dec. 9, 1976
In A Half: .133	vs. Pacific	Dec. 12, 1978
Free Throws		
Attempts: 56	vs. UNLV	Jan. 26, 2004
By Two Teams: 92	vs. UNLV	Jan. 26, 2004
Fewest Attempts: 1	vs. Arkansas Tech	Dec. 30, 2005
Fewest By Two Teams: 18	vs. Air Force	Dec. 13, 1975
Made: 39	vs. Oral Roberts	Dec. 17, 1988
By Two Teams: 57	vs. UNLV	Jan. 26, 2004
Fewest Made: 0	vs. Arkansas Tech	Dec. 30, 2005
	vs. Texas-Pan American	Nov. 25, 1989
Fewest by Two Teams: 11	vs. Air Force	Dec. 13, 1975

Best Percentage: 1.000	vs. Montana	Nov. 30, 1974
Lowest Percentage: .000	Arkansas Tech (0-1)	Dec. 30, 2005
•	Texas-Pan American (0-5)	Nov. 25, 1989
Rebounds		
Most: 79	vs. West Texas State	Dec. 12, 1970
By Two Teams: 148	vs. West Texas State	Dec. 12, 1970
Fewest: 11	vs. Wisconsin-Green Bay	Nov. 25, 1985
Fewest, Two Teams: 35	vs. Wisconsin-Green Bay	Nov. 25, 1985
Assists		
Most: 27	vs. Colorado	Dec. 6, 1993

By Two Teams: 148	vs. West Texas State	Dec. 12, 1970
Fewest: 11	vs. Wisconsin-Green Bay	Nov. 25, 1985
Fewest, Two Teams: 35	vs. Wisconsin-Green Bay	Nov. 25, 1985
Assists		
Most: 27	vs. Colorado	Dec. 6, 1993
By Two Teams: 52	vs. Brigham Young	Jan. 25, 1979
Fouls		
Most: 37	vs. UNLV	Jan. 26, 2004
By Two Teams: 65	vs. UTEP	Feb. 23, 1974
-	vs. UNLV	Jan. 26, 2004
Fewest: 6	vs. Rice	Dec. 10, 1970
Fewest By Two Teams: 23	vs. Lamar	Dec. 30, 1978
Disqualifications: 5	vs. UNLV	Jan. 26, 2004

Points			Moby Attenda		na Yea	ar-b
Most: 119	vs. Fort Lewis	Dec. 28, 1992	Year	G	Record	Atte
Most In A Half: 69	vs. West Texas State	Dec. 12, 1970	2009-10	15	11-4	50,8
By Two Teams: 210	vs. West Texas State	Dec. 12, 1970	2008-09	15	6-9	48,8
By Two Teams In A Half: 126	vs. West Texas State	Dec. 12, 1970	2007-08	13	3-10	43,5
One Team, Overtime: 21	vs. Nebraska	Jan. 10, 1985	2006-07	14	10-4	64,6
Two Teams, Overtime: 32	vs. Nebraska	Jan. 10, 1985	2005-06	15	9-6	64,5
Fewest, Overtime: 2	vs. Wyoming	Jan. 22, 1977	2004-05	15	11-4	51,7
Fewest: 30	vs. UTEP	Feb. 11, 1982	2003-04	12	8-4	58,5
Fewest Points In A Half: 10	vs. Pacific	Dec. 9, 1968	2002-03	18	14-4	70,4
TOWGSET OFFICE IT A FIGHT. TO	vs. i adilio	D00. 3, 1300	2001 02	1/	77	15 0

Feb. 3, 1979

Feb. 14, 1998

Miscellaneous		
Winning Margin: 61	CSU 108, Northern Colorado 47	Nov. 20, 1997
Losing Margin: 31	Wyoming 85 vs. CSU 54	Jan. 17, 1981
Largest Crowd: 11,642	CSU vs. New Mexico	Feb. 4, 1978
Smallest Crowd: 1,497	CSU vs. Loyola-Marymount	Nov. 26, 1983
Consecutive Victories: 13	1990	
Consecutive Losses: 9	2007-08	
Most Overtimes: 3	CSU vs. Wyoming	Feb. 14, 1987

vs. Wyoming

Individual Records Field Goals

Fewest Points By Two Teams: 87

Fewest Points In Half By Two Teams: 30 vs. Utah

i iciu dodis		
Attempts: 36	Freeman Williams, Portland State	Nov. 29, 1975
Made: 19	Freeman Williams, Portland State	Nov. 29, 1975
Percentage: .833 (10-12)	Imani Martin, CSU (vs. SW Texas St.)	Dec. 29, 1974
(Min. 10 Attempts)	·	
Free Throws		
Attempts: 20	Nate Archibald, UTEP	Jan. 8, 1970
Made: 17	Nate Archibald, UTEP	Jan. 8, 1970
Percentage: 1.000	By Many	

Rebounds	, , ,	
Most: 26	Mike Childress, CSU (vs. San Jose State)	Dec. 22, 1969
Assists		
Most: 12	Rudy Carey, CSU (vs. WisMilwaukee)	Feb. 11, 1974
	Ryan Yoder, CSU (vs. Fort Lewis)	Dec. 30, 1993
Points		

MOSE 12	Ryan Yoder, CSU (vs. Fort Lewis)	Dec. 30, 1993
Points		
One Half: 31 Game: 44	Freeman Williams, Portland State Freeman Williams, Portland State	Nov. 29, 1975 Nov. 29, 1975

by-Year

Year	G	Record	Atten.	Avg
2009-10	15	11-4	50,878	3,39
2008-09	15	6-9	48,858	3,25
2007-08	13	3-10	43,588	3,35
2006-07	14	10-4	64,687	4,62
2005-06	15	9-6	64,548	4,30
2004-05	15	11-4	51,788	3,45
2003-04	12	8-4	58,521	4,87
2002-03	18	14-4	70,498	3,91
2001-02	14	7-7	45,610	3,25
2000-01	13	10-3	51,775	3,98
1999-00	13	10-3	63,437	4,88
1998-99	16	14-2	70,719	4,42
1997-98	15	12-3	85,461	5,69
1996-97	17	14-3	94,646	5,56
1995-96	16	11-5	107,270	6,70
1994-95	16	12-4	92,962	5,81
1993-94	15	12-3	100,150	6,67
1992-93	16	14-2	94,801	5,92
1991-92	16	10-6	110,548	6,90
1990-91	14	8-6	112,576	8,02
1989-90	14	13-1	119,056	8,50
1988-89	14	12-2	117,186	8,37
1987-88	17	15-2	106,225	6,24
1986-87	15	9-6	59,502	3,97
1985-86	14	9-5	66,059	4,71
1984-85	15	12-3	102,170	6,81
1983-84	18	13-5	78,068	4,33
1982-83	14	8-6	73,016	5,21
1981-82	13	6-7	74,793	5,94
1980-81	12	2-10	52,361	4,36
1979-80	15	8-7	70,812	4,72
1978-79	15	9-6	86,212	5,74
1977-78	13	12-1	62,677	4,82
1976-77	13	9-4	64,153	4,93
1975-76	14	9-5	60,734	4,67
1974-75	15	11-4	76,283	5,08
1973-74	13	9-4	92,850	7,14
1972-73	13	9-4	84,861	6,52
1971-72	15	12-3	99,882	6,65
1970-71	12	8-4	88,915	6,40
1969-70	12	10-2	75,813	6,31
1968-69	11	10-1	80,638	7,33
1967-68	13	8-5	64,464	4,95

12 7 10-2

6-1

1965-66

85,619

56,185

7,135

8,028

Colorado State University Basketball [95]

Year-by-Ye	ar	R	esu	lts																				
1901-02 (2-0)		•	J U U.	Colorado Mines	Н	L	14-26	Colorado	Н	L	21-35					1926-27 (4-8)				J16	Northern Colorado	Н	L	25-31
Northern Colorado	Н	w e	64-15	Colorado	Α	L	26-32	Wyoming	Н	W	42-23	1921-22 (4-7)				J15 Colorado Mines	Α	W	31-26	J19	Northern Colorado	Α	L	20-25
	Н	W	9-4	Denver	Н	W	24-12	Colorado Mines	Н	W	31-8	Northern Colorado	Н	W	28-22	J22 Colorado College	Α	L	18-35	J30	Colorado	Н	L	22-35
				Wyoming	Н	L	13-16	Denver	Α	L	17-25	Colorado	Α	L	20-24	J28 Colorado	Н	W	32-31	J31	Colorado	Α	L	23-26
1902-03 (1-0)				Northern Colorado	Н	W	54-24	Denver	Н	W	41-20	Colorado College	Α	L	11-31	F01 Northern Colorado	Α	L	16-24	F06	Colorado College	Н	L	24-32
Denver	Н	W 1	19-17	Denver	Α	L	27-29	Colorado Mines	Α	W	37-18	Denver	Н	L	22-26	F05 Wyoming	Н	L	31-37	F07	Colorado College	Н	L	24-35
								Colorado College	Α	L	24-34	Colorado College	Н	L	24-31	F11 Colorado	Α	L	16-22	F13	Denver	Α	W	39-27
1903-04 (No Team)				1912-13 (4-4)								Colorado Mines	Α	L	18-31	F12 Colorado Mines	Н	W	34-25	F14	Denver	Н	W	31-28
				Wyoming	Α	W	23-21	1917-18 (5-5)				Denver	Α	W	22-14	F18 Colorado College	Н	L	23-49	F20	Wyoming	Α	L	41-43
1904-05 (2-2)				Denver	Н	L	20-21	Wyoming	Н	W	29-18	Colorado	Н	L	8-22	F19 Denver	Α	L	27-28	F21	Wyoming	Α	L	22-43
Northern Colorado	Н	W 2	29-28	Colorado	Н	L	32-42	Northern Colorado	Н	W	49-13	Colorado Mines	Н	W	30-27	F23 Denver	Н	L	21-26	F27	Colorado Mines	Н	W	31-23
Colorado Mines	Н	W	15-9	Colorado Mines	Α	L	17-27	Denver	Н	W	27-26	Wyoming	Α	L	16-18	F26 Wyoming	Α	L	25-34	F28	Colorado Mines	Α	W	33-22
Northern Colorado	Α	L 1	2-46	Wyoming	Н	W	32-13	Colorado	Α	L	21-34	Wyoming	Н	W	19-8	M02 Northern Colorado	Н	W	36-29					
Denver	Н	L 1	4-24	Colorado	Α	L	17-22	Colorado Mines	Α	W	33-28									193	1-32 (4-8)			
				Denver	Α	W	30-21	Colorado College	Α	L	16-40	1922-23 (0-1)				1927-28 (5-7)				J15	Colorado Mines	Α		16-19
1905-06 (2-2)				Colorado Mines	Н	W	39-21	Colorado	Н	L	21-27	Northern Colorado	Н	L	13-26	J23 Colorado Mines	Н	W	48-26	J16	Colorado Mines	Н		36-22
Northern Colorado	Н		24-23	1012 14 /5 2\				Colorado Mines	Н	W	26-23	1000 04 (6 5)				J28 Colorado	Α	L	27-28	J22	Northern Colorado	Α		39-41
Colorado Mines	Н		35-25	1913-14 (5-3)		147	04.40	Denver	A	L	18-19	1923-24 (6-5)			44.40	F01 Northern Colorado	Н	L	14-52	J23	Northern Colorado	Н		32-30
Colorado Mines	Α		27-33	Wyoming	A	W	34-10	Northern Colorado	Α	L	19-20	Northern Colorado	H	L	11-18	F04 Denver	Н	W	46-39	J30	Colorado	A		20-26
Colorado	Α	L 2	23-42	Denver	Н	W	53-34	1010 10 (1 12)				Northern Colorado	Н	L	16-21	F11 Colorado College	Н	W	59-38	F01	Colorado	Н	L	20-21
4000 07 /5 0\				Colorado Mines	Н	W	39-27	1918-19 (1-13)			16.00	Colorado	A	W	22-14	F17 Colorado College	Α	W	35-33	F05	Colorado College Colorado College	A	L	25-35
1906-07 (5-3)				Colorado	Н	VV	43-34 25-27	Northern Colorado	H	L W	16-20 18-12	Colorado College	A	L	10-49 15-19	F18 Colorado Mines	Α	L	22-27	F06 F12		A	W	33-39 29-24
Northern Colorado	Н		24-23	Colorado Mines	A H	W	46-16	Northern Colorado	А	L	8-32	Denver Colorado College	H H	L	17-40	F22 Northern Colorado	Α	W	40-28	F13	Denver Denver	A H		46-15
Colorado	A		15-34	Wyoming Colorado	A	VV	23-26	Wyoming Wyoming	A	L	0-32 17-23	Wyoming	Н	L W	29-16	F24 Wyoming	Α	L	22-53	F19	Wyoming	Н		29-34
Denver	A		29-28	Denver	A	L	24-25	Denver	Н	L	14-29	Wyoming	Н	W	28-21	F25 Wyoming	Α	L	31-60	F20	Wyoming	Н		25-30
Colorado Mines	A		23-50	Deliver	^	_	24-23	Colorado College	A	ī	15-22	Colorado Mines	Н.	W	21-18	F28 Colorado	Н	L	37-45	120	wyoming	"	-	25-50
Arvada Athletics	A H		50-37	1914-15 (7-3)				Northern Colorado	A	Ĺ	27-31	Denver	A	W	18-16	M03 Denver	Α	L	30-40	193	2-33 (7-5)			
Colorado Colorado Mines	Н		31-21 38-26	Wyoming	Α	W	21-19	Northern Colorado	A	ī	17-30	Denver	A	W	18-16	1928-29 (6-6)				J13	Colorado Mines	Н	W	23-21
Denver	А		24-26	Colorado	Α	L	26-30	Colorado	Н	L	14-21	Colorado	Н	W	30-28	J19 Western State	Н	W	35-30	J14	Colorado Mines	Α		39-22
Delivei	^	L 2	14-20	Colorado Mines	Н	W	28-10	Denver	Α	Ĺ	17-23					J21 Western State	Н	W	42-28	J23	Northern Colorado	Н		29-38
1907-08 (2-3)				Denver	Α	L	23-33	Colorado Mines	Н	L	18-26	1924-25 (2-10)				J28 Northern Colorado	н.	W	34-18	J27	Northern Colorado	Α		29-35
Greeley Arrows	Н	W 3	36-24	Colorado	Н	W	39-12	Colorado Mines	Α	L	25-43	Colorado Mines	Α	W	25-23	F01 Denver	A	L	22-44	F03	Colorado College	Н	W	35-24
Colorado	Н		29-21	Colorado College	Н	W	43-26	Colorado College	Н	L	17-34	Denver	Α	L	13-26	F09 Colorado Mines	Н	W	41-26	F04	Colorado College	Н	W	29-28
Colorado Mines	Н		14-36	Wyoming	Н	W	26-16	Colorado	Α	L	31-48	Northern Colorado	Α	L	18-21	F11 Colorado Mines	Α	W	24-18	F10	Colorado	Α	L	20-25
Muscatine Iowa	Н		25-33	Colorado	Α	W	39-36					Denver	Н	L	26-36	F15 Colorado	Н	L	21-31	F13	Colorado	Н	W	33-25
Colorado	Α		27-43	Colorado College	Α	W	21-19	1919-20 (5-5)				Colorado	Н	L	19-30	F16 Colorado	Α	L	32-37	F17	Denver	Α	W	34-23
				Denver	Н	L	19-20	Wyoming	Н	L	10-30	Colorado College	Α	L	14-34	F22 Wyoming	Н	L	34-44	F18	Denver	Н	W	27-21
1908-09 (No Team)								Colorado	Н	L	21-28	Colorado Mines	Н	W	24-21	F23 Wyoming	Н	L	39-53	F24	Wyoming	Α	L	28-57
, ,				1915-16 (6-6)				Denver	Α	W	35-16	Northern Colorado	Н	L	19-31	M01 Northern Colorado	Α	W	36-26	F25	Wyoming	Α	L	38-56
1909-10 (1-2)				Northern Colorado	Α	W	42-22	Wyoming	Α	L	9-16	Wyoming	Α	L	15-32	M02 Denver	Н	L	41-43					
Greeley Arrows	Н	W 4	11-37	Wyoming	Α	W	42-34	Colorado Mines	Н	W	20-18	Wyoming	Α	L	10-43					193	3-34 (5-7)			
Colorado Mines	Α	L 2	29-45	Denver	Н	W	29-17	Colorado College	Н	W	25-20	Colorado	Α	L	16-19	1929-30 (4-10)				J12	Colorado Mines	Α		22-16
Colorado Mines	Н	L 3	35-43	Colorado Mines	A	W	29-18	Colorado	A	L	18-36	Colorado College	Н	L	9-40	J10 Colorado Mines	Α	L	35-40	J13	Colorado Mines	Н		22-20
				Colorado	Н	L	23-37	Denver	Н	W	21-12	100E 0C (0.44)				J18 Wyoming	Α	L	28-46	J23	Northern Colorado	A		21-29
1910-11 (5-4)				Colorado College	Α	L	17-25	Northern Colorado	A	W	41-27	1925-26 (2-11)			40.00	J18 Wyoming	Α	L	36-56	J26	Northern Colorado	Н		27-26
Denver	Н		15-20	Northern Colorado	Н	W	26-21	Colorado College	Α	L	4-36	J16 Colorado Mines	A	L	19-32	J20 Northern Colorado	Α	W	30-19	F02	Colorado College	A		27-32
Greeley Arrows	Α		27-45	Wyoming	Н	L	26-34	1020 21 /4 7\				J23 Denver	A	L	30-35	J31 Colorado College	Α	L	38-50	F03	Colorado College	A		22-27
Wyoming	Α		20-17	Colorado Mines	Н	W	26-6	1920-21 (4-7)	,,,		01.07	J26 Northern Colorado	A	L	20-32	F01 Denver	Α	L	20-40	F09	Colorado	A		19-22
Colorado	A		20-35	Denver	A	L	18-30	Colorado			21-37	J30 Denver	Н			F10 Northern Colorado	Н	L	18-28	F13	Colorado	Н		21-16
Colorado	Н		21-37	Colorado College	Н	L	19-36	Colorado College	A	L	11-31	F03 Colorado	A	L	20-56	F14 Colorado	A	L	28-29	F16	Denver	Н		39-36
Northern Colorado	A		12-40	Colorado	Α	L	20-27	Denver		W	27-17	F06 Colorado College	Н	W	30-29	F15 Colorado	H	W	36-23	F17	Denver	A		27-47
Denver	A		29-30	1016-17 (9-5)				Colorado Mines	Н	L	22-24	F09 Wyoming	A	L	14-34	F21 Colorado College	Н	L	22-32	F23	Wyoming	Н		21-39
Northern Colorado	Н		59-19	1916-17 (8-5)	Λ	\A/	40.00	Wyoming	Н	W	16-12	F13 Colorado College	A		13-37	F22 Denver	H	W	28-25	F24	Wyoming	Н	L	15-41
Wyoming	Н	W 3	31-12	Northern Colorado	A	W	49-20	Wyoming Colorado Minos	Н	L	18-20	F24 Pratt Kansas	Н	L	22-24	F25 Colorado Mines	Н	W	43-20	102	1-35 (6-6)			
4044 40 /0 5\				Wyoming	A	W	18-12	Colorado Mines	A	L	17-25	F27 Wyoming	Н			M01 Western State	Н	L	23-40		4-35 (6-6)	ы		21 24
1911-12 (3-5)		144	10.46	Wyoming Northern Colorado	A	W	34-5 44-25	Denver	A	W	24-15	M03 Colorado Mines	Н	L	18-25 36-35	M03 Western State	Н	L	40-52		Colorado Mines	Н		21-24 25-19
Wyoming			19-16	Northern Colorado	H	W	44-25 14-37	Northern Colorado	Н	W	29-24	M05 Colorado Mines M08 Northern Colorado	H		36-35	1020 21 /4 0\				J12 J22	Colorado Mines Northern Colorado	A H		
Colorado	Н	L 2	21-23	Colorado College Colorado		L	14-37 24-33	Colorado College Colorado		L	22-28 22-40	WOO WOLLIGHT COLORAGO	П	L	20-35	1930-31 (4-8)				J25	Northern Colorado	А		22-19 21-25
				UUIUIduu	М		24-00	UUIUIduu	М		22-40									UZU	Worthern Goldrau0	^		21-20
1.00.1																					ada Ctata Univer			

FO1 Colorado College H L 25-27 D20 Wichita State A L 28-45 D19 Western State H L 29-30 D08 Lowry Field A L 20-32 Nevada H L 57-65 J13 Denver F02 Colorado College H W 22-14 J07 Colorado H L 21-42 J02 Colorado Mines A W 43-38 D14 Northern Colorado A W 53-29 Utah A L 33-57 J14 Denver F08 Colorado H W 27-19 J13 Utah A L 37-44 J03 Northern Colorado A L 37-44 D15 Northern Colorado H W 40-2 Utah State A L 33-64 J20 Wyoming F11 Colorado A W 32-27 J14 Utah A L 35-53 J09 Denver H W 31-30 D20 Kansas State H W 52-43 BYU A L 48-79 J21 Wyoming F15 Denver A L 30-39 J21 Utah H L 34-52 J17 Colorado H L 28-79 D21 Kansas State H W 60-37 Utah State H W 65-51 J27 Denver F16 Denver H W 25-22 J27 Denver A L 40-46 J23 Utah A L 29-53 J04 Fort Warren H W 47-45 Wyoming A L 37-62 F03 BYU F22 Wyoming A L 32-34 F10 BYU H W 44-43 J31 Utah State A L 34-47 J11 Denver H W 45-40 Denver H L 58-71 F06 Utah State	Par Results H L 53-55 A L 43-56 H L 41-46 A L 45-56 A L 45-56 A L 45-58 A L 46-48 H W 40-30 H W 55-46 H L 36-41 A L 38-52 A L 42-52
F08 Colorado	H L 41-46 A L 45-56 A L 56-65 A L 42-46 A L 45-58 A L 46-48 H W 40-30 H W 55-46 H L 36-49 H L 36-41 A L 38-52
F11 Colorado A W 32-27 J14 Utah A L 35-53 J09 Denver H W 31-30 D20 Kansas State H W 52-43 BYU A L 48-79 J21 Wyoming F15 Denver A L 30-39 J21 Utah H L 34-52 J17 Colorado H L 28-79 D21 Kansas State H W 60-37 Utah State H W 65-51 J27 Denver F16 Denver H W 25-22 J27 Denver A L 40-46 J23 Utah A L 29-53 J04 Fort Warren H W 47-45 Wyoming A L 37-62 F03 BYU F22 Wyoming A L 20-26 F03 Wyoming H L 30-35 J24 BYU A L 27-52 J05 Fort Warren A W 40-39 Denver H L 58-71 F04 BYU	A L 45-56 A L 56-65 A L 42-46 A L 45-58 A L 46-48 H W 40-30 H W 55-46 H L 36-49 H L 36-41 A L 38-52
F15 Denver A L 30-39 J21 Utah H L 34-52 J17 Colorado H L 28-79 D21 Kansas State H W 60-37 Utah State H W 65-51 J27 Denver F16 Denver H W 25-22 J27 Denver A L 40-46 J23 Utah A L 29-53 J04 Fort Warren H W 47-45 Wyoming A L 37-62 F03 BYU F22 Wyoming A L 20-26 F03 Wyoming H L 30-35 J24 BYU A L 27-52 J05 Fort Warren A W 40-39 Denver H L 58-71 F04 BYU	A L 56-65 A L 42-46 A L 45-58 A L 46-48 H W 40-30 H W 55-46 H L 36-49 H L 36-41 A L 38-52
F16 Denver H W 25-22 J27 Denver A L 40-46 J23 Utah A L 29-53 J04 Fort Warren H W 47-45 Wyoming A L 37-62 F03 BYU F22 Wyoming A L 20-26 F03 Wyoming H L 30-35 J24 BYU A L 27-52 J05 Fort Warren A W 40-39 Denver H L 58-71 F04 BYU	A L 42-46 A L 45-58 A L 46-48 H W 40-30 H W 55-46 H L 36-49 H L 36-41 A L 38-52
F22 Wyoming A L 20-26 F03 Wyoming H L 30-35 J24 BYU A L 27-52 J05 Fort Warren A W 40-39 Denver H L 58-71 F04 BYU	A L 45-58 A L 46-48 H W 40-30 H W 55-46 H L 36-49 H L 36-41 A L 38-52
	A L 46-48 H W 40-30 H W 55-46 H L 36-49 H L 36-41 A L 38-52
F23 Wyoming A L 32-34 F10 BYU H W 44-43 J31 Utah State A L 34-47 J11 Denver H W 45-40 F06 Utah Sta.	H W 40-30 H W 55-46 H L 36-49 H L 36-41 A L 38-52
544 04 1 45 04 500 191 04 1 40 04 140 04 1 40 1 1 1 1 1 1 1 1 1 1 1 1 1 1	H W 55-46 H L 36-49 H L 36-41 A L 38-52
F11 Colorado A L 15-64 F06 Utah State H L 26-41 J19 Colorado H W 50-46 1948-49 (14-21) F11 BYU	H L 36-49 H L 36-41 A L 38-52
1935-36 (3-9) F18 Utah H L 28-53 F07 Colorado A L 27-63 J25 Utah A L 32-41 N26 Fort Warren H W 65-30 F13 BYU J10 Colorado Mines A W 25-24 F24 Wyoming A W 46-45 F14 Wyoming A L 37-61 J26 BYU A L 41-42 N27 Fort Warren A W 77-52 F17 Utah Stat	H L 36-41 A L 38-52
J10 Colorado Mines A W 25-24 F24 Wyoming A W 46-45 F14 Wyoming A L 37-61 J26 BYU A L 41-42 N27 Fort Warren A W 77-52 F17 Utah State J11 Colorado Mines H W 27-21 F25 BYU A L 52-91 F21 Utah H L 27-38 J28 Utah State A W 43-36 D03 Philips H W 63-29 F20 Denver	A L 38-52
J21 Northern Colorado A L 22-38 M03 Denver H L 28-34 F27 BYU H L 41-54 F08 Utah State H L 34-35 D04 Philips H W 65-32 F24 Utah	
J24 Northern Colorado H L 31-58 F28 Denver A L 30-58 F09 Colorado A L 35-49 D10 Northern Colorado A L 47-53 F25 Utah	
J31 Colorado College A L 23-50 1939-40 (6-12) M07 Wyoming H L 43-45 F16 Wyoming A L 43-64 D11 Northern Colorado H W 62-57 F27 Utah Stat	A L 48-53
F01 Colorado College A L 32-40 D15 Kansas State H L 36-42 F23 Utah H W 49-46 D16 Wichita State H L 42-50 M07 Wyoming	A L 41-50
F07 Colorado A L 21-31 D16 Kansas State H W 52-44 1942-43 (7-9) M01 Denver A W 50-40 D23 Michigan H L 37-57	
F11 Colorado H W 31-28 D19 Wichita State H W 50-49 J08 Northern Colorado A L 33-35 M02 BYU H W 47-40 D27 Texas N L 47-56 1950-51 (13	20)
F14 Denver H L 22-51 D28 SW Kansas A L 36-54 J09 Northern Colorado H W 29-22 M09 Wyoming H L 41-55 D28 Auburn N W 54-51 D01 Northern	olorado H W 67-38
F15 Denver A L 28-48 D29 McPherson Kan A W 61-34 J15 Colorado College H W 47-35 M17 Idaho A W 60-45 D29 Texas Tech N W 59-58 D02 Northern	olorado A L 41-51
F21 Wyoming H L 24-34 D30 Emporia Kansas A L 51-57 J16 Colorado College H W 45-27 M18 20th Century Fox A L 45-47 D30 Colorado College H W 61-60 D08 Colorado	A W 52-48
F22 Wyoming H L 21-31 J05 Denver A L 49-51 J22 Wyoming H L 42-66 D31 Colorado College H W 56-32 D15 Colorado	ollege H W 58-56
J12 Wyoming H L 35-39 J23 Wyoming A L 23-49 1946-47 (3-18) J07 Utah H L 51-54 D16 Colorado	ollege H L 82-85
1936-37 (7-6) J19 BYU H W 40-32 J29 Colorado Mines A W 47-30 N29 Lowry Field H W 58-45 J08 Utah H L 35-58 D18 Eastern W	•
J02 Utah H L 25-42 J20 Colorado A L 41-47 J30 Colorado Mines H W 43-35 N30 Lowry Field A L 43-51 J14 Utah State A L 43-50 D19 Idaho	A L 44-60
J23 Colorado Mines H W 32-23 J27 Utah H L 41-49 F05 Regis H W 67-24 D06 Denver Nuggets H L 40-50 J15 Utah State A L 52-64 D20 Gonzaga	A L 57-71
J29 Colorado College H W 52-38 F02 Wyoming A L 39-53 F06 Regis A W 38-32 D07 Denver Nuggets H W 46-33 J17 Utah A L 37-69 D21 Gonzaga	A W 68-48
J30 Colorado H W 51-35 F03 BYU A L 42-62 F12 Wyoming A L 34-57 D16 Washington State H L 31-57 J21 Colorado Mines A W 69-39 D28 Wyoming	A L 50-62
F06 Colorado A L 22-50 F09 Denver H W 38-33 F13 Wyoming H L 40-65 D20 Nevada A L 32-42 J22 Colorado Mines A W 60-43 D29 Montana	A W 65-54
F09 Colorado H W 35-32 F17 Colorado H L 34-52 F19 Fort Warren A L 29-48 D21 San Francisco A L 22-45 J28 Wyoming H L 39-56 D30 BYU F12 Denver A L 34-52 F24 Utah State H W 56-52 F20 Fort Warren H L 35-39 D27 Southern Illinois A L 48-58 J29 Wyoming H L 41-53 J05 Utah	A L 52-77 H W 48-46
F12 Denver A L 34-52 F24 Utah State H W 56-52 F20 Fort Warren H L 35-39 D27 Southern Illinois A L 48-58 J29 Wyoming H L 41-53 J05 Utah F13 Denver H L 40-56 M01 Utah State A L 42-58 F26 Northern Colorado H L 33-35 D28 Dakota Wesleyan A L 42-54 J31 Utah State H W 57-55 J06 Utah	A L 43-57
F16 Colorado Mines H W 43-33 M02 Utah A L 54-83 F27 Northern Colorado A L 37-38 J11 Utah A L 37-58 F04 BYU H L 54-66 J08 Utah Stat	A L 45-57
F19 Wyoming A L 32-33 J14 Wyoming A L 30-60 F05 BYU H W 62-54 J12 Wyoming A L 30-60 F05 BYU H W 62-54 J12 Wyoming	H L 47-56
F20 Wyoming A L 27-31 1940-41 (10-9) 1943-44 (No Team) J17 Denver H L 39-47 F11 Wyoming A L 43-56 J13 Wyoming	A L 58-75
F23 Northern Colorado A W 48-45 D13 Adams State A W 48-32 J24 Denver A L 44-57 F12 Wyoming A L 29-39 J22 Utah Stat	H W 60-59
F26 Northern Colorado H W 41-34 D14 Adams State A W 36-22 1944-45 (7-11) J31 BYU A L 47-69 F14 Denver H L 56-59 J26 Wyoming	A L 34-54
D19 Oregon State A L 31-33 D08 Buckley Field A L 21-55 F01 Utah State A L 38-55 F18 Denver H L 62-66 J27 Wyoming	H W 62-38
1937-38 (7-9) D20 New Mexico A W 53-39 D09 Buckley Field H L 22-73 F07 Utah State H L 35-43 F19 Denver A L 54-83 F02 Utah	H L 36-40
D10 Colorado Mines H W 42-29 D21 Marshall A W 35-31 D14 Fort Logan A W 48-41 F14 BYU H W 51-48 F21 Denver A L 55-60 F03 Utah	H L 51-55
D11 Colorado Mines A W 39-27 J02 Western State H W 39-24 D15 Fort Logan H L 35-42 F15 Colorado H L 45-48 F25 BYU A L 49-79 F05 Denver	H L 53-63
D17 Hastings College H W 37-32 J03 Western State H W 39-30 J05 Northern Colorado A W 57-23 F25 Colorado A L 37-60 F26 BYU A L 52-72 F08 BYU	A L 42-70
D30 Kansas State H W 50-40 J10 Colorado H W 41-39 J06 Northern Colorado H W 62-25 F28 Utah H L 47-57 F28 Utah A L 46-72 F09 BYU	A L 40-65
J15 Utah State H L 34-57 J17 Utah State A L 27-34 J12 Colorado H L 35-51 M08 Wyoming H L 38-52 M04 Utah State H W 63-62 F12 Utah Stat	A L 49-50
J22 Colorado H L 32-49 J18 Utah A L 35-39 J19 Fort Warren A L 27-65 F16 Utah Stat	H W 67-64
J28 BYU A L 46-50 J25 Utah State H W 40-31 J20 Fort Warren H W 47-44 1947-48 (6-15) 1949-50 (7-23) F17 Denver J29 Utah State A L 52-62 J31 Denver A W 41-38 J27 Colorado College H L 33-41 Lowry Field H W 70-50 D02 Northern Colorado A L 48-56 F19 Denver	H W 70-62
	A L 56-59
F04 Utah H L 34-60 F07 Wyoming H L 34-40 F02 Denver A L 41-46 Lowry Field H L 61-65 D03 Northern Colorado H W 48-42 F23 BYU F05 Denver H L 33-42 F14 BYU H L 36-40 F06 Colorado A L 34-67 Colorado A L 40-60 D08 Wyoming A L 44-49 F24 BYU	H L 45-50 H L 51-60
	A W 68-65
F12 BYU H W 45-39 F15 Colorado A L 35-37 F09 Wyoming H L 32-43 Colorado H L 40-60 D09 Regis A L 34-42 M03 Denver F18 Wyoming A L 30-45 F22 Utah H L 29-55 F17 Colorado College A W 55-53 Fort Warren H W 82-29 D10 Northern Colorado A W 79-63	V AA 00-00
F19 Utah A L 46-64 F28 Wyoming A L 27-44 F23 Fort Logan A L 24-30 Fort Warren H W 74-31 D17 St. Mary's A W 67-58 1951-52 (13	15)
F25 Colorado A L 37-72 M01 BYU A L 33-60 F24 Fort Logan H W 43-41 NW Oklahoma H W 60-40 D19 Nevada A L 62-79 N30 Colorado	•
F26 Wyoming H W 46-37 M07 Denver H W 50-27 M02 Wyoming A L 32-45 NW Oklahoma H W 53-44 D20 Nevada A W 61-44 D01 Colorado	
M04 Denver A W 49-35 M09 Denver H W 64-34 Drake A L 44-65 D30 Colorado College A W 53-33 D07 Colorado	A W 65-58
1941-42 (3-16) Nebraska A L 46-67 D31 Colorado College A L 44-47 D08 Colorado	H W 62-51
1938-39 (2-14) D10 Kansas State A L 27-30 1945-46 (15-9) Denver A L 53-59 J03 Wyoming H L 38-41 D14 Indiana	A L 48-80
D16 Kansas State A L 32-44 D11 Kansas State A L 35-37 N30 Glenwood Springs A W 64-40 Wyoming H L 34-52 J06 Utah H L 52-56 D15 St. Mary's	A L 64-68
D17 Kansas State A L 20-31 D12 Emporia Kansas A L 25-37 D01 Glenwood Springs A W 61-38 BYU H L 51-64 J07 Utah H L 40-48 D18 Drake	H W 79-71
D19 SW Kansas A L 29-42 D18 Western State H W 40-27 D07 Lowry Field H L 49-51 Utah H L 46-55 J09 Utah State H L 33-38 D21 Regis	H W 85-80

Colorado State University Basketball

Hamo Backetba	\		• • •																								
Year-by-Ye	eai	· F	Resu	Its																							
D26 Whitworth	Α		74-68	J02	Montana	Н	W	73-50	J14	Utah State	Α	L	58-79	F21	Utah State	Н	W	74-56	D16 Regis	Н	W	77-62	D26	USC	N	W	72-54
D27 Whitworth	Α	L	69-71	J09	Utah State	Н	W	68-60	J28	Wyoming	Н	W	66-56	F22	BYU	Н	W	74-49	D19 Oklahoma	Α	L	50-56	D27	Northwestern	N	W	75-50
D29 Lewis & Clark	Α	W	87-77	J14	Denver	Α	W	62-51	F03	Utah	Н	W	62-59	M01	Wyoming	Α	L	62-70	D21 Kansas State	Α	L	56-63	D28	UCLA	Α	L	64-68
D31 Portland	Α	L	66-68	J16	New Mexico	Α	W	67-60	F04	Montana	Н	W	96-76	M06	6 Montana	Α	L	44-51	D27 Xavier (Ohio)	N	W	71-65	J04	Wyoming	Н	W	91-70
J05 New Mexico	Α	L	63-64	J21	Seattle	Α	L	76-80	F11	Wyoming	Α	W	66-55	M08	B Utah	Α	L	79-105	D28 Detroit	Α	L	64-77	J05	Denver	Α	W	76-65
J11 Utah State	Н	L	41-46	J22		Α	L	57-72	F17	BYU	Н	W	70-59						D29 Toledo	Α	L	69-86	J12	Wyoming	Α	W	75-69
J12 New Mexico	Н	W	85-60	J28		Α	W	67-64	F18	Utah State	Н	L	80-84	195	58-59 (8-14)				J07 Denver	Н	W	72-59	J19	Utah State	Α	L	68-75
J18 Utah	Α	Ĺ	54-58	J30		Α	L	58-64	F24	New Mexico	Α	W	75-69		Idaho	Н	L	58-59	J13 BYU	Н	W	73-49	J26	Utah	Α	w	72-54
J19 BYU	Α	L	43-68	F05		Н	W	47-43	F25	Denver	Α	i	65-68	D06		H	W	74-67	J14 Utah State	Н.	W	81-44	F01	Montana State	Н	w	100-83
J25 Utah	Н	W	55-43	F12		Н	W	66-62	M01	Utah	Α	ī	60-91	D13		A	L		J21 New Mexico	A	W	60-53	F08	Air Force	Α	w	59-41
J26 Montana	н	L	51-54	F13		Н.	W	77-76	_	Montana	Α	ī	62-63	D17	•	Н	W	67-57	J28 Wyoming	Н	w	73-55	F09	Denver	Н	w	79-57
J31 Wyoming	Н.	L	45-58	F16		Н.	W	58-45	14100	Wortuna	,,	-	02 00	D19		A	L	55-79	F02 Utah	Α	i	58-69	F15	Regis	н	w	81-56
F08 Denver	н	L	52-61	F18		Α	W	68-56	1950	6-57 (9-16)				D20		A	L	66-78	F04 Montana	A	Ĺ	60-70	F16	Regis	A	W	63-50
F09 Northern Colorado	н	W	60-56	F20			W	63-52		Northern Colorado	Α	W	88-77	D30		Н	L	53-55	F10 New Mexico	Н	W	90-61	F23	Air Force	Н	W	85-51
F14 Utah State	A	L	62-85	F26	•	A	W	70-66		Northern Colorado	Н	W	76-56	J03	•	н.	ī	73-78	F11 Denver	Н	W	52-45		Utah State	Н	W	67-60
F16 Montana	A	L	46-57	F27		A	W	71-69	D08	Colorado	н	L	53-65	J09		A	L	67-88	F17 Utah State	Α	W	64-60		Oklahoma City N-NC		L	67-70
F23 Northern Colorado	Н	W	64-47	M05		A	L	44-52	D10	Colorado	Α	ī	49-70	J16		Н	W	72-62	F18 BYU	A	W	65-58	IVIOS	Orianoma only 14 140	,,,,,,	L	07 70
F27 Denver	A	W	79-62		P. Santa Clara N-NO		L	50-73		Regis	A	L	65-77	J17	Utah State	н	L	77-88	F25 Wyoming	A	W	61-38	196	3-64 (16-9)			
F29 BYU	Н	L	65-75		I Idaho State N-NO		L	57-62	D13	Arizona State	A	ı	66-97	J24	New Mexico	A	W	67-56	M03 Montana	Н	W	67-49	D06	New Mexico	Н	1	53-55
M05 Wyoming	A	L	57-89	IVITO	iuano state in-inc		_	31-02	D10	Arizona	A	Ĺ	63-73	J31	Wyoming	Н	W	78-60	M04 Utah	H	W	50-49		Arizona	Н	W	57-45
WOO Wyorning	^	_	31-03	105	54-55 (11-12)				D19	UTEP	A	ı	61-70	F05	, ,	A		48-68	M11 Utah	A	ı	51-55	D14	Oklahoma State	Н	W	58-49
1952-53 (12-14)					Regis	Н	W	77-71	D28	Idaho	A	W	63-57	F07	Montana	A	L	43-49	M18 St. Louis	N-NIT	L	53-59		Washington State	Н	W	96-60
D05 Colorado College	Н	W	60-40	D03	=		W	58-54	D29	Idaho	A	ı	78-88	F13		Н	W	74-55	WITO St. Louis	14-1411	_	33-33	D23	Washington	Н	\/\	82-52
D06 Colorado College	Н	W	76-49	D11			L	47-66	J05	New Mexico	A	Ĺ	62-70	F14		H	W	60-52	1961-62 (18-9)				D26	lowa	A	W	61-56
D12 Northern Colorado	Н	W	63-47	D17		A	W	67-62	J11	BYU	Н	ı	61-66	F20		A		74-81	D01 Wichita State	Α	L	36-64	D27	Oregon State	A	1	51-53
D15 Texas	A	L	46-63	D18		A	L	59-81	J12	Utah State	H	W	89-72	F21	BYU	A	L	63-88	D02 Tulsa	A	W	85-78	D30	Oregon	A	ī	59-65
D17 SMU	A	L	62-63	D20		A	W	61-54	J18	Denver	A	W	70-62	F28		A	W	80-74	D09 Regis	Н	W	78-56	J03	North Dakota	Н	W	73-44
D18 Baylor	A	L	55-58	D29	=		W	66-50	J19	Air Force	A	1	62-70	M06	, ,	Н	L	66-70	D15 USC	A	1	52-67	J04	Denver	A	W	74-55
D20 Rice	A	W	54-53	D30			L	59-81	J26	Wyoming	Н	W	64-49	M07		н	W		D16 UCLA	A	W	69-68	J10	Arizona	A	1	55-57
D22 Texas A&M	A	W	65-52	J06	Utah State		L	65-85	J31	Utah	A	ï	60-86	10107	Otan		•••	01 00	D21 Oklahoma State	A	i	44-60	J11	Arizona State	Α	ī	62-76
D30 Regis	Н	W	66-54	J08	Montana	A	W	75-58	F02	Montana	Α	ī	63-74	195	59-60 (13-10)				D23 Oklahoma	A	W	52-47	J17	Regis	Н	w	93-61
J03 New Mexico	Н	W	85-66	J14	New Mexico		W	81-59	F09	Wyoming	Α	ī	56-65		Colorado	Н	L	55-66	D28 Long Beach Stat		W	85-82	J18	Air Force	Н	i	46-48
J09 Montana	Н	W	93-86	J15		Н	W	65-57		BYU	Α	ī	66-81	D05		A	W	86-53	D29 Chapman	A	W	62-49	J24	Utah State	Α	ī	70-85
J10 Utah State	Н	W	78-76	J21	BYU	Н	L	68-74	F16	Utah State	Α	W	67-65	D12	•	Н	L	56-61	D30 San Diego State	A	W	71-57	J25	Utah	Α	ī	68-78
J13 Northern Colorado	Α	L	61-64	J22	Utah	Н	L	69-70	F22	Denver	Н	L	61-62	D16	•	Α	W	62-46	J05 New Mexico	Н	W	67-41	J31	Montana State	Α	w	59-47
J16 New Mexico	Α	L	56-72	J27	Denver		L	69-73	F23	New Mexico	Н	W	78-54	D17		Α	L	62-66	J06 Denver	Н	W	70-52	F01	Montana State	Α	W	77-65
J23 Utah	Α	L	64-71	J28	Northern Colorado	Н	W	76-57	M01	Utah	Н	L	64-74	D19		Α	L	66-72	J12 Utah State	Α	L	59-69	F07	Wyoming	Α	W	66-56
J24 BYU	Α	L	47-75	F05			W	55-49		Montana	Н	W	66-59	D28	-	N	L	51-58	J13 BYU	Α	W	75-69	F08	Wyoming	Α	W	73-68
J29 Denver	Н	L	59-66	F11	, ,	Н	L	66-72						D29		Α	L	55-57	J20 New Mexico	Α	W	74-58	F15	Utah State	Н	L	84-85
F02 Colorado	Н	L	50-62	F12		Н	W	54-48	195	7-58 (14-11)				J02	Arizona	Н	W	103-64	J26 Wyoming	Н	W	56-50	F22	Air Force	Α	W	69-66
F07 Wyoming	Α	L	54-71	F19		Α	L	65-70		Colorado	Α	W	64-55	J08	Denver	Н	W	88-70	J27 Air Force	Α	L	57-58	F28	Denver	Н	W	57-50
F12 Utah State	Α	L	61-74	F25	BYU		L	75-94		Regis	Н	W	72-60	J09	New Mexico	Н	W	88-67	F02 Montana	Н	W	58-36	F29	Idaho State	Н	W	101-74
F14 Montana	Α	L	66-68	F26	Utah	Α	L	51-66	D13	Air Force	Н	W	70-59	J15	BYU	Α	W	53-51	F03 Utah	Н	W	74-59	M06	Regis	Α	W	68-56
F21 Regis	Α	W	71-68	M05	. Wyoming	Α	L	46-69	D14	Air Force	Α	L	50-54	J16		Α	L	65-73	F10 Denver	Α	W	77-67		•			
F27 Utah	Н	W	67-54		, ,				D17	Washington State	Α	W	57-54	J23	New Mexico	Α	W	77-63	F16 BYU	Н	W	73-65	196	4-65 (16-8)			
F28 BYU	Н	W	63-57	195	55-56 (12-13)				D19	Idaho	Α	L	61-75	J30		Н	W	69-50	F17 Utah State	Н	L	70-77		Air Force	N	W	68-66
M06 Wyoming	Н	L	53-54		Northern Colorado	Α	W	67-50	D20	Idaho	Α	L	49-70	F05	, ,	Н	L	76-86	F19 Regis	Α	W	62-58	D05	Denver	Α	W	79-65
M10 Denver			77-80	D03			W	51-39		Montana State	Α	W	69-49	F06		Н	W		F24 Wyoming	A				UTEP	Н	L	50-63
				D09			L	54-66		Oregon	Н	L	69-75	F13		Α	L		M01 Utah	Α	L	68-86		Chapman	Н		101-66
1953-54 (22-7)				D10		Α		58-59		Regis	Α	L	71-83		Utah State	Н	W		M03 Montana	Α	L	63-71		Cornell	Α		67-65
D04 Colorado College	Н	W	67-41	D16			W	87-72		Montana State	Н	L	69-83	F20		Н	W		M17 Holy Cross			71-72		Duquesne	Α	L	56-75
D05 Colorado College	Н		66-28		Iowa State	Н		60-72		Denver	Н	W	62-56		Wyoming	A	W		-9		_			St. Bonaventure	Α	W	86-81
D07 Colorado			54-42	D22			W	60-58		New Mexico	Н	W	77-58		Montana	Α	W		1962-63 (18-5)					Detroit	Α		73-75
D11 Regis	Н		77-62	D27		Α		56-86	J17		Α	L	80-90		i Utah	Α	L		N30 Washington Stat	te A	W	77-47		Fresno State	Н	W	84-66
D12 Northern Colorado		W	76-55		Oregon		L	57-75		Utah State	Α	W	84-62	50			_	0.	D01 Washington		L	59-64		Fresno State	Н		
D15 Iowa	A		55-70		Idaho	Α		62-72		New Mexico	Α	W	48-41	196	60-61 (17-9)				D08 UCLA (OT)		W	66-65		Denver	Н		
D17 Drake	A		68-64		Idaho		W	63-58		Wyoming	Н	L	61-67		Idaho State	Н	W	71-63	D14 Arizona		W	75-65	J15	Idaho State	Α	W	64-57
D19 Iowa State	A		65-57		New Mexico	Н		67-52		Utah	Н.	W			Idaho State			70-47	D17 Pepperdine		W	69-67		Utah State	Α		89-78
D28 Portland	Н		102-62	J07			L	57-73		Montana	Н.	W	75-59		Air Force	н.	W		D20 New Mexico	A		46-56	J22	Regis	Н		
D30 New Mexico			77-51		BYU	Α		49-61		Denver			58-53		Regis			57-68	D21 UTEP			64-62		Wyoming			68-77
				3.5			_							2.0			_							,			

						Ye	ear-by-Year Results
J30 USC H L 65-80\	D01 Weber State H L 61-71	J10 New Mexico H	W 79-62	F05 Wyoming	H W 80-70	F11 Wisconsin-Milwaukee H W 98-72	M05 BYU A W 85-81
F06 Wyoming H W 82-77	D02 Montana State H W 68-64	J15 Wyoming H		F10 UTEP	A L 70-77	F16 Wyoming H W 76-67	M08 Utah A L 77-88
F13 Denver A L 60-65	D05 Sacramento State H W 82-66	J17 Wyoming A	L 77-79	F12 New Mexico	A L 75-77	F22 New Mexico H L 65-67	
F20 Utah State H W 89-74	D08 Idaho State H L 89-100	J22 Utah State H	W 80-66	F18 Arizona State	H L 80-88	F23 UTEP H L 46-58	1976-77 (13-12)
F26 Air Force H W 72-62	D09 Loyola Marymount A L 69-93	J24 Denver A	W 82-80	F19 Arizona	H W 87-67	F28 Utah A L 82-83	N27 Denver A W 77-68
F27 Montana State H W 91-71	D15 USC A L 53-70	J29 Arizona A	L 69-75	F25 Utah	A W 68-66	M02 BYU A L 69-70	N29 Utah State A L 57-58
M05 Regis A W 82-49	D16 Missouri H W 64-52	J31 Arizona State A	L 72-74	F26 BYU	A L 85-105		D09 Pacific H W 74-43
M06 Air Force A L 67-71	D21 San Francisco A L 65-81	F05 BYU H	W 94-71	F28 Utah State	A L 84-93	1974-75 (14-12)	D11 Air Force A W 66-63
M08 Oklahoma City N-NCAA L 68-70	D29 Seattle A L 69-75	F07 Utah H	W 89-77			N29 Indiana-St. Evans H W 98-67	D17 UC San Diego H W 101-58
	J03 UTEP H L 70-90	F12 New Mexico A	W 64-57	1972-73 (13-15)		N30 Montana H L 48-54	D18 Denver H W 88-71
1965-66 (14-8)	J06 Loyola-Chicago H W 81-73	F14 UTEP A	L 61-80	N24 Utah State	A L 54-63	D03 Cal State Northridge H W 93-67	D21 Fresno State A L 51-64
D03 Denver A W 62-61	J08 West Texas State A W 99-88	F19 Utah A	W 83-69	N29 Denver	A W 83-67	D06 Chapman H W 81-65	D23 Boise State A L 52-60
D04 Wyoming N W 75-69	J10 Denver H L 59-65	F21 BYU A	L 84-96	D01 Cal State Fullerton	H W 79-62	D07 Denver A W 65-61	D29 Stanford H L 76-83
D10 Long Beach State H W 93-84	D18 Seattle H W 88-79	F26 Arizona State H	W 79-72	D02 Cal Poly	H W 87-79	D13 Utah State A L 70-71	J08 Portland State H W 87-66
D11 Arizona State H W 84-63	J20 Utah State H W 80-74	F28 Arizona H	W 94-80	D12 Air Force	A L 57-78	D16 Weber State A L 58-67	J14 BYU A W 49-41
D18 Montana State A W 82-68	J22 Weber State A L 73-88			D15 Oregon	A L 68-73	D20 SW Texas H W 97-59	J15 Utah (OT) A L 64-67
D20 Seattle A L 78-83	J26 Wyoming H L 68-84	1970-71 (15-10)		D16 Nebraska	A W 57-51	D28 Boise State H W 96-65	J22 Wyoming (OT) H L 64-74
D23 Idaho State H W 95-72	J30 Denver A W 71-70	D01 Denver H	W 67-59	D19 Stanford	H W 77-72	J04 Denver H W 90-67	J28 Arizona State H W 79-69
D27 Boston College N L 64-86	F03 West Texas State H W 90-72	D03 Cal State Fullerton H	W 98-74	D23 Fresno State	H W 70-63	J10 UTEP A W 62-44	J29 Arizona H L 72-77
D28 Villanova N L 57-68	F10 Wyoming A L 67-74	D05 Air Force A	W 79-63	D27 Hawaii	A L 75-88	J11 New Mexico A L 70-85	F03 New Mexico A L 64-73
J08 Denver A L 65-82	F17 Utah State A L 75-96	D10 Rice H		D29 Fordham	A L 69-85	J16 Utah State H L 71-76	F05 UTEP A W 51-45
J15 Utah State A W 72-63	F24 Air Force A W 75-64	D12 West Texas State H	W 117-93	D30 Utah	A L 63-67	J18 Wyoming H W 78-60	F10 Utah H L 68-69
J22 Wyoming A L 55-70	M01 Air Force H W 83-62	D18 Oklahoma City A	W 86-64	J05 BYU	A W 93-86	J24 Arizona State H W 91-80	F12 BYU H W 78-67
J24 New Mexico State H W 109-70	M02 UTEP A L 67-79	D19 Nebraska A		J06 Utah	A L 60-63	J25 Arizona H L 82-85	F19 Wyoming A L 63-65
J28 Montana State H W 91-62	4000 4000 (47 7)	D22 Denver A		J12 Denver	H W 81-86	F07 BYU A L 75-88	F21 Utah State H W 75-67
F04 Texas Western H L 66-68	1968-1969 (17-7)	D29 North Texas State A		J13 Utah State	H W 87-70	F08 Utah A L 63-71	F24 Arizona A L 86-91
F05 Denver H W 67-65	N30 New Mexico State A L 89-95	D30 West Texas State A		J20 Wyoming	H W 61-59	F14 New Mexico H W 58-53	F26 Arizona State A L 68-86
F12 Wyoming H W 75-68	D01 Denver N W 71-66	J02 CS-Los Angeles H		J26 UTEP	H L 49-57	F15 UTEP H L 57-60	M04 UTEP H W 82-57
F19 Seattle H W 93-83	D06 Pacific A W 78-77	J07 Arizona H		J27 New Mexico	H W 76-67	F17 Air Force (OT) A W 72-71	M05 New Mexico H W 78-64
F25 Utah State H W 74-64	D13 Fresno State H W 69-64	J09 Arizona State H		F01 Arizona State	A L 50-77	F22 Wyoming A L 61-65	4077 70 (40.0)
F26 UTEP A L 55-72	D14 SW Louisiana H W 78-68	J15 BYU A		F03 Arizona	A L 87-94	F28 Arizona A L 97-107	1977-78 (18-9)
M05 Air Force A W 79-72	D18 Loyola Marymount H W 76-57	J16 Utah A		F09 Utah	H L 65-69	M01 Arizona Stae A L 80-104	N26 Portland State A W 97-93
M07 Houston N-NCAA L 76-82	D21 Santa Barbara H W 76-55	J23 Wyoming H		F10 BYU	H L 74-78	M07 Utah H W 85-64	N28 Utah State A L 66-83
1066 67 (12 10)	D27 Rutgers N W 67-66	J29 UTEP H		F17 Wyoming	A W 60-54	M08 BYU H W 92-81	D01 Boise State H W 90-79
1966-67 (13-10) D01 Montana State H W 90-73	D28 Utah A W 70-58	J30 New Mexico H		F22 New Mexico	A L 72-93	1975-76 (10-16)	D10 Air Force H W 72-55 D16 Eastern Washington H W 73-61
D01 Montana State H W 90-73 D02 Idaho H W 96-71	J04 Utah State A L 73-83 J11 UTEP H W 64-63	F06 Wyoming A F12 Arizona State A		F24 UTEP M02 Arizona	A L 44-62 H W 79-72	N29 Portland State H W 98-90	D16 Eastern Washington H W 73-61 D17 West Texas State H W 101-70
D02 Idailo H W 96-71 D09 New Mexico State H W 63-55	J16 Air Force H W 83-65			M03 Arizona State	H L 87-89	D02 Cal State Hayward H W 99-81	D20 Stanford A L 73-86
D10 Tulsa H L 64-77	J25 Wyoming A W 78-68	F13 Arizona A F19 Utah H		IVIOS ATIZOTIA STATE	п L 07-09	D06 Denver H W 92-81	D23 Pacific (OT) A L 86-90
D16 DePauw H W 89-60	J31 Wyoming H L 74-76	F20 BYU H		1973-74 (12-14)		D13 Air Force H L 70-71	D27 Oregon A W 61-50
D22 UCLA A L 74-84	F05 Denver A W 84-67	F25 New Mexico A		D01 Denver	H L 64-71	D18 Fresno State (OT) H W 73-70	D28 Washington State A W 47-46
D23 Loyola Marymount A L 73-82	F08 West Texas State H W 55-53	F27 UTEP A		D08 Weber State	H W 75-68	D20 Utah State A L 81-87	D29 Oregon State (OT) A W 49-44
D29 New York N W 55-53	F15 Denver H W 79-62	127 0121 //	2 ////	D11 Air Force	H W 62-46	D27 Texas Tech A L 55-59	J04 DePauw H W 90-60
D30 New Mexico A L 49-64	F17 Utah State H W 70-60	1971-72 (15-)		D13 Fresno State	A L 55-57	D29 Oregon A L 66-70	J12 Utah H W 72-64
J07 West Texas State A W 90-72	F22 Loyola-Chicago A L 64-75	D01 Denver H	W 86-61	D15 Stanford	A L 45-56	D30 Florida State A L 54-84	J14 BYU H W 76-66
J11 Denver H W 56-52	F28 UTEP A L 58-78	D03 Cal State Fullerton H		D17 Utah State	A L 67-74	J09 New Mexico H L 71-80	J21 Wyoming A W 79-63
J14 Wyoming A L 72-75	M01 West Texas State A L 66-74	D11 Air Force H		D21 Rice	A W 83-66	J10 UTEP H W 63-62	J27 Arizona A L 63-75
J20 Idaho State A W 70-58	M08 Dayton N-NCAA W 52-50	D17 Michigan State A		D22 TCU	A L 65-70	J14 Utah State H L 62-72	J28 Arizona State A L 67-89
J21 Utah State A L 70-83	M14 Colorado N-NCAA W 64-56	D18 Penn State A		D29 Ball State	H W 94-67	J16 Denver A L 70-71	F02 UTEP H W 56-49
J27 ir Force H W 81-62	M14 Drake N-NCAA L 77-84	D21 TCU H		J03 Arizona State	H W 74-72	J17 Montana A W 57-41	F04 New Mexico H L 82-91
J30 Utah H W 82-73		D22 Kent State H		J05 Arizona	H W 85-67	J24 Wyoming A W 51-41	F10 BYU A L 81-98
F02 Utah A L 68-78	1969-70 (14-9)	D30 Utah State H		J09 Utah State	H W 63-61	J30 Arizona A L 76-94	F11 Utah A L 67-76
F04 Montana State A L 69-70	D04 Montana H W 100-77	J07 New Mexico H		J15 Denver	A W 71-65	J31 Arizona State A L 79-98	F18 Wyoming H W 82-70
F11 Wyoming H W 69-57	D05 North Texas State H W 82-60	J08 UTEP H		J19 Wyoming	A W 57-46	F06 Utah H L 75-82	F20 Utah State H W 63-62
F18 Denver A L 67-74	D13 Denver H W 68-54	J14 Arizona A		J25 UTEP	A L 52-53	F07 BYU H W 93-84	F24 Arizona State H W 100-91
F20 Seattle H L 64-72	D17 Missouri A L 55-81	J15 Arizona State A	L 71-99	J26 New Mexico	A L 49-54	F13 UTEP A L 64-82	F25 Arizona H W 95-88
F25 Utah State H W 80-75	D22 San Jose State H W 91-65	J18 Denver A	W 47-45	J31 BYU	H W 69-52	F14 New Mexico A L 75-84	M02 New Mexico A L 88-111
M03 Air Force A W 62-60	D29 Pacific A L 74-84	J22 Wyoming A	W 68-66	F01 Utah	H L 68-76	F21 Wyoming H L 57-61	M04 UTEP A W 70-61
	J03 Air Force A W 71-62	J27 BYU H	L 68-75	F08 Arizona	A L 67-76	F27 Arizona State H W 96-76	
1967-68 (11-13)	J08 UTEP H L 64-77	J29 Utah H	W 91-73	F09 Arizona State	A L 63-70	F28 Arizona H L 72-78	1978-79 (11-16)

Colorado State University Basketball


Year-by-Year Res	ults				
N24 Portland State (OT) A W 82-81	D05 Oklahoma City A W 47-45	D18 Idaho State A W 67-49	N30 UNLV H L 78-88	1986-87 (13-16)	M05 Hawaii A W 59-47
N27 Air Force A L 62-63	D06 Wichita State A L 34-53	D20 Loyola Marymount A L 61-63	D05 Colorado H W 70-64	N29 Southern Colorado H W 64-59	M10 Utah N-WAC W 78-68
D02 Iowa H W 72-69	D08 Oklahoma State H L 64-79	D22 USC A L 65-72	D08 Northern Colorado H W 76-63	D02 Northern Colorado H L 54-58	M11 Wyoming N-WAC L 58-60
D07 Texas Tech A L 67-79	D10 Idaho State A L 73-78	D29 Eastern Montana A W 54-52	D17 U. S. International A W 72-41	D04 Denver H W 69-55	M18 New Orleans H-NIT W 63-54
D09 West Texas Stae A W 69-65	D13 Northern Colorado H W 68-60	D30 Northern Arizona A L 57-60	D19 Texas-Arlington A W 89-77	D06 TCU H L 77-80	M22 Houston H-NIT W 71-61
D15 Eastern Washington H W 81-65	D20 Colorado H L 69-91	J03 Wisconsin-Stevens Pt. A L 56-67	D22 Iowa State A L 49-85	D08 Baylor H W 69-64	M25 Arkansas State H-NIT W 64-49
D16 Drexel H L 73-75	D22 Nebraska A L 48-54	J08 Air Force H W 56-52	D28 Fullerton State A L 64-66	D11 Colorado H W 67-64	M29 Ohio State N-NIT L 62-64
D27 Idaho State H W 87-74	J02 Hawaii A L 63-76	J10 Wichita State A L 48-72	D29 St. Mary's A W 61-60	D13 North Texas State A L 69-85	M30 Boston College N-NIT W 58-57
D29 Mesa State H W 82-57	J05 San Diego State A L 66-78	J13 New Mexico A L 58-68	J03 Hawaii H W 69-58	D20 Oklahoma A L 62-108	
D30 Lamar H W 72-62	J09 New Mexico H L 75-80	J15 UTEP A L 45-61	J04 Air Force H W 67-58	D27 Toledo H W 81-62	1988-89 (23-10)
J04 Wisconsin-LaCrosse H W 87-70	J10 UTEP H L 46-75	J20 BYU H L 63-77	J06 Montana State A W 72-65	D29 Drexel A W 87-81	N26 Northern Colorado H W 70-50
J06 Denver H L 64-68	J12 UNLV H L 68-76	J24 Utah H L 58-79	J12 Nebraska H L 78-88	D30 Tulsa A L 61-68	N30 Colorado H W 73-72
J08 Idaho State A L 77-78	J17 Wyoming H L 54-85	J27 San Diego State A L 45-59	J17 Utah H W 77-69	J02 BYU (OT) A L 67-75	D02 Pacific A W 74-66
J12 UNLV H L 85-90	J23 BYU A L 46-66	J31 Hawaii A L 57-60	J19 BYU H L 64-65	J03 Utah A L 48-78	D03 Stanford A L 49-63
J13 San Diego State H W 82-76	J24 Utah A L 56-86	F03 Air Force A W 48-47	J24 UTEP A L 45-79	J06 Wyoming A W 74-71	D06 North Texas A L 50-52
J18 New Mexico A L 76-94	J30 Air Force H W 53-50	F05 Wyoming H W 50-48	J28 New Mexico A L 42-44	J10 San Diego State H W 84-79	D10 Idaho State H W 71-50
J20 UTEP A L 74-78	F05 San Diego State H L 51-53	F10 UTEP H L 45-46	J31 Wyoming A L 53-54	J14 Air Force A W 71-68	D17 Oral Roberts H W 102-89
J25 BYU H L 83-98	F07 Hawaii H L 64-69	F12 New Mexico H W 85-70	F02 New Mexico H W 61-52	J16 UTEP H L 63-65	D20 Baylor A W 62-53
J27 Utah H L 75-96	F12 UTEP A L 53-63	F17 BYU A L 58-69	F07 San Diego State A L 72-75	J22 UTEP A L 70-74	D27 Wisconsin-Green Bay A L 43-58
F02 Wyoming H W 45-42	F14 New Mexico A L 51-68	F19 Utah A L 49-57	F09 Hawaii A L 59-66	J24 New Mexico A L 54-75	D29 Texas Tech H L 61-71
F08 San Diego State A L 83-90	F21 Wyoming A L 40-68	F24 Hawaii H W 68-45	F14 BYU A L 69-77	J29 Utah H W 59-58	D30 Montana (OT) A W 68-66
F15 UTEP H W 61-60	F26 Utah H L 50-73	F28 San Diego State H W 70-55	F16 Utah A W 90-87	J31 BYU H L 49-51	J05 San Diego State A L 57-62
F17 New Mexico H L 69-77	F28 BYU H L 69-80	M03 SIU-Edwardsvile H W 69-55	F22 Wyoming H W 78-72	F05 San Diego State A W 64-62	J07 Hawaii A W 62-55
F22 Utah A L 63-72	M06 UNLV A L 69-85	M05 Wyoming N-WAC L 39-49	F23 San Diego State H W 78-72	F07 Hawaii A L 58-73	J12 New Mexico H W 64-62
F24 BYU A L 61-66	M08 Air Force A L 43-70	1983-84 (16-14)	F26 Air Force A W 65-53	F13 Air Force H W 70-58	J16 Air Force A W 69-59
M03 Wyoming A L 65-70 M06 UNLV A L 89-91	1981-82 (8-19)	` '	M02 UTEP H W 73-69 M04 Hawaii H-WAC W 73-68	F14 Wyoming A L 78-81	J19 Utah H W 63-49 J21 BYU H L 69-84
M06 UNLV A L 89-91	N28 Southern Colorado H W 73-62	N25 Doane H W 83-67 N26 Loyola Marymount H L 71-73	M04 Hawaii H-WAC W 73-68 M06 New Mexico H-WAC L 56-62	F19 Hawaii H W 69-62	J21 BYU H L 69-84 J24 UTEP A L 53-69
1979-80 (10-17)	D01 Northern Colorado H W 68-58	N29 Wichita State H L 54-64	WIGO NEW MEXICO H-WAC L 30-02	F21 New Mexico H L 61-62	J26 New Mexico (OT) A L 62-65
N31 Purdue H L 55-65	D04 Oral Roberts A L 68-81	D01 Northern Colorado H W 78-62	1985-86 (11-18)	F25 Eastern Illinois A L 46-52	F02 San Diego State H W 67-47
D02 Indiana State A L 65-72	D05 Oklahoma State (OT) A L 71-73	D07 Colorado A L 58-69	N23 Cal State-Northridge H W 47-46	M03 New Mexico N-WAC L 77-92	F04 Wyoming H W 58-48
D03 Iowa A L 66-113	D11 Indiana A L 41-82	D10 Northern Arizona H W 51-50	N25 Wisconsin-Green Bay H W 76-66	1987-88 (22-13)	F11 Oral Roberts A W 76-70
D06 Denver H W 69-61	D12 SMU A W 74-56	D19 Eastern Washington H W 68-57	N30 TCU A L 49-78	N28 Northern Colorado H W 61-49	F17 Hawaii H W 57-56
D08 Texas Tech H W 73-66	D19 Colorado (OT) A L 53-54	D22 Iowa State (OT) H L 58-59	D02 Northern Colorado H W 74-60	D01 Denver H W 85-61	F20 Air Force H W 58-53
D11 U.S. International H W 84-77	D23 Nebraska (OT) H W 58-51	D30 Texas-Arlington H W 96-68	D04 Eastern Illinois H W 83-62	D03 Baylor A L 44-53	F23 UTEP H W 81-68
D12 Northern Colorado H W 89-67	D30 Indiana State H W 65-59	J02 Wisconsin-Green Bay A L 34-47	D07 USC H L 53-66	D05 Minnesota H W 80-61	F25 Wyoming A W 62-59
D21 Colorado A L 82-96	J02 Wyoming A L 31-51	J04 Nebraska A L 54-56	D11 Colorado A L 65-78	D08 Southern Colorado H W 79-59	M02 Utah A W 75-64
D22 UCLA A L 63-86	J07 BYU H W 50-40	J07 Montana State H W 72-65	D14 Minnesota A L 59-62	D12 North Texas H W 65-56	M04 BYU A W 89-72
D28 Cal State-Northridge H W 90-68	J09 Utah H L 55-64	J12 Air Force A W 54-46	D21 Northern Arizona A L 56-63	D19 Toledo A W 57-50	M09 Utah N-WAC W 52-50
J03 San Diego State A L 71-86	J14 UNLV A L 54-68	J14 Wyoming H L 63-69	DO7 Tonn Chattanages A I EE EO		M10 Hawaii N-WAC W 50-46
J05 Hawaii (OT) A L 78-80	J16 Air Force (OT) A W 57-49		D27 TennChattanooga A L 55-58	D28 Pepperdine A L 62-66	
J10 UTEP (OT) H L 66-67		J19 UTEP H W 63-51	D28 William & Mary A L 39-61	D28 Pepperdine A L 62-66 D29 Army A W 61-36	M11 UTEP N-WAC L 60-73
	J22 Hawaii H L 53-56	J21 New Mexico H L 45-55	D28 William & Mary A L 39-61 J02 Hawaii A W 72-61		M17 Florida N-NCAA W 68-48
J12 New Mexico H W 82-68	J22 Hawaii H L 53-56 J23 San Diego State H L 50-57	J21 New Mexico H L 45-55 J26 Utah A W 56-54	D28 William & Mary A L 39-61 J02 Hawaii A W 72-61 J04 San Diego State A L 56-72	D29 Army A W 61-36	
J18 Utah A W 83-79	J22 Hawaii H L 53-56 J23 San Diego State H L 50-57 J29 New Mexico A L 58-67	J21 New Mexico H L 45-55 J26 Utah A W 56-54 J30 BYU A L 57-73	D28 William & Mary A L 39-61 J02 Hawaii A W 72-61 J04 San Diego State A L 56-72 J09 Air Force A W 57-51	D29 Army A W 61-36 J04 USC A W 46-41	M17 Florida N-NCAA W 68-48 M19 Syracuse N-NCAA L 50-65
J18 Utah A W 83-79 J19 BYU A L 82-104	J22 Hawaii H L 53-56 J23 San Diego State H L 50-57 J29 New Mexico A L 58-67 J30 UTEP A L 52-56	J21 New Mexico H L 45-55 J26 Utah A W 56-54 J30 BYU A L 57-73 F04 San Diego State H W 68-63	D28 William & Mary A L 39-61 J02 Hawaii A W 72-61 J04 San Diego State A L 56-72 J09 Air Force A W 57-51 J11 New Mexico H W 65-58	D29 Army A W 61-36 J04 USC A W 46-41 J09 Wisconsin-Green Bay H W 55-47	M17 Florida N-NCAA W 68-48 M19 Syracuse N-NCAA L 50-65 1989-90 (21-9)
J18 Utah A W 83-79 J19 BYU A L 82-104 J28 UNLV H L 62-66	J22 Hawaii H L 53-56 J23 San Diego State H L 50-57 J29 New Mexico A L 58-67 J30 UTEP A L 52-56 F05 Utah A L 57-67	J21 New Mexico H L 45-55 J26 Utah A W 56-54 J30 BYU A L 57-73 F04 San Diego State H W 68-63 F06 Hawaii H W 70-67	D28 William & Mary A L 39-61 J02 Hawaii A W 72-61 J04 San Diego State A L 56-72 J09 Air Force A W 57-51 J11 New Mexico H W 65-58 J16 Utah H L 54-59	D29 Army A W 61-36 J04 USC A W 46-41 J09 Wisconsin-Green Bay H W 55-47 J11 Colorado A L 44-60 J14 Utah H L 40-42 J22 San Diego State H W 78-54	M17 Florida N-NCAA W 68-48 M19 Syracuse N-NCAA L 50-65 1989-90 (21-9) N25 Texas-Pan Am H W 77-53
J18 Utah A W 83-79 J19 BYU A L 82-104 J28 UNLV H L 62-66 J31 Hawaii H W 72-64	J22 Hawaii H L 53-56 J23 San Diego State H L 50-57 J29 New Mexico A L 58-67 J30 UTEP A L 52-56 F05 Utah A L 57-67 F06 BYU A L 54-60	J21 New Mexico H L 45-55 J26 Utah A W 56-54 J30 BYU A L 57-73 F04 San Diego State H W 68-63 F06 Hawaii H W 70-67 F09 Wyoming A L 51-67	D28 William & Mary A L 39-61 J02 Hawaii A W 72-61 J04 San Diego State A L 56-72 J09 Air Force A W 57-51 J11 New Mexico H W 65-58 J16 Utah H L 54-59 J17 BYU H L 63-68	D29 Army A W 61-36 J04 USC A W 46-41 J09 Wisconsin-Green Bay H W 55-47 J11 Colorado A L 44-60 J14 Utah H L 40-42 J22 San Diego State H W 78-54 J23 Wyoming H W 54-49	M17 Florida N-NCAA W 68-48 M19 Syracuse N-NCAA L 50-65 1989-90 (21-9) N25 Texas-Pan Am H W 77-53 N28 Northern Colorado H W 88-51
J18 Utah A W 83-79 J19 BYU A L 82-104 J28 UNLV H L 62-66 J31 Hawaii H W 72-64 F02 San Diego State H W 68-66	J22 Hawaii H L 53-56 J23 San Diego State H L 50-57 J29 New Mexico A L 58-67 J30 UTEP A L 52-56 F05 Utah A L 57-67 F06 BYU A L 54-60 F11 UTEP H L 30-49	J21 New Mexico H L 45-55 J26 Utah A W 56-54 J30 BYU A L 57-73 F04 San Diego State H W 68-63 F06 Hawaii H W 70-67 F09 Wyoming A L 51-67 F11 Air Force H W 60-41	D28 William & Mary A L 39-61 J02 Hawaii A W 72-61 J04 San Diego State A L 56-72 J09 Air Force A W 57-51 J11 New Mexico H W 65-58 J16 Utah H L 54-59 J17 BYU H L 63-68 J23 UTEP A L 57-65	D29 Army A W 61-36 J04 USC A W 46-41 J09 Wisconsin-Green Bay H W 55-47 J11 Colorado A L 44-60 J14 Utah H L 40-42 J22 San Diego State H W 78-54 J23 Wyoming H W 54-49 J28 UTEP A L 51-53	M17 Florida N-NCAA W 68-48 M19 Syracuse N-NCAA L 50-65 1989-90 (21-9) N25 Texas-Pan Am H W 77-53 N28 Northern Colorado H W 88-51 D01 Eastern Kentucky A W 75-66
J18 Utah A W 83-79 J19 BYU A L 82-104 J28 UNLV H L 62-66 J31 Hawaii H W 72-64 F02 San Diego State H W 68-66 F07 New Mexico (OT) A L 79-80	J22 Hawaii H L 53-56 J23 San Diego State H L 50-57 J29 New Mexico A L 58-67 J30 UTEP A L 52-56 F05 Utah A L 57-67 F06 BYU A L 54-60 F11 UTEP H L 30-49 F13 New Mexico H L 62-64	J21 New Mexico H L 45-55 J26 Utah A W 56-54 J30 BYU A L 57-73 F04 San Diego State H W 68-63 F06 Hawaii H W 70-67 F09 Wyoming A L 51-67 F11 Air Force H W 60-41 F18 New Mexico A L 50-61	D28 William & Mary A L 39-61 J02 Hawaii A W 72-61 J04 San Diego State A L 56-72 J09 Air Force A W 57-51 J11 New Mexico H W 65-58 J16 Utah H L 54-59 J17 BYU H L 63-68 J23 UTEP A L 57-65 J24 New Mexico A L 51-64	D29 Army A W 61-36 J04 USC A W 46-41 J09 Wisconsin-Green Bay H W 55-47 J11 Colorado A L 44-60 J14 Utah H L 40-42 J22 San Diego State H W 78-54 J23 Wyoming H W 54-49 J28 UTEP A L 51-53 F01 New Mexico A L 53-60	M17 Florida N-NCAA W 68-48 M19 Syracuse N-NCAA L 50-65 1989-90 (21-9) N25 Texas-Pan Am H W 77-53 N28 Northern Colorado H W 88-51 D01 Eastern Kentucky A W 75-66 D02 Marshall A L 58-65
J18 Utah A W 83-79 J19 BYU A L 82-104 J28 UNLV H L 62-66 J31 Hawaii H W 72-64 F02 San Diego State H W 68-66 F07 New Mexico (OT) A L 79-80 F09 UTEP A L 66-79	J22 Hawaii H L 53-56 J23 San Diego State H L 50-57 J29 New Mexico A L 58-67 J30 UTEP A L 52-56 F05 Utah A L 57-67 F11 UTEP H L 30-49 F13 New Mexico H L 62-64 F19 Air Force H L 57-60	J21 New Mexico H L 45-55 J26 Utah A W 56-54 J30 BYU A L 57-73 F04 San Diego State H W 68-63 F06 Hawaii H W 70-67 F09 Wyoming A L 51-67 F11 Air Force H W 60-41 F18 New Mexico A L 50-61 F20 UTEP A L 55-62	D28 William & Mary A L 39-61 J02 Hawaii A W 72-61 J04 San Diego State A L 56-72 J09 Air Force A W 57-51 J11 New Mexico H W 65-58 J16 Utah H L 54-59 J17 BYU H L 63-68 J23 UTEP A L 57-65 J24 New Mexico A L 51-64 J30 San Diego State H W 75-72	D29 Army A W 61-36 J04 USC A W 46-41 J09 Wisconsin-Green Bay H W 55-47 J11 Colorado A L 44-60 J14 Utah H L 40-42 J22 San Diego State H W 78-54 J23 Wyoming H W 54-49 J28 UTEP A L 51-53 F01 New Mexico A L 53-60 F05 Air Force (30T) A L 67-71	M17 Florida N-NCAA W 68-48 M19 Syracuse N-NCAA L 50-65 1989-90 (21-9) N25 Texas-Pan Am H W 77-53 N28 Northern Colorado H W 88-51 D01 Eastern Kentucky A W 75-66 D02 Marshall A L 58-65 D07 Northwestern State H W 94-61
J18 Utah A W 83-79 J19 BYU A L 82-104 J28 UNLV H L 62-66 J31 Hawaii H W 72-64 F02 San Diego State H W 68-66 F07 New Mexico (OT) A L 79-80 F09 UTEP A L 66-79 F14 UNLV A L 80-81	J22 Hawaii H L 53-56 J23 San Diego State H L 50-57 J29 New Mexico A L 58-67 J30 UTEP A L 52-56 F05 Utah A L 57-67 F06 BYU A L 54-60 F11 UTEP H L 30-49 F13 New Mexico H L 62-64 F19 Air Force H L 57-60 F20 Idaho State H W 68-62	J21 New Mexico H L 45-55 J26 Utah A W 56-54 J30 BYU A L 57-73 F04 San Diego State H W 68-63 F06 Hawaii H W 70-67 F09 Wyoming A L 51-67 F11 Air Force H W 60-41 F18 New Mexico A L 50-61 F20 UTEP A L 55-62 F23 BYU H W 70-65	D28 William & Mary A L 39-61 J02 Hawaii A W 72-61 J04 San Diego State A L 56-72 J09 Air Force A W 57-51 J11 New Mexico H W 65-58 J16 Utah H L 54-59 J17 BYU H L 63-68 J23 UTEP A L 57-65 J24 New Mexico A L 51-64 J30 San Diego State H W 75-72 F01 Wyoming H L 66-68	D29 Army A W 61-36 J04 USC A W 46-41 J09 Wisconsin-Green Bay H W 55-47 J11 Colorado A L 44-60 J14 Utah H L 40-42 J22 San Diego State H W 78-54 J23 Wyoming H W 54-49 J28 UTEP A L 51-53 F01 New Mexico A L 53-60 F05 Air Force (30T) A L 67-71 F06 UTEP H W 77-63	M17 Florida N-NCAA W 68-48 M19 Syracuse N-NCAA L 50-65 1989-90 (21-9) N25 Texas-Pan Am H W 77-53 N28 Northern Colorado H W 88-51 D01 Eastern Kentucky A W 75-66 D02 Marshall A L 58-65 D07 Northwestern State H W 94-61 D09 Idaho State A W 62-47
J18 Utah A W 83-79 J19 BYU A L 82-104 J28 UNLV H L 62-66 J31 Hawaii H W 72-64 F02 San Diego State H W 68-66 F07 New Mexico (OT) A L 79-80 F09 UTEP A L 66-79 F14 UNLV A L 80-81 F16 Air Force H L 59-67	J22 Hawaii H L 53-56 J23 San Diego State H L 50-57 J29 New Mexico A L 58-67 J30 UTEP A L 52-56 F05 Utah A L 57-67 F06 BYU A L 54-60 F11 UTEP H L 30-49 F13 New Mexico H L 62-64 F19 Air Force H L 57-60 F20 Idaho State H W 68-62 F27 Wyoming H L 57-63	J21 New Mexico H L 45-55 J26 Utah A W 56-54 J30 BYU A L 57-73 F04 San Diego State H W 68-63 F06 Hawaii H W 70-67 F09 Wyoming A L 51-67 F11 Air Force H W 60-41 F18 New Mexico A L 50-61 F20 UTEP A L 55-62 F23 BYU H W 70-65 F27 Utah H W 66-59	D28 William & Mary A L 39-61 J02 Hawaii A W 72-61 J04 San Diego State A L 56-72 J09 Air Force A W 57-51 J11 New Mexico H W 65-58 J16 Utah H L 54-59 J17 BYU H L 63-68 J23 UTEP A L 57-65 J24 New Mexico A L 51-64 J30 San Diego State H W 75-72 F01 Wyoming H L 66-68 F04 Southern Colorado H W 66-55	D29 Army A W 61-36 J04 USC A W 46-41 J09 Wisconsin-Green Bay H W 55-47 J11 Colorado A L 44-60 J14 Utah H L 40-42 J22 San Diego State H W 78-54 J23 Wyoming H W 54-49 J28 UTEP A L 51-53 F01 New Mexico A L 53-60 F05 Air Force (30T) A L 67-71 F06 UTEP H W 77-63 F11 Utah A L 46-62	M17 Florida N-NCAA W 68-48 M19 Syracuse N-NCAA L 50-65 1989-90 (21-9) N25 Texas-Pan Am H W 77-53 N28 Northern Colorado H W 88-51 D01 Eastern Kentucky A W 75-66 D02 Marshall A L 58-65 D07 Northwestern State H W 94-61 D09 Idaho State A W 62-47 D16 Montana A L 47-50
J18 Utah A W 83-79 J19 BYU A L 82-104 J28 UNLV H L 62-66 J31 Hawaii H W 72-64 F02 San Diego State H W 68-66 F07 New Mexico (OT) A L 79-80 F09 UTEP A L 66-79 F14 UNILV A L 80-81 F16 Air Force H L 59-67 F21 BYU H L 86-111	J22 Hawaii H L 53-56 J23 San Diego State H L 50-57 J29 New Mexico A L 58-67 J30 UTEP A L 52-56 F05 Utah A L 57-67 F06 BYU A L 54-60 F11 UTEP H L 30-49 F13 New Mexico H L 62-64 F19 Air Force H L 57-60 F20 Idaho State H W 68-62 F27 Wyoming H L 57-63 M04 San Diego State A L 62-68	J21 New Mexico H L 45-55 J26 Utah A W 56-54 J30 BYU A L 57-73 F04 San Diego State H W 68-63 F06 Hawaii H W 70-67 F09 Wyoming A L 51-67 F11 Air Force H W 60-41 F18 New Mexico A L 50-61 F20 UTEP A L 55-62 F23 BYU H W 70-65 F27 Utah H W 66-59 F29 San Diego State A W 61-59	D28 William & Mary A L 39-61 J02 Hawaii A W 72-61 J04 San Diego State A L 56-72 J09 Air Force A W 57-51 J11 New Mexico H W 65-58 J16 Utah H L 54-59 J17 BYU H L 63-68 J23 UTEP A L 57-65 J24 New Mexico A L 51-64 J30 San Diego State H W 75-72 F01 Wyoming H L 66-68 F04 Southern Colorado H W 66-55 F13 Hawaii H W 91-71	D29 Army A W 61-36 J04 USC A W 46-41 J09 Wisconsin-Green Bay H W 55-47 J11 Colorado A L 44-60 J14 Utah H L 40-42 J22 San Diego State H W 78-54 J23 Wyoming H W 54-49 J28 UTEP A L 51-53 F01 New Mexico A L 53-60 F05 Air Force (30T) A L 67-71 F06 UTEP H W 77-63 F11 Utah A L 46-62 F13 BYU H L 80-86	M17 Florida N-NCAA W 68-48 M19 Syracuse N-NCAA L 50-65 1989-90 (21-9) N25 Texas-Pan Am H W 88-51 D01 Eastern Kentucky A W 75-66 D02 Marshall A L 58-65 D07 Northwestern State H W 94-61 D09 Idaho State A W 62-47 D16 Montana A L 47-50 D18 Cal State Fullerton H W 84-55
J18 Utah A W 83-79 J19 BYU A L 82-104 J28 UNLV H L 62-66 J31 Hawaii H W 72-64 F02 San Diego State H W 68-66 F07 New Mexico (OT) A L 79-80 F09 UTEP A L 66-79 F14 UNILV A L 80-81 F16 Air Force H L 59-67 F21 BYU H L 86-111 F23 Utah H L 84-98	J22 Hawaii H L 53-56 J23 San Diego State H L 50-57 J29 New Mexico A L 58-67 J30 UTEP A L 52-56 F05 Utah A L 57-67 F06 BYU A L 54-60 F11 UTEP H L 30-49 F13 New Mexico H L 62-64 F19 Air Force H L 57-60 F20 Idaho State H W 68-62 F27 Wyoming H L 57-63	J21 New Mexico H L 45-55 J26 Utah A W 56-54 J30 BYU A L 57-73 F04 San Diego State H W 68-63 F06 Hawaii H W 70-67 F09 Wyoming A L 51-67 F11 Air Force H W 60-41 F18 New Mexico A L 50-61 F20 UTEP A L 55-62 F23 BYU H W 70-65 F27 Utah H W 66-59 F29 San Diego State A W 61-59 M02 Hawaii A L 63-69	D28 William & Mary A L 39-61 J02 Hawaii A W 72-61 J04 San Diego State A L 56-72 J09 Air Force A W 57-51 J11 New Mexico H W 65-58 J16 Utah H L 54-59 J17 BYU H L 63-68 J23 UTEP A L 57-65 J24 New Mexico A L 51-64 J30 San Diego State H W 75-72 F01 Wyoming H L 66-68 F04 Southern Colorado H W 66-55 F13 Hawaii H W 91-71 F14 Air Force H W 66-58	D29 Army A W 61-36 J04 USC A W 46-41 J09 Wisconsin-Green Bay H W 55-47 J11 Colorado A L 44-60 J14 Utah H L 40-42 J22 San Diego State H W 78-54 J23 Wyoming H W 54-49 J28 UTEP A L 51-53 F01 New Mexico A L 67-71 F05 Air Force (30T) A L 67-71 F06 UTEP H W 77-63 F11 Utah A L 46-62 F13 BYU H L 80-86 F18 New Mexico H W 61-60	M17 Florida N-NCAA W 68-48 M19 Syracuse N-NCAA L 50-65 1989-90 (21-9) N25 Texas-Pan Am H W 88-51 D01 Eastern Kentucky A W 75-66 D02 Marshall A L 58-65 D07 Northwestern State H W 94-61 D09 Idaho State A W 62-47 D16 Montana A L 47-50 D18 Cal State Fullerton H W 84-55 D20 Baylor H W 74-55
J18 Utah A W 83-79 J19 BYU A L 82-104 J28 UNLV H L 62-66 J31 Hawaii H W 72-64 F02 San Diego State H W 68-66 F07 New Mexico (OT) A L 79-80 F09 UTEP A L 66-79 F14 UNLV A L 80-81 F16 Air Force H L 59-67 F21 BYU H L 86-111 F23 Utah H L 84-98 M01 Wyoming A W 51-49	J22 Hawaii H L 53-56 J23 San Diego State H L 50-57 J29 New Mexico A L 58-67 J30 UTEP A L 52-56 F05 Utah A L 57-67 F06 BYU A L 54-60 F11 UTEP H L 30-49 F13 New Mexico H L 62-64 F19 Air Force H L 57-60 F20 Idaho State H W 68-62 F27 Wyoming H L 57-63 M04 San Diego State A L 62-68 M06 Hawaii A L 58-78	J21 New Mexico H L 45-55 J26 Utah A W 56-54 J30 BYU A L 57-73 F04 San Diego State H W 68-63 F06 Hawaii H W 70-67 F09 Wyoming A L 51-67 F11 Air Force H W 60-41 F18 New Mexico A L 50-61 F20 UTEP A L 55-62 F23 BYU H W 70-65 F27 Utah H W 66-59 F29 San Diego State A W 61-59 M02 Hawaii A L 63-69 M05 Air Force N-WAC W 61-56	D28 William & Mary A L 39-61 J02 Hawaii A W 72-61 J04 San Diego State A L 56-72 J09 Air Force A W 57-51 J11 New Mexico H W 65-58 J16 Utah H L 54-69 J17 BYU H L 63-68 J23 UTEP A L 57-65 J24 New Mexico A L 51-64 J30 San Diego State H W 75-72 F01 Wyorning H L 66-68 F04 Southern Colorado H W 66-55 F13 Hawaii H W 91-71 F14 Air Force H W 66-58 F20 UTEP H L 61-64	D29 Army A W 61-36 J04 USC A W 46-41 J09 Wisconsin-Green Bay H W 55-47 J11 Colorado A L 44-60 J14 Utah H L 40-42 J22 San Diego State H W 78-54 J23 Wyoming H W 54-49 J28 UTEP A L 51-53 F01 New Mexico A L 67-71 F05 Air Force (30T) A L 67-71 F06 UTEP H W 77-63 F11 Utah A L 46-62 F13 BYU H L 80-86 F18 New Mexico H W 61-60 F20 Wyoming A L 50-57	M17 Florida N-NCAA W 68-48 M19 Syracuse N-NCAA L 50-65 1989-90 (21-9) N25 Texas-Pan Am H W 77-53 N28 Northern Colorado H W 88-51 D01 Eastern Kentucky A W 75-66 D02 Marshall A L 58-65 D07 Northwestern State H W 94-61 D09 Idaho State A W 62-47 D16 Montana A L 47-50 D18 Cal State Fullerton H W 84-55 D20 Baylor H W 93-70
J18 Utah A W 83-79 J19 BYU A L 82-104 J28 UNLV H L 62-66 J31 Hawaii H W 72-64 F02 San Diego State H W 68-66 F07 New Mexico (OT) A L 79-80 F09 UTEP A L 66-79 F14 UNILV A L 80-81 F16 Air Force H L 59-67 F21 BYU H L 86-111 F23 Utah H L 84-98	J22 Hawaii H L 53-56 J23 San Diego State H L 50-57 J29 New Mexico A L 58-67 J30 UTEP A L 52-56 F05 Utah A L 57-67 F06 BYU A L 54-60 F11 UTEP H L 30-49 F13 New Mexico H L 62-64 F19 Air Force H L 57-60 F20 Idaho State H W 68-62 F27 Wyoming H L 57-63 M04 San Diego State A L 62-68 M06 Hawaii A L 58-78	J21 New Mexico H L 45-55 J26 Utah A W 56-54 J30 BYU A L 57-73 F04 San Diego State H W 68-63 F06 Hawaii H W 70-67 F09 Wyoming A L 51-67 F11 Air Force H W 60-41 F18 New Mexico A L 50-61 F20 UTEP A L 55-62 F23 BYU H W 70-65 F27 Utah H W 66-59 F29 San Diego State A W 61-59 M02 Hawaii A L 63-69	D28 William & Mary A L 39-61 J02 Hawaii A W 72-61 J04 San Diego State A L 56-72 J09 Air Force A W 57-51 J11 New Mexico H W 65-58 J16 Utah H L 54-59 J17 BYU H L 63-68 J23 UTEP A L 57-65 J24 New Mexico A L 51-64 J30 San Diego State H W 75-72 F01 Wyoming H L 66-68 F04 Southern Colorado H W 66-55 F13 Hawaii H W 91-71 F14 Air Force H W 66-58 F20 UTEP H L 61-64 F22 Wyoming A L 70-77	D29 Army A W 61-36 J04 USC A W 46-41 J09 Wisconsin-Green Bay H W 55-47 J11 Colorado A L 44-60 J14 Utah H L 40-42 J22 San Diego State H W 78-54 J23 Wyoming H W 54-49 J28 UTEP A L 51-53 F01 New Mexico A L 53-60 F05 Air Force (30T) A L 67-71 F10 UTEP H W 77-63 F11 Utah A L 46-62 F13 BYU H L 80-86 F18 New Mexico H W 61-60 F20 Wyoming A L 50-57 F23 BYU A L 67-75	M17 Florida N-NCAA W 68-48 M19 Syracuse N-NCAA L 50-65 1989-90 (21-9) N25 Texas-Pan Am H W 88-51 D01 Eastern Kentucky A W 75-66 D02 Marshall A L 58-65 D07 Northwestern State H W 94-61 D09 Idaho State A W 62-47 D16 Montana A L 47-50 D18 Cal State Fullerton H W 84-55 D20 Baylor H W 74-55 D23 North Texas H W 93-70 D29 North Carolina A W 78-67
J18 Utah A W 83-79 J19 BYU A L 82-104 J28 UNLV H L 62-66 J31 Hawaii H W 72-64 F02 San Diego State H W 68-66 F07 New Mexico (OT) A L 79-80 F09 UTEP A L 66-79 F14 UNLV A L 80-81 F16 Air Force H L 59-67 F21 BYU H L 86-111 F23 Utah H L 84-11 M01 Wyoming A W 51-49 M03 Wyoming (OT) H L 64-67	J22 Hawaii H L 53-56 J23 San Diego State H L 50-57 J29 New Mexico A L 58-67 J30 UTEP A L 52-56 F05 Utah A L 57-67 F06 BYU A L 54-60 F11 UTEP H L 30-49 F13 New Mexico H L 62-64 F19 Air Force H L 57-60 F20 Idaho State H W 68-62 F27 Wyoming H L 57-63 M04 San Diego State A L 58-78 1982-83 (11-17) N27 Northern Colorado H W 71-49	J21 New Mexico H L 45-55 J26 Utah A W 56-54 J30 BYU A L 57-73 F04 San Diego State H W 68-63 F06 Hawaii H W 70-67 F09 Wyoming A L 51-67 F11 Air Force H W 60-41 F18 New Mexico A L 50-61 F20 UTEP A L 55-62 F23 BYU H W 70-65 F27 Utah H W 66-59 F29 San Diego State A W 61-59 M02 Hawaii A L 63-69 M05 Air Force N-WAC W 61-56 M07 Wyoming N-WAC L 36-40	D28 William & Mary A L 39-61 J02 Hawaii A W 72-61 J04 San Diego State A L 56-72 J09 Air Force A W 57-51 J11 New Mexico H W 65-58 J16 Utah H L 54-59 J17 BYU H L 63-68 J23 UTEP A L 57-65 J24 New Mexico A L 51-64 J30 San Diego State H W 75-72 F01 Wyoming H L 66-68 F04 Southern Colorado H W 66-55 F13 Hawaii H W 91-71 F14 Air Force H W 66-58 F20 UTEP H L 61-64 F22 Wyoming A L 70-77	D29 Army A W 61-36 J04 USC A W 46-41 J09 Wisconsin-Green Bay H W 55-47 J11 Colorado A L 44-60 J14 Utah H L 40-42 J22 San Diego State H W 78-54 J23 Wyoming H W 54-49 J28 UTEP A L 51-53 F01 New Mexico A L 53-60 F05 Air Force (30T) A L 67-71 F06 UTEP H W 77-63 F11 Utah A L 46-62 F13 BYU H L 80-86 F18 New Mexico H W 61-60 F20 Wyoming A L 50-57 F23 BYU A L 67-75 <td< td=""><td>M17 Florida N-NCAA W 68-48 M19 Syracuse N-NCAA L 50-65 1989-90 (21-9) N25 Texas-Pan Am H W 88-51 D01 Eastern Kentucky A W 75-66 D02 Marshall A L 58-65 D07 Northwestern State H W 94-61 D09 Idaho State A W 62-47 D16 Montana A L 47-50 D18 Cal State Fullerton H W 84-55 D20 Baylor H W 74-55 D23 North Texas H W 93-70 D29 North Carolina A W 78-67 D30 Massachusetts A W 77-51</td></td<>	M17 Florida N-NCAA W 68-48 M19 Syracuse N-NCAA L 50-65 1989-90 (21-9) N25 Texas-Pan Am H W 88-51 D01 Eastern Kentucky A W 75-66 D02 Marshall A L 58-65 D07 Northwestern State H W 94-61 D09 Idaho State A W 62-47 D16 Montana A L 47-50 D18 Cal State Fullerton H W 84-55 D20 Baylor H W 74-55 D23 North Texas H W 93-70 D29 North Carolina A W 78-67 D30 Massachusetts A W 77-51
J18 Utah A W 83-79 J19 BYU A L 82-104 J28 UNLV H L 62-66 J31 Hawaii H W 72-64 F02 San Diego State H W 68-66 F07 New Mexico (OT) A L 79-80 F09 UTEP A L 66-79 F14 UNLV A L 80-81 F16 Air Force H L 59-67 F21 BYU H L 86-111 F23 Utah H L 84-98 M01 Wyoming A W 51-49 M03 Wyoming (OT) H L 64-67	J22 Hawaii H L 53-56 J23 San Diego State H L 50-57 J29 New Mexico A L 58-67 J30 UTEP A L 52-56 F05 Utah A L 57-67 F06 BYU A L 54-60 F11 UTEP H L 30-49 F13 New Mexico H L 62-64 F19 Air Force H L 57-60 F20 Idaho State H W 68-62 F27 Wyoming H L 57-63 M04 San Diego State A L 58-78 1982-83 (11-17) Northerm Colorado H W 71-49 D02 Oral Roberts H W 61-46	J21 New Mexico H L 45-55 J26 Utah A W 56-54 J30 BYU A L 57-73 F04 San Diego State H W 68-63 F06 Hawaii H W 70-67 F09 Wyoming A L 51-67 F11 Air Force H W 60-41 F18 New Mexico A L 50-61 F20 UTEP A L 55-62 F23 BYU H W 70-65 F27 Utah H W 66-59 F29 San Diego State A L 63-69 M02 Hawaii A L 63-69 M05 Air Force N-WAC W 61-56 M07 Wyoming N-WAC L 36-40 1984-85 (18-12)	D28 William & Mary A L 39-61 J02 Hawaii A W 72-61 J04 San Diego State A L 56-72 J09 Air Force A W 57-51 J11 New Mexico H W 65-58 J16 Utah H L 54-59 J17 BYU H L 63-68 J23 UTEP A L 57-65 J24 New Mexico A L 51-64 J30 San Diego State H W 75-72 F01 Wyoming H L 66-68 F04 Southern Colorado H W 66-55 F13 Hawaii H W 96-55 F13 Hawaii H W 96-58 F20 UTEP H L 61-64 F22 Wyoming A L 70-77	D29 Army A W 61-36 J04 USC A W 46-41 J09 Wisconsin-Green Bay H W 55-47 J11 Colorado A L 44-60 J14 Utah H L 40-42 J22 San Diego State H W 78-54 J23 Wyoming H W 54-49 J28 UTEP A L 51-53 F01 New Mexico A L 67-71 F06 UTEP H W 77-63 F11 Utah A L 46-62 F13 BYU H L 80-86 F18 New Mexico H W 61-60 F20 Wyoming A L 50-57 F23 BYU A L 67-75 F26 Air Force H W 73-50 F27 </td <td>M17 Florida N-NCAA W 68-48 M19 Syracuse N-NCAA L 50-65 1989-90 (21-9) N25 Texas-Pan Am H W 77-53 N28 Northern Colorado H W 88-51 D01 Eastern Kentucky A W 75-66 D02 Marshall A L 58-65 D07 Northwestern State H W 94-61 D09 Idaho State A W 62-47 D16 Montana A L 47-50 D18 Cal State Fullerton H W 74-55 D20 Baylor H W 74-55 D23 North Texas H W 93-70 D29 North Carolina A W 77-51 J04 UTEP A W 62-50</td>	M17 Florida N-NCAA W 68-48 M19 Syracuse N-NCAA L 50-65 1989-90 (21-9) N25 Texas-Pan Am H W 77-53 N28 Northern Colorado H W 88-51 D01 Eastern Kentucky A W 75-66 D02 Marshall A L 58-65 D07 Northwestern State H W 94-61 D09 Idaho State A W 62-47 D16 Montana A L 47-50 D18 Cal State Fullerton H W 74-55 D20 Baylor H W 74-55 D23 North Texas H W 93-70 D29 North Carolina A W 77-51 J04 UTEP A W 62-50
J18 Utah A W 83-79 J19 BYU A L 82-104 J28 UNLV H L 62-66 J31 Hawaii H W 72-64 F02 San Diego State H W 68-66 F07 New Mexico (OT) A L 79-80 F09 UTEP A L 66-79 F14 UNLV A L 80-81 F16 Air Force H L 59-67 F21 BYU H L 86-111 F23 Utah H L 84-98 M01 Wyoming A W 51-49 M03 Wyoming (OT) H L 64-67	J22 Hawaii H L 53-56 J23 San Diego State H L 50-57 J29 New Mexico A L 58-67 J30 UTEP A L 52-56 F05 Utah A L 57-67 F06 BYU A L 54-60 F11 UTEP H L 30-49 F13 New Mexico H L 62-64 F19 Air Force H L 57-60 F20 Idaho State H W 68-62 F27 Wyoming H L 57-63 M04 San Diego State A L 58-78 1982-83 (11-17) N27 Northern Colorado H W 71-49 D02 Oral Roberts H W 61-46 D04 Northwestern H L 53-61	J21 New Mexico H L 45-55 J26 Utah A W 56-54 J30 BYU A L 57-73 F04 San Diego State H W 68-63 F06 Hawaii H W 70-67 F09 Wyoming A L 51-67 F11 Air Force H W 60-41 F18 New Mexico A L 50-61 F20 UTEP A L 55-62 F23 BYU H W 70-65 F27 Utah H W 66-59 F29 San Diego State A W 61-59 M02 Hawaii A L 63-69 M05 Air Force N-WAC W 61-56 M07 Wyoming N-WAC L 36-40	D28 William & Mary A L 39-61 J02 Hawaii A W 72-61 J04 San Diego State A L 56-72 J09 Air Force A W 57-51 J11 New Mexico H W 65-58 J16 Utah H L 54-59 J17 BYU H L 63-68 J23 UTEP A L 57-65 J24 New Mexico A L 51-64 J30 San Diego State H W 75-72 F01 Wyoming H L 66-68 F04 Southern Colorado H W 66-55 F13 Hawaii H W 91-71 F14 Air Force H W 66-58 F20 UTEP H L 61-64 F22 Wyoming A L 70-77	D29 Army A W 61-36 J04 USC A W 46-41 J09 Wisconsin-Green Bay H W 55-47 J11 Colorado A L 44-60 J14 Utah H L 40-42 J22 San Diego State H W 78-54 J23 Wyoming H W 54-49 J28 UTEP A L 51-53 F01 New Mexico A L 53-60 F05 Air Force (30T) A L 67-71 F06 UTEP H W 77-63 F11 Utah A L 46-62 F13 BYU H L 80-86 F18 New Mexico H W 61-60 F20 Wyoming A L 50-57 F23 BYU A L 67-75 <td< td=""><td>M17 Florida N-NCAA W 68-48 M19 Syracuse N-NCAA L 50-65 1989-90 (21-9) N25 Texas-Pan Am H W 88-51 D01 Eastern Kentucky A W 75-66 D02 Marshall A L 58-65 D07 Northwestern State H W 94-61 D09 Idaho State A W 62-47 D16 Montana A L 47-50 D18 Cal State Fullerton H W 84-55 D20 Baylor H W 74-55 D23 North Texas H W 93-70 D29 North Carolina A W 78-67 D30 Massachusetts A W 77-51</td></td<>	M17 Florida N-NCAA W 68-48 M19 Syracuse N-NCAA L 50-65 1989-90 (21-9) N25 Texas-Pan Am H W 88-51 D01 Eastern Kentucky A W 75-66 D02 Marshall A L 58-65 D07 Northwestern State H W 94-61 D09 Idaho State A W 62-47 D16 Montana A L 47-50 D18 Cal State Fullerton H W 84-55 D20 Baylor H W 74-55 D23 North Texas H W 93-70 D29 North Carolina A W 78-67 D30 Massachusetts A W 77-51

Year-b	v-Year	Results

J15 Wyoming A W 65-57 J06 Texas-Pan Am H W 71-56	D30 Fort Lewis	N25 Nebraska A L 57-64	1999-2000 (18-122)
J20 Utah H W 57-51 J09 Air Force A W 66-64	J03 Fresno State H L 73-79 D20 East Carolina (OT) A L 72-80	N29 Nevada A W 63-60	N20 Seattle University H W 74-31
J22 Air Force H W 60-47 J11 BYU A L 51-72	J05 Air Force H W 85-58 D22 Western Michigan A W 78-77	D02 Colorado H W 91-68	N27 St. Bonaventure N L 54-64
J27 BYU A L 52-67 J15 Colorado A L 59-76	J08 San Diego State A W 74-60 D30 West Texas A&M H W 94-64	D05 Troy State H W 71-47	N28 Pepperdine A L 57-67
J29 Utah A L 37-44 J18 Utah A W 67-48	J10 Hawaii A L 66-70 J02 San Diego State A L 67-87	D06 Eastern Washington H W 74-65	• •
F01 Air Force A W 84-74 J25 BYU (OT) H L 74-79	J15 Wyoming A L 58-73 J04 Hawaii A W 74-69	D10 Texas A&M (OT) A W 86-82	
F03 Wyoming H L 67-71 J28 Wyoming H W 68-67	J20 New Mexico H W 72-70 J10 Wyoming A W 68-63	D13 Cleveland State H W 69-62	D04 Oregon State H W 83-78
FO8 New Mexico H W 75-71 J30 San Diego State H W 76-63	J20 UTEP H W 74-64 J13 UTEP H W 66-62		D08 Colorado H W 79-57
			D18 Denver A W 85-51
	J27 Utah A W 71-70 J15 New Mexico H L 65-67	D30 McNeese State A W 71-55	D21 Florida A&M N W 90-46
F15 Hawaii A L 60-72 F08 New Mexico A L 47-61	J29 BYU A L 66-79 J18 Utah (20T) A L 82-86	J03 Utah State H W 68-59	D22 UCLA N W 55-54
F18 San Diego State A W 64-57 F13 Hawaii H W 69-59	F03 Utah H W 74-69 J20 BYU A W 78-76	J10 UTEP H W 80-67	D23 San Jose State N W 61-57
M01 BYU H W 59-57 F15 Utah H W 81-72	F05 BYU (OT) H L 70-72 J25 Fresno State H W 91-83	J12 New Mexico H L 64-78	D27 Sacramento State A W 69-53
M03 San Diego State H W 62-45 F20 Hawaii A L 65-79	F10 UTEP A L 78-81 J27 Air Force H W 94-71	J15 Utah A L 51-65	D30 Washington State H W 74-61
M08 Air Force N-WAC L 51-58 F22 San Diego State A W 74-66	F12 New Mexico A L 59-82 F01 Fresno State A L 72-86	J17 BYU A W 55-44	J01 Michigan A L 80-87
M16 Alabama N-NCAA L 54-71 F27 New Mexico H L 56-60	F19 Wyoming H L 72-74 J27 Air Force (20T) A W 91-89	J21 San Jose State H W 81-52	J06 Texas-Pan Am H W 89-70
F29 UTEP H L 68-86	F24 San Diego State H W 98-83 F08 BYU H W 81-76	J24 Wyoming A W 53-46	J10 New Mexico H L 70-71
1990-91 (15-14) M05 Air Force H W 72-54	F26 Hawaii H W 81-74 F10 Utah H L 73-78	J29 UNLV H W 60-57	J15 Wyoming A W 77-71
N24 Cal State-Northridge H W 104-79 M07 Wyoming A L 65-83	M03 Fresno State A L 77-84 F17 UTEP A W 77-76	J31 Air Force H W 79-59	J22 BYU A L 68-47
N26 Marshall H W 79-49 M12 UTEP N-WAC L 65-66	M05 Air Force A L 66-70 F19 New Mexico A L 66-78	F05 UTEP A W 64-58	J25 Utah A L 70-76
N30 Cleveland State A W 91-88	M10 Hawaii N-WAC L 61-65 F24 Wyoming H W 80-66	F07 New Mexico A L 62-77	J27 San Diego State H W 75-67
D01 Jacksonville A W 59-56 1992-93 (17-12)	F29 San Diego State H W 87-74	F12 BYU H W 83-74	J29 UNLV H L 75-78
D08 USC	1994-95 (17-14) M02 Hawaii H L 65-75	F14 Utah H L 48-60	F03 Air Force H W 71-52
D15 Texas-Pan Am A W 53-41 D01 Colorado A L 63-72	N26 Simon Fraser (20T) H W 94-90 M07 BYU N-WAC W 100-84	F21 Wyoming (OT) H L 64-69	F07 Creighton H L 67-78
D17 Northwestern State A W 60-44 D03 Eastern Montana H W 87-75	N29 Colorado A L 57-78 M08 Utah N-WAC L 69-71	F26 Air Force A W 64-54	F10 UNLV A L 63-74
D19 Texas Tech A W 60-56 D07 Creighton H W 77-59	D03 American H W 75-67 M14 Nebraska N-NIT L 83-91	F28 UNLV A L 66-78	F12 San Diego State A W 74-46
D22 Ohio University H L 51-62 D10 Drake H W 96-86	D04 Boise State H W 89-75	M03 SMU N-WAC L 71-76	F20 Air Force A W 66-64
D29 Cal State Fullerton A L 60-62 D12 Texas Tech A L 62-72	D05 Metro State H W 88-84 1996-97 (20-9)	M11 Minnesota A-NIT L 65-77	F24 BYU H W 68-54
J03 New Mexico A L 46-52 D19 Idaho State A W 68-62	D10 Toledo H L 64-79 N15 Simon Fraser H W 83-55		F26 Utah H W 60-49
J05 UTEP A L 53-63 D22 East Carolina H W 78-66	D17 Mesa State H W 71-50 N22 Adams State H W 81-61	1998-99 (19-11)	M02 New Mexico A L 68-76
J08 Wyoming H L 63-75 D28 Fort Lewis H W 119-79	D20 SE Missouri State A W 90-70 N26 Texas A&M H L 58-59	N14 McNeese State H W 78-60	M04 Wyoming H W 79-78
J12 San Diego State H W 61-51 D30 Rice H W 79-75	D22 Arkansas State A W 86-64 N30 Bucknell H W 83-70	N17 Colorado A L 67-75	, ,
J17 BYU H L 55-72 J02 Air Force A L 58-69	D29 Western Michigan H W 79-75 D03 Nevada H W 86-64	N21 Montana Tech H W 69-55	M09 Wyoming N-MWC L 68-74
J21 Eastern Kentucky H W 72-68 J04 Fresno State A L 55-62	J02 Hawaii H W 96-74 D06 Sacramento State H W 89-44	N25 Texas-Pan Am A W 73-62	2000 04 (45 42)
,	J04 San Diego State H W 80-64 D07 Gonzaga H W 72-61		2000-01 (15-13)
		• (/	N18 Southern Oregon H W 101-58
	1 1	· ·	N18 Washington State A W 78-64
' '	J12 New Mexico A L 68-71 D14 Utah State A W 62-59	D05 Utah State A W 64-61	N28 Sacramento State H W 73-46
FO2 Air Force H L 49-54 J21 New Mexico (OT) A W 67-65	J14 UTEP A L 72-85 D21 Chicago State H W 89-66	D09 South Alabama A L 40-43	N30 Yale N W 83-47
F07 New Mexico H W 66-61 J23 UTEP A L 61-63	J19 BYU H W 80-72 D28 Denver H W 79-57	D12 Nebraska H W 75-49	D01 Central Connecticut N W 86-76
F09 UTEP H W 51-48 J28 BYU H L 63-70	J21 Utah H L 79-91 D30 Cleveland State A W 71-67	D20 Denver H W 94-78	D06 Creighton A L 51-74
F14 San Diego State A W 67-50 J30 Utah H W 78-69	J26 Air Force A W 77-70 J04 Utah A L 63-84	D30 South Alabama H W 79-43	D18 Denver H W 80-53
F16 Hawaii A L 46-54 F04 BYU A L 57-81	J28 Fresno State A L 52-71 J11 Wyoming H W 78-71	J02 Nevada H W 66-49	N18 Austin Peay State H L 72-74
F21 Utah H L 56-67 F06 Utah A L 71-84	F02 Air Force H W 79-65 J16 Hawaii A L 65-85	J07 Tulsa A L 62-74	D23 Colorado A L 86-109
F23 Hawaii H W 71-62 F11 New Mexico H W 67-50	F04 Fresno State H W 78-60 J18 San Diego State (OT) A W 93-90	J09 Rice A L 60-63	D28 Vallparaisao N L 47-61
F26 Wyoming A W 71-68 F13 UTEP H W 82-77	F09 BYU A L 68-76 J23 Fresno State H W 80-79	J14 SMU H W 73-62	D29 Northeastern N W 63-52
M02 Air Force A L 46-56 F20 Wyoming A L 66-77	F11 Utah A L 57-92 J25 San Jose State H W 80-76	J16 TCU (OT) H L 89-92	J02 Alabama-Huntsville H W 80-47
M11 BYU N-WAC L 56-69 F25 Hawaii A L 72-86	F16 New Mexico H L 74-91 J30 UNLV A W 76-68	J23 Wyoming H W 91-83	J06 Texas-Pan American H W 71-62
F27 San Diego State A W 79-78	F18 UTEP H W 83-74 F01 Air Force A W 71-61	J28 Air Force A W 93-76	J13 Wyoming (OT) H L 69-70
1991-92 (14-17) M04 Air Force H W 72-55	F25 Wyoming A L 73-80 F06 Wyoming (OT) A L 65-67	J30 UNLV A L 77-80	J20 BYU H W 60-55
N20 Boise State A W 80-67 M06 Fresno State H L 78-83	M02 Hawaii A L 62-78 F08 Utah H L 67-82	F04 Rice H W 64-55	J22 Utah H W 73-65
N22 Georgia Tech A L 67-84 M11 UTEP N-WAC L 65-70	M04 San Diego State A L 58-75 F13 San Diego State H W 87-74	F06 Tulsa H W 71-64	J27 New Mexico (OT) A L 71-72
N30 Northern Colorado H W 85-48	M08 Air Force N-WAC W 84-75 F15 Hawaii H L 79-83	F11 SMU A L 68-72	J29 Air Force A L 45-46
D02 Creighton A L 56-62 1993-94 (15-13)	M09 BYU N-WAC W 75-73 F20 San Jose State A W 66-64	F13 TCU A L 79-84	F03 UNLV H W 80-55
D04 Metro State H W 72-63 N27 West Texas A&M H W 102-62	M10 Hawaii N-WAC L 64-66 F22 Fresno State A L 72-84	F20 Wyoming A W 80-75	F03 San Diego State H W 77-56
D07 Texas Tech H L 56-62 D03 Utah State H W 78-65	F27 Air Force H W 68-62	F25 UNLV H L 61-64	F10 Wyoming A L 70-72
D14 Eastern Kentucky A L 66-80 D06 Colorado H W 97-85	1995-96 (18-12) M01 UNLV H W 59-58	F27 Air Force H W 77-66	F17 BYU A L 51-68
D17 Ohio A L 54-70 D09 North Carolina A L 66-89	N25 Montana Tech H W 89-55 M04 SMU N-WAC L 89-93	M02 Fresno State N-WAC L 59-80	
D20 Fort Lewis H W 113-80 D11 Toledo A W 75-58	N28 Arkansas State H W 91-67	M10 Mississippi State H-NIT W 69-56	
D28 Colorado H L 57-75 D18 Rice A L 63-64	D01 Northeastern State H W 78-60 1997-98 (20-9)	M16 Colorado H-NIT W 86-76	F24 New Mexico H L 51-54
D30 Idaho State H W 81-77 D21 SE Missouri State H W 104-72	D01 Notified H W 78-00 1337-30 (20-3) D02 Weber State H L 58-66 N15 Simon Fraser H W 85-61	M18 California A-NIT L 62-71	F26 Air Force H W 63-55
JO2 Drake A L 40-58 D23 Cal State Fullerton H W 87-70	D06 Colorado H W 91-71 N20 Northern Colorado H W 108-47	MITO GAINGITHA A-IVII L 02-71	M01 UNLV A W 68-62
OCL DIGINO A L 40 00 1 DZO Odi Oldici i ulicitori Pi VV 07-70	1 DOC CONSTANTO 11 W STATE INCOMPRENENT CONTRACT IT W 100°47 I		

Colorado State University Basketball

Vε	ar-by-Ye	ar	. P	Resul	t۹																			
MU3		A	L	73-78	F17	New Mexico	А	L	72-82	J24	San Diego State	Α	L	77-84	J09	Utah	Н	w	73-57	D10	Colorado	Α		56-75
M07	New Mexico N-MW		L	65-76	F22	Wyoming	A	Ĺ	60-62	J29	Wyoming	A	L	56-69	J13		A	L	76-81	D10	Stanford	Н	-	63-74
IVIO7	NOW WICKIGO IN WIFE		-	00 70	M01	UNLV	Н	L	67-73	F05	New Mexico	Н	L	47-55	J17	. •	A	W	66-54	D20	Denver	A	ī	55-66
200	1-02 (12-18)				M03			W	102-89	F07	Air Force	н	L	47-59	J20			W	90-78	D27	Hawaii	A	W	74-58
N17	` '	Н	W	80-50	M06	Utah	А	W	66-65	F12	Utah	Α	L	50-64	J24		Α	L	70-75	D29	Vermont	N	W	82-76
N20		Α	W	79-75	M08	BYU	Α	L	55-67	F14	BYU	Α	L	49-50	J30	•	Н	L	59-76	D30	Buffalo	N	L	53-67
N23	•	N	W	66-48	M13	Wyoming	N-MWC	W	74-71	F19	San Diego State (OT)		W	93-88	F03		Н	L	66-70	J03	TCU	Α	L	67-81
N24	Hawaii	N	W	61-59	M14	BYU	N-MWC	W	86-80	F21	UNLV	Н	L	79-81	F07	Utah	Α	L	77-82	J10	BYU	Н	L	60-86
N25	Weber State	N	L	69-72	M15	UNLV	A-MWC	W	62-61	F26	Wyoming (OT)	Н	W	96-94	F10	San Diego State	Н	L	66-81	J14	UNLV	Н	W	71-69
N29	Gardner Webb	Α	L	54-56	M20	Duke	N-NCAA	L	57-67	M05	New Mexico	Α	L	61-72	F13	TCU	Н	W	82-66	J17	Utah	Α	L	66-82
D01	South Carolina	Α	L	58-66						M10	Utah N-MW	VC	L	49-62	F17	Air Force	Α	L	58-67	J20	Air Force	Н	W	67-56
D05	Colorado	Н	L	70-75	2003	3-04 (13-16)									F21	BYU	Α	L	67-76	J24	Wyoming	Α	L	74-83
D08	Arkansas-Little Rock	Н	L	79-88	N22	BYU-Hawaii	Н	W	84-53	200	5-06 (16-15)				F24	Wyoming	Н	W	86-68	J28	New Mexico	Α	L	50-68
D15	Denver	Α	W	74-61	N26	Oklahoma State	A	L	49-82	N18	Northern Colorado	Α	W	70-57	M03	UNLV	Α	L	47-65	J31	San Diego State	Н	L	59-78
D18	Southern Illinois	Н	W	80-62	N29	Drake	Α	W	76-69	N21	Colorado	Н	W	83-82	M08	San Diego State N-MW	/C	W	69-64	F07	TCU	Н	W	71-65
D20	IPFW	Н	W	92-71	D01	Auburn	Α	L	54-84	N23	North Dakota State	Н	W	79-62	M09	UNLV N-MW	/C	L	72-88	F11	BYU	Α	L	60-94
J02	Baylor	Α	L	53-68	D04	Texas Southern	Н	W	91-66	N26	Denver	Α	W	64-58						F14	UNLV	Α	L	70-89
J05		Н	W	83-46	D06	Gardner Webb	Н	W	89-59	N28		Н	W	77-67		7-08 (7-25)				F18	Utah (OT)	Н	L	79-89
J12	Wyoming	Α	L	72-95	D10	Colorado	Н	L	78-84	D03	IUPUI	Н	W	77-65	N09			L	39-75	F21	Air Force	Α	W	71-66
J19	•	Α	L	69-81	D13	Denver	Α	L	67-84	D07	Kansas State	Α	L	67-71	N15	•		W	69-56	F25	Wyoming	Н	L	79-82
J21		Α	L	68-75	D20	Stetson	Α	W	79-70	D10		Н	W	71-56	N17			W	87-68	F28	New Mexico (20T)	Н	L	79-82
J26		Н	W	60-57	D22	South Florida	Α	W	66-65	D20	•	N	W	87-69	N18			W	64-63	M04	San Diego State	Α	L	59-68
J28		Н	L	64-70	D30	Purdue	Н	W	71-69	D22	Hawai'i	N	W	67-61	N24		Α	L	53-73	M11	Air Force N-M	WC	L	67-71
F02		Α	L	62-67	J03	Pepperdine	N	W	91-65	D23		N	L	80-87	N28			W	73-48	000	3 40 (40 40)			
F04		Α	L	52-57	J05	Montana State	Α	L	75-82	D28	UC-Colo.Springs	Н	W	106-80	D01		Α	L	59-72		9-10 (16-16)			
F09	, ,	Н	L	69-72	J12	Air Force	Н	L	57-65	D30	Arkansas Tech	Н	W	83-56	D05			W	44-40	N13	UC Davis	N	W	91-73
F11	• ()	Н	W	70-66	J07	BYU	A	L	53-82	J04	•	A	L	75-83	D08		A	L	74-91	N14	Winston-Salem State		W	57-40
F16	•	Н	L	63-75	J19	Utah	Α	L	49-67	J07		A	L	75-83	D15		A	L	69-83	N15	Oregon	A	L	55-68
F18	` '	Н	L	91-96	J24	San Diego State	` '	W	92-82	J14	Utah	Н	W	84-78	D19		Α	L	66-74	N20	Indiana State	Α	L	60-65
F23		A	L	60-72	J26	UNLV (OT)	H	W	89-83	J18	UNLV	A	L	57-68	D22		H	L	70-73	N24	Mayville State	H	W	79-42
F25		Α	W	59-51	J31	Wyoming (OT)	Н	W	75-74	J21	TCU	Α	L	72-85	D29			W	87-47	N29	San Francisco (20T)	Н	W	91-75
F28		H	L	62-72	F07	New Mexico	A	L	51-63	J25	Wyoming	Н	L	67-72	J05		H	L	62-65	D01	Northern Colorado	A	L	70-63
M02	` '	Н	W	79-75	F09	Air Force	A	L	44-52	J28	BYU	Н	L	84-86	J08	Ok. Panhandle St. (OT)		L	91-97	D05	Denver	Н	W	64-59
F07	Utah N-MW	16	L	66-69	F14	Utah	Н	L	70-80	F01	Air Force	A	L	56-71	J12		A	L	73-92	D10	Colorado	Н	W	77-62
200	o⁻U3				F16 F21	BYU UNLV	Н	L	73-79 79-94	F04 F08	San Diego State	H H	L	81-85 78-80	J19		Н	L L	58-70 59-75	D12 D20	Montana	H H	W	62-61 64-56
	n 19, Lost 14)				F23	San Diego State	A A	L	79-94 64-72	F15	New Mexico Utah (OT)	А	L W	69-61	J22 J26		A	L	58-73	D20 D22	Northern Arizona UCLA	А	VV	63-75
N16		Н	w	80-62	F28	Wyoming	, A A	L	61-67	F18	UNLV	Н	L	72-80	J20 J29	, ,	A H	L	82-83	D28	Fresno State	A	L	50-73
N18		Н	W	81-56	M06	New Mexico	Н	W	76-66	F22	TCU	Н	W	89-74	F02	•	Н	L	52-67	D20	Yale	Н	W	93-71
N19		Н	W	77-63	M11	Air Force	N-MWC	W	60-48	F25	Wyoming	A	W	80-78	F05		A	L	51-91	J06	Wyoming	A	W	83-73
N25	Texas A&M-Kingsville		W	91-66		UNLV	N-MWC	L	73-80	M01	BYU	Α	L	69-77	F09		Н	L	51-68	J09	Air Force	Н	W	70-48
N27		A	L	71-83		ONE	14 111110	-	70 00	M04	Air Force	Н	Ĺ	59-63	F13		н	L	65-79	J16	BYU	A	L	47-91
N30	Arkansas-Little Rock		L	75-84	2004	4-05 (11-17)				M07	TCU N-MW		W	64-60	F20		Α	L	64-66	J20	UNLV	Н	L	72-80
D03		Н	W	82-50	N20	Regis	Н	W	78-49	M09	San Diego State N-MW		L	52-64	F23		Н	L	59-61	J23	New Mexico	Α	L	64-82
D07		Н	W	90-63	N22	Northern Colora		W	76-68						F27		Н	L	67-77	J27	TCU	Н	W	63-57
D11		Н	W	96-80	N24	Nebraska-Omah		W	88-64	200	6-07 (17-13)				M01		Α	L	62-86	J30	San Diego State	Н	L	52-64
D14	•	Н	W	90-79	N27	IUPUI	Α	L	67-77		` '	Н	W	76-67	M04	•		L	61-82	F03	Utah	Α	W	65-50
D22	•	Н	W	81-67	N30	Auburn (OT)	Α		76-79	N14		N	L	82-87	M08		Н	L	52-71	F06	Wyoming	Н	W	80-64
D27	Prairie View A&M	Н	W	85-73	D04	Drake	Н	W	72-62	N15		N	L	61-70	M12	Wyoming N-MW	/C	W	68-63	F09	Air Force	Α	W	51-47
D30		Α	L	56-84	D07	Montana State	Н	W	78-53	N18		Н	W	74-56		BYU N-MW		L	62-89	F17	BYU	Н	L	92-70
J03		Н	W	82-70	D11	Purdue	Α	L	68-69	N20		Н	W	67-50						F20	UNLV	Α	L	39-70
J07		Α	L	72-93	D18	Colorado	Α	L	83-89	N29		Α	W	81-73	200	8-09 (9-22)				F23	New Mexico	Н	L	66-72
J13		Н	W	74-58	D21	Texas State	Н	W	83-65	D02	Kansas State	Н	W	84-83		` '	Н	W	85-55	F27	TCU	Α	L	67-73
J18		Н	W	51-49	D28	Stetson	Н	W	93-57	D06		Н	W	75-66	N18			W	85-74	M03	San Diego State	Α	L	55-68
J25		Н	L	77-79	D30	Denver	Н	W	81-69	D09		Α	W	72-69	N22	Minnesota	Н	L	71-72	M06	Utah	Н	W	76-67
F01	San Diego State	Α	W	72-69	J03	Pepperdine	Α	L	63-78	D18	North Dakota State	Н	W	82-80	N24	Saint Martin's	Н	L	76-83	M11	San Diego State N-M		L	71-72
F03	UNLV	Α	L	57-90	J08	Air Force	Α	L	53-58	D29	Alabama State	N	W	61-56	N26	New Orleans	Н	W	78-60	M17	Morehead State A-		L	60-74
F08	Utah	Н	L	66-71	J15	BYU	Н	W	74-67	D30	Chattanooga	N	W	76-65	N29	San Francisco	Α	L	63-65					
F10	BYU	Н	L	68-77	J17	Utah	Н	L	52-75	J03	Air Force	Н	L	75-81	D02	Nevada		L	76-82					
F15	Air Force	Α	L	75-80	J22	UNLV	Α	L	77-86	J06	New Mexico	Α	W	88-79	D06	Boise State	Α	L	76-85					



Media Guidelines



Directions to Moby Arena From the South (Denver)

Take Interstate 25 North into Fort Collins. Exit I-25 (exit 265) and head West on Harmony Road. Turn right onto College Avenue and then left onto Prospect Road. Proceed on Prospect and turn right onto Shields. Moby Arena will be ahead and to your right. Enter the parking lot from at the corner of Shields and Elizabeth Streets.

From the North (Cheyenne)

Take Interstate 25 South into Fort Collins. Exit I-25 (exit 268) and head West on Prospect Road. Turn right onto Shields. Moby Arena will be ahead and to your right. Enter the parking lot from the corner of Shields and Elizabeth Streets.

CSU Media Relations

- The CSU media relations office is available to assist you with coverage of the Colorado State men's basketball program. Assistant director of media relations Danny Mattie, and student-assistants Nic Hallisey, Zach Balside and DeAngelo Wilkinson, and the rest of the media relations staff will be happy to serve you during the 2010-11 season.
- The media relations office is located in the McGraw Athletic Center in Room 311 on the main campus of Colorado State University.
- For information regarding credentials, interviews, statistics, press conferences, etc., please contact Danny Mattie by phone at 970/491-5050 or by e-mail at d.mattie@colostate.edu.
- To assist you during the season, please take time to read the media information found on this page.

CSURAMS.com

 The official Web site for Colorado State athletics is csurams.com/ featuring the latest news, information, statistics and rosters for all of the Rams' 16 athletic programs.

Media Credentials

- Media credentials are distributed on a season or single-game basis. Requests should be made at least one week prior to an event
- Credentials will be left prior to the game at media will call, located at the lower (ground level) southwest entrance of Moby Arena, adjacent to the Academic & Training Center and north of fhe Ram Field softball complex.

Photographer Credentials

- Photo credentials are issued only to accredited photographers.
 Passes must be displayed at all times.
- Photographer's boxes are located at both ends of the playing court, on the south side of each basket standard, opposite the team benches. Still and video photographers are allowed to be positioned in either of these boxes only.
- Photography is not allowed from any of the courtside media or donor seating along either baseline or the south side of the playing court, the team bench area, or official scorer's table.
- No photography equipment (i.e., cameras, strobes) shall be attached to the backboard, goal standards or tables located court-side without specific, prior written permission.
- Still photographers may not utilize flash attachments at any courtside location.
- Tripods may not be placed on or beside the playing floor, or on any table.
- Upper-level still and video photographer positions are located above the south side seating areas and in the press box overhead on the north side. Photographers are unable to use the south side location for any game that is being televised. Individuals seeking to use the north side location must be granted permission by a member of the athletic media relations staff.

Parking

- Access to the parking lot immediately west of the McGraw Center will require an "A" permit from 7:30 a.m. to 4 p.m. weekdays
- Annual permits can be purchased through the Office of Parking Management Web site: www.colostate.edu/depts/parking.
- Event parking permits will be made available to credentialed media for home games at Moby Arena. To acquire an event parking pass contact a member of the CSU media relations staff.

Video Highlights

Contact Joe Vasos at 970/491-5946 regarding video highlights.

Game Notes

 Game notes are available at least 48 hours prior to each game (except on days with back-to-back games) on the school's official Web site, CSURams.com. News releases also will be e-mailed to media outlets upon request.

Colorado State Media E-mail List

 To receive e-mail updates on the Rams, e-mail assistant director of media relations Danny Mattie at d.mattie@colostate.edu with a message stating that you would like to receive the news releases via e-mail.

Interview Guidelines

- Interviews, either in person or via telephone, with members of Colorado State's men's basketball coaching staff and studentathletes must be coordinated through assistant media relations director Danny Mattie.
- Home and/or cell phone numbers will not be provided to the media, by the coaches, student-athletes, or the athletic department.
 Media are asked not to request an individual's personal contact information, including e-mail and cell number, but rather to contact Danny Mattie.
- Student-athletes and coaches are available for interviews at the conclusion of selected practice sessions. Student-athlete interviews will not conflict with classes, meetings, medical treatment or practice times.

- Interviews are not permitted in the locker room or training room
- No pregame interviews will be granted on game days.
- Telephone interviews should be requested at least 24 hours in advance and coordinated through Danny Mattie. All interviews will be processed on an availability basis involving the requested interviewee

Postgame Guidelines

- At the conclusion of every game, Colorado State coach Tim Miles will use the NCAA-suggested 10-minute cooling period to address members of the team.
- At the conclusion of the NCAA-suggested cooling period, Miles will address the media in the Adolf Coors Family Foundation Auditorium. Room 100. in the McGraw Atheltic Center.
- Colorado State's locker room is closed to the media at all times.
 Specific players will be brought to the press conference upon request
- The media relations office will do its best to accommodate all properly made requests.
- Other than network contractual obligations, no student-athlete or coach can appear on a live postgame television or radio interview without permission obtained prior to the game from Danny Mattie

MWC Teleconference

- The Mountain West Conference men's basketball coaches will participate in a weekly media teleconference Jan.3-March 7, 2011
- The calls are scheduled every Monday and can be heard live via the MWC Web site or by contacting the MWC communications office for the call-in number.
- · This teleconference is for accredited media only.
- A replay of each teleconference will be made available on the MWC Web site
- Colorado State Head Coach Tim Miles is scheduled to be available to media on the conference call between 10:58-11:06 a.m. each week.

Broadcast Rights and Restrictions

Colorado State, its opponent and the respective conference designate the broadcast rights for all games. CSU follows the guidelines established by the NCAA Championship Events Committee. Radio and television stations and Internet sites that have not purchased rights shall not carry any broadcast report from the arena on a live basis or any live description, footage of any game action while it is still in progress. No pregame and, or postgame live coverage shall be permitted for two hours before and one-half hour after the sporting event without the express permission of the university. Per NCAA guidelines, stations are limited to three minutes of highlights per news show. Television stations also are prohibited from selling, loaning or giving away footage to any individual or agency for use on any non-sports-news program produced or aired by the station. Games that are broadcast by television networks may have additional restrictions. Also, per NCAA regulations, footage and photos of athletes with eligibility remaining may NOT be used to commercially promote any product, service or media outlet and may not be sold, loaned to other individuals, agencies for this purpose. Disrespect of credential privileges will result in withdrawal of all future credentials.

Media Relations Staff



Zak Gilbert

Director of Media RelationsOffice: 970/491-5067
Home: 970/232-9972
Cell: 970/217-1638

E-mail: Zak.Gilbert@colostate.edu

Contact For: Football, Tennis, Water Polo, Swimming and Diving

Zak Gilbert enters his fourth season in Colorado State's athletic department. He officially joined the university on July 2, 2007.

The media relations staff, including two assistant directors and 15 student assistants.

is responsible for the publicity of all 16 intercollegiate sports, including press releases, game notes, media guides and national honors campaigns. The office also manages content and maintenance of the department's official Web site CSURams. com, press credentials, press conferences, and press-box and press-row operations, while serving as a liaison between the local and national media and the athletic department.

Gilbert, 34, is only the second person to direct media relations over the last 29 years. In a 2007 restructuring of the office, he replaced senior associate athletic director Gary Ozzello, who gave up day-to-day media relations responsibilities in order to oversee several external relations staffs, including media relations. In addition to the overall staff operation, Gilbert works directly with the Rams' football, swimming and diving, women's tennis and water polo teams.

Gilbert returned to Fort Collins, his hometown, after six years in the Green Bay Packers public relations department, where among an assortment of duties he served as chief publicist for Brett Favre, the NFL's all-time leader in wins and nearly every career passing category.

Prior to his time in Titletown, Gilbert worked nearly four seasons (1998-2001) in the Colorado Rockies communications department. He also interned in the Super Bowl XXXII champion Denver Broncos PR department (1997) and wrote for the Boulder Daily Camera and Associated Press. And, during college, he worked every semester in the University of Colorado's athletic media relations office, where he served as chief undergraduate assistant for football during a four-year period that saw the Buffaloes win a Heisman Trophy, Butkus Award and Thorpe Award.

He earned a bachelor's degree in news-editorial journalism from the University of Colorado in December of 1997.

Born in Aurora, Colo., Gilbert graduated in 1994 from Fort Collins High School, where he lettered in football, served as the sports editor for his school paper, and delivered a commencement speech at Moby Arena.

He and his wife, Jennifer, reside in Fort Collins with their three children, Ashlynn, Braden and Caitlynn, a toddler the couple adopted in 2006. His younger sister, Lara, recently earned a degree in apparel and merchandising from Colorado State.



Danny Mattie

Asst. Director of Media Relations
Office: 970/491-5050
Cell: 970/217-3140
E-mail: D.Mattie@colostate.edu

Contact For: Volleyball, Men's Basket-ball and Softball.

Danny Mattie begins his fifth season as assistant director of media relations, his ninth overall in the Colorado State athletic department. He began work as a full-time employee on Aug. 26, 2006.

Mattie, 26, serves as the primary publicist for CSU's volleyball, men's basketball and softball programs, while offering statistical support at all Rams' home football games.

Before earning his promotion to assistant director, Mattie served as an undergraduate student assistant all four years during college at Colorado State. During his senior year, he served as the top contact for women's basketball, traveling with the team

A native of Trinidad, Colo., Mattie worked as a media relations intern for USA Basketball in Colorado Springs, Colo., during the summer of 2005. Mattie also worked as the official statistician for the annual USA Basketball Youth Development Festival from 2003 to 2007.

Mattie graduated from Colorado State in 2006 with a bachelor's degree in technical journalism. He is single and lives in Fort Collins.



Danielle Marshall

Asst. Director of Media Relations Office: 970/491-6494 Cell: 970/980-7353

E-mail: Danielle.Marshall@colostate.edu

Contact For: Women's Basketball, Men's and Women's Golf, and Men's and Women's Track & Field/Cross Country

Danielle Marshall begins her second season as an assistant director of media relations in the Colorado State University department of athletics. She began work at Colorado State in June of 2009

Marshall will head the publicity efforts and serve as a media liaison for Colorado State's womens basketball, men's and women's golf and men's and women's track & field.

Starting out as an intern in the CSU marketing department in 2007, Marshall worked on the sidelines during football, volleyball, and men's and women's basketball helping out with the in-game promotions. In the spring of 2008, she also handled all of the in-game promotions for CSU softball. In April of 2008, Marshall was hired as a web content coordinator in the department of Web communications, a role in which she handled all maintenance and content for CSURAMS.com, the official site of CSU athletics.

Marshall graduated from Colorado State in 2008 with a bachelor's degree in technical journalism.



Kaitlyn Comiskey Graduate Assistant Phone: 815/861-5390

E-mail: kcomiskey5@gmail.com

2010-11 Media Relations Student Assistants Amanda Bader Tennis Zach Balside Men's Basketball Cvdnee Black Women's Golf Jeff Black Men's Golf Football Stuart Buchanan Meredith Danner Softball Gavin Davis Men's Golf Chris Feller Cross Country/Track & Field **Garrett Finke** Men's Basketball Nick Frank Football Nic Hallisey Men's Basketball Kiley Long Volleyball Cara Maio Women's Basketball Amanda Nutting Women's Basketball Brian O'Neill Water Polo Leah Sakdol Vollevball Swimming & Diving Sarah Thomsen DeAngelo Wilkinson Men's Basketball

Colorado State University Basketball [105]

MWC Composite Schedule

Friday, October 29 Laval at BYU (exh.), 7 p.m. MT

Tuesday, November 2

Rogers State at TCU (exh.), 7 p.m. CT Regis at COLORADO STATE (exh.), 7 p.m. MT Grand Canyon at UNLV (exh.), 7 p.m. PT

Wednesday, November 3

Eastern New Mexico at NEW MEXICO (exh.), 7 p.m. MT

Friday, November 5

BYU-Hawaii at BYU (exh.), 7 p.m. MT RYII-TV Adams State at UTAH (exh.), 7 p.m. MT

Saturday, November 6

Western State at COLORADO STATE (exh.), 5:30 p.m. MT Manchester at NEW MEXICO (exh)., 8 p.m. MT Peru State at WYOMING (exh.), 8 p.m. MT

Monday, November 8

Point Loma Nazarene at SDSU (exh.), 7 p.m. PT

Tuesday, November 9

Washburn at UNLV (exh.), 7 p.m. PT

Friday, November 12

Fresno State at BYU, 7 p.m. MT Grand Canvon at UTAH, 7 p.m. MT UC Riverside at UNLV, 7:30 p.m. PT Jackson State at TCU, 8 p.m. CT

Saturday, November 13

SAN DIEGO STATE at Long Beach State, 4 p.m. PT Arkansas-Pine Bluff at COLORADO STATE, 7 p.m. MT Detroit at NEW MEXICO, 7:30 p.m. MT Kean at WYOMING, 8 p.m. MT

Sunday, November 14

UCCS at AIR FORCE, 2 p.m. MT

Tuesday, November 16

SMU at TCU, 7 p.m. CT The Mtn. WYOMING at Northern Colorado, 7 p.m. MT Arizona State at NEW MEXICO, 8 p.m. MT VERSUS O'Reilly Auto Parts CBE Classic ESPN2 SAN DIEGO STATE at Gonzaga, 8 p.m. PT

Wednesday, November 17

Colorado College at AIR FORCE, 7 p.m. MT Utah State at BYU, 7 p.m. MT The Mtn. Montana at UTAH, 7 p.m. MT Southeastern Louisiana at UNLV, 7 p.m. PT

Thursday, November 18

COLORADO STATE at Denver, 7 p.m. MT Cancun Challenge North Florida at WYOMING, 7 p.m. MT

NEW MEXICO at California, TBA

Saturday, November 20 Basketball Hall of Fame Tip-Off Tour, (Springfield, Mass.) TCU vs. Rider, 2:30 p.m. ET Weber State at UTAH, 4 p.m. MT Wisconsin at LINLV 4 n m PT VERSUS O'Reilly Auto Parts CBE Classic (Oxford, Ohio) SAN DIEGO STATE vs. Green Bay, 5:30 p.m. ET Tennessee State at AIR FORCE, 7 p.m. MT Cancun Challenge Western Illinois at WYOMING, 7 p.m. MT South Padre Island Invitational Chicago State at BYU, 8 p.m. MT BYU-TV

Sunday, November 21

Basketball Hall of Fame Tip-Off Tour. (Springfield, Mass.) TCU vs. Bradley, 5 p.m. ET O'Reilly Auto Parts CBE Classic (Oxford, Ohio) SAN DIEGO STATE vs. IUPUI, 5:30 p.m. ET

Monday, November 22

O'Reilly Auto Parts CBE Classic (Oxford, Ohio) SAN DIEGO STATE at Miami (OH), 7 p.m. ET Basketball Hall of Fame Tip-Off Tour, (Springfield, Mass.) TCU at Massachusetts, 8 p.m. ET

Tuesday, November 23

South Padre Island Invitational Mississippi Valley State at BYU, 7 p.m. Cancun Challenge (Playa Del Carmen, Mexico) WYOMING vs. Missouri, TBA

Wednesday, November 24

AIR FORCE at Wofford, TBA UTAH at Utah State, 7 p.m. MT Cancun Challenge (Playa Del Carmen, Mexico) WYOMING vs. Providence/La Salle TBD

Thursday, November 25

76 Classic (Anaheim, Calif.) UNLV vs. Tulsa, 8:30 p.m. PT

Friday, November 26

South Padre Island Invite (South Padre Island, Texas) BYU vs. South Florida, 5 p.m. CT San Diego Christian at SAN DIEGO STATE, 7 p.m. PT 76 Classic (Anaheim, Calif.) UNLV vs. Murray State/Stanford, TBD **ESPNU**

Saturday, November 27

Houston at TCU, 3 p.m. CT Sam Houston State at COLORADO STATE, 7 p.m. MT Oral Roberts at UTAH, 7 p.m. MT South Padre Island Invite (South Padre Island, Texas) BYU vs. St. Mary's/Texas Tech. TBD FCS

Sunday, November 28

San Diego at NEW MEXICO. 1 p.m. MT 76 Classic (Anaheim, Calif.) UNLV vs. TBD. TBD ESPN2/ESPNU

Monday, November 29

USC at TCU, 7 p.m. CT

Tuesday, November 30

Fresno State at UTAH, 7 p.m. MT

Wednesday, December 1 Drake at COLORADO STATE, 6 p.m. MT The Mtn. WYOMING at South Dakota, 6 p.m. MT BYLLat Creighton 7 n m CT NEW MEXICO at Southern Illinois, 7 p.m. CT

Prairie View at TCU, 7 p.m. CT UNLV at Illinois State, 7 p.m. CT

Saint Mary's at SAN DIEGO ST., 7:30 p.m. PT The Mtn

Thursday, December 2

Cal State Northridge at AIR FORCE, 7 p.m. MT

Saturday, December 4

Northern Iowa at TCU, 1 p.m. CT The Mtn BYU vs. Hawai'i (Salt Lake City, Utah), 4 p.m. MT BYU-TV Indiana State at WYOMING, 5 p.m. MT UTAH at Bradlev. 6 p.m. MT Fresno State at COLORADO STATE, 7 p.m. MT

NEW MEXICO at New Mex. State, 7 p.m. MT AggieVision | Wednesday, December 22 Wichita State at SAN DIEGO STATE, 7 p.m. PT The Mtn. UNLV at Nevada, 8 p.m. PT

Sunday, December 5

Evansville at AIR FORCE, 1 p.m. MT The Mtn

Tuesday, December 7 Pepperdine at UTAH, 7 p.m. MT

Wednesday, December 8

AIR FORCE at Wright State, 7 p.m. ET BYU vs. Vermont (Glens Falls, N.Y.), 7 p.m. ET BYU-TV TCU at Texas Tech, 7 p.m. CT Boise State vs. UNLV (Orleans Arena), 7 p.m. PT COLORADO STATE at Colorado, 8 p.m. MT SAN DIEGO STATE at California, TBA

Friday, December 10

UTAH at Michigan, 6:30 p.m. ET WYOMING at UC Irvine, 7 p.m. PT

Saturday, December 11

UNLV at Louisville, Noon ET TCU at Nebraska, 1 p.m. CT BYU vs. Arizona (Salt Lake City, Utah), 4 p.m. MT BYU-TV COLO. ST. vs. Kansas (Kansas City), 5:30 p.m. CT ESPN2 North Carolina Central at AIR FORCE, 7 p.m. MT New Mexico State at NEW MEXICO, 7 p.m. MT The Mtn San Diego at SAN DIEGO STATE, TBA

Monday, December 13

Cal Poly at SAN DIEGO STATE, 7 p.m. PT

Tuesday, December 14 Denver at WYOMING, 7 p.m. MT

Wednesday, December 15

UC Santa Barbara at UNLV, 7 p.m. PT

Friday, December 17

Las Vegas Classic Longwood at NEW MEXICO. TBA Boise State at UTAH, 7 p.m. MT Western State at WYOMING, 7 p.m. MT

Saturday, December 18

John R. Wooden Classic (Anaheim, Calif.) BYU vs. UCLA (Anaheim, Calif.), 2:30 p.m. PT FSN/FSW Arkansas-Pine Bluff at AIR FORCE, 7 p.m. MT UC Santa Barbara at SAN DIEGO STATE, 7 p.m. PT Southern Utah at UNLV. 7 p.m. PT The Mtn

Sunday, December 19

Las Vegas Classic The Citadel at NEW MEXICO, TBA

Monday, December 20

Northern Colorado at COLORADO STATE, 7 p.m. MT Centenary at WYOMING, 7 p.m. MT

Tuesday, December 21

Northwestern State at TCU, 7 p.m. CT BYU at Weber State, 7 p.m. MT Las Vegas Holiday Hoops Classic (Las Vegas, Nev.) SAN DIEGO STATE vs. San Francisco, 7 p.m. PT UNLV vs. Kansas State (Kansas City), 8 p.m. CT ESPN2

Diamond Head Classic (Honolulu, Hawaii) UTAH vs. Butler, 5 p.m. HT AIR FORCE at Northern Arizona, 6:30 p.m. MT Green Bay at WYOMING, 7 p.m. MT Las Vegas Classic (Las Vegas, Nev.) NEW MEXICO vs. Colorado, 7 p.m. PT Las Vegas Holiday Hoops Classic (Las Vegas, Nev.) SAN DIEGO STATE vs. IUPUI, 7 p.m. PT Cancun Governor's Cup (Cancun, Mexico) COLORADO STATE vs. Appalachian St., 7:30 p.m. CT

Thursday, December 23

UTEP at BYU. 7 p.m. MT Cancun Governor's Cup (Cancun, Mexico) COLORADO STATE vs. TBD. TBD Las Vegas Classic (Las Vegas, Nev.) NEW MEXICO vs. Indiana/Northern Iowa, TBD Diamond Head Classic (Honolulu, Hawaii) UTAH vs. Florida State/Hawai`i, TBD ESPN2/ESPNL

Friday, December 24

Cancun Governor's Cup (Cancun, Mexico) COLORADO STATE vs. TBD. TBD

Saturday, December 25

Diamond Head Classic (Honolulu, Hawaii) UTAH vs. TBD. TBD

Tuesday, December 28

Chicago State at TCU, 7 p.m. CT Kennesaw State at WYOMING 7 n m MT Sun Bowl Invitational (El Paso, Texas) AIR FORCE vs. Sam Houston State, 8 p.m. MT Hilltop Classic (San Francisco, Calif.) COLORADO STATE vs. TBD. TBD

Wednesday, December 29

NEW MEXICO at Texas Tech. 7 p.m. CT Sun Bowl Invitational (El Paso, Texas) AIR FORCE at UTEP, 7:30 p.m. MT

Thursday, December 30

BYU at Buffalo, 7 p.m. ET TCU at Tulsa, 7 p.m. CT Central Michigan at UNLV, 7 p.m. PT Hilltop Classic (San Francisco, Calif.) COLORADO STATE vs. TBD. TBD

Friday, December 31

Occidental at SAN DIEGO STATE, 1 p.m. PT WYOMING at Houston Baptist, 2 p.m. CT UTAH at Portland, 4 p.m. PT

Saturday, January 1

Fresno Pacific at BYU, 7 p.m. MT Hilltop Classic (San Francisco, Calif.) COLORADO STATE vs. TBD. TBD NEW MEXICO at Dayton, TBD

Sunday, January 2

TCU at Rice, 3 p.m. CT Florida A&M at AIR FORCE, 4:30 p.m. MT

Tuesday, January 4

*WYOMING at COLORADO STATE, 7 p.m. MT The Mtn

Wednesday, January 5

*SAN DIEGO STATE at TCU, 6:30 p.m. CT The Mtr *BYLLat LINLV 7 n m PT CBS C Cal State Bakersfield at NEW MEXICO, 7 p.m. MT *UTAH at AIR FORCE, 8 p.m. MT

Saturday, January 8

*AIR FORCE at BYU, 1 p.m. MT *SAN DIEGO STATE at UTAH, 2 p.m. MT *NFW MEXICO at WYOMING, 4 p.m. MT *TCU at UNLV, 7 p.m. PT

Tuesday, January 11 *BYU at Utah, 6:30 p.m. MT

Wednesday, January 12

*WYOMING at TCU, 6:30 p.m. CT The Mtn. *UNLV at SAN DIEGO STATE, 7 p.m. PT CBS C *COLORADO ST. at NEW MEXICO. 8 p.m. MT The Mtn

Saturday, January 15 *UTAH at WYOMING, 1:30 p.m. MT The Mtn *UNLV at AIR FORCE, 4 p.m. MT The Mtn *SAN DIEGO ST. at NEW MEXICO, 4 p.m. MT CRS (*TCU at COLORADO STATE, 7 p.m. MT The Mtn

Tuesday, January 18 *TCU at BYU, 8 p.m. MT

Wednesday, January 19 *NEW MEXICO at UTAH, 6 p.m. MT

*AIR FORCE at SAN DIEGO STATE 7 n m PT

*COLORADO STATE at UNLV. 7:30 p.m. PT

Saturday, January 22 *NEW MEXICO at UNLV. 1 p.m. PT VERSUS *WYOMING at AIR FORCE, 1:30 p.m. MT The Mtn *UTAH at TCU, 5 p.m, CT The Mtn *BYU at COLORADO STATE, 7 p.m. MT The Mtn.

Tuesday, January 25

*UNLV at WYOMING, 8 p.m. MT

Wednesday, January 26

*AIR FORCE at COLORADO STATE, 6 p.m. MT The Mtn *SAN DIEGO STATE at BYU, 8 p.m. MT *TCU at NEW MEXICO, 8 p.m. MT The Mtn

Saturday, January 29

*BYU at NEW MEXICO, 2 p.m. MT VERSUS *COLORADO STATE at UTAH, 4 p.m. MT The Mtn *AIR FORCE at TCU, 5 p.m. CT CBS (*WYOMING at SAN DIEGO STATE, 7 p.m. PT The Mtn

Tuesday, February 1

*NEW MEXICO at AIR FORCE, 6 p.m. MT The Mtn

Wednesday, February 2

*BYU at WYOMING, 6 p.m. MT The Mtn *SAN DIEGO ST. at COLORADO ST., 7 p.m. MT CBS C *UTAH at UNLV, 7:30 p.m. PT The Mtn

Saturday, February 5

*UNLV at BYU, 2 p.m. MT VERSUS *AIR FORCE at UTAH, 6 p.m. MT The Mtn *COLOBADO STATE at WYOMING 6 n m MT CBS C *TCU at SAN DIEGO STATE, 7:30 p.m. PT The Mtn.

Tuesday, February 8 *UTAH at SAN DIEGO STATE, 7:30 p.m. PT

Wednesday, February 9

*WYOMING at NEW MEXICO, 6 p.m. MT The Mtn *UNLV at TCU, 7 p.m. CT The Mtn. (tape-delay, 11:30 CT) *BYU at AIR FORCE, 8 p.m. MT The Mtr

Saturday, February 12

*TCU at WYOMING, 1:30 p.m. MT The Mtn *UTAH at BYU, 4 p.m. MT The Mtn. *SAN DIEGO STATE at UNLV. 5 p.m. PT CRS C *NEW MEXICO at COLORADO ST., 7 p.m. MT The Mtn.

Tuesday, February 15

VERSUS

CRS C

The Mtn

The Mtn

The Mtn

The Mtn

The Mtn.

The Mtn.

The Mtn.

*AIR FORCE at UNLV, 7:30 p.m. PT The Mtn.

Wednesday, February 16

*COLORADO STATE at TCU, 7 p.m. CT The Mtn. *WYOMING at UTAH, 7 p.m. MT CBS C *NEW MEXICO at SAN DIEGO ST., 7:30 p.m. PT The Mtn.

Saturday, February 19

*SAN DIEGO STATE at AIR FORCE, Noon MT The Mtn. *BYU at TCU, 3:30 p.m, CT The Mtn. *UNLV at COLORADO STATE, 5 p.m. MT The Mtn *UTAH at NEW MEXICO, 7:30 p.m. MT The Mtn

Tuesdav. February 22 *TCU at UTAH, 8 p.m. MT

Wednesday, February 23 *COLORADO STATE at BYU, 6 p.m. MT The Mtn *LINLV at NEW MEXICO 7 n m MT CBS C

The Mtn

The Mtn

The Mtn

Saturday, February 26

*AIR FORCE at WYOMING, 8 p.m. MT

*BYU at SAN DIEGO STATE, 11 a.m. PT CBS *COLORADO ST. at AIR FORCE, 4:30 p.m. MT The Mtn *NEW MEXICO at TCLL 7 n m CT CBS C *WYOMING at UNLV. 7 p.m. PT The Mtn.

Tuesday, March 1

*SAN DIEGO STATE at WYOMING, 8 p.m. MT The Mtn.

Wednesday, March 2

*TCU at AIR FORCE, 6 p.m. MT The Mtn. *UTAH at COLORADO STATE, 7 p.m. MT CBS C *NEW MEXICO at BYU, 8 p.m. MT The Mtn

Wednesday, March 9

Saturday, March 5 *WYOMING at BYU, 1:30 p.m. MT The Mtn *UNLV at UTAH, 2 p.m. MT VERSIIS *AIR FORCE at NEW MEXICO, 4 p.m. MT The Mtn *COLORADO ST. at SAN DIEGO ST., 7 p.m. PT The Mtn

CONOCO MWC MEN'S BASKETBALL CHAMPIONSHIP

First Round (#8 vs. #9), 2 p.m. PT

Thursday, March 10 Quarterfinal #1, 12 noon PT The Mtn. Quarterfinal #2, 2:30 p.m. PT The Mtn /CBS C Quarterfinal #3 6 n m PT The Mtn Quarterfinal #4, 8:30 p.m. PT The Mtn /CBS C

Friday, March 12

Semifinal #1, 6 p.m. PT CBS C Semifinal #2, 8:30 p.m. PT CBS C

Saturday, March 13

Championship Game, 4 p.m. PT VERSUS

- denotes MWC contest All times local to site and subject to change

T 106 T

This is the Mountain West

From its inception in 1999, the Mountain West Conference has been committed to excellence in intercollegiate athletics, while promoting the academic missions of its member institutions. Progressive in its approach, the MWC continues to cultivate opportunities for student-athletes to compete at the highest level, while fostering academic achievement and sportsmanship. Now in its 12th year, the MWC has been assertive in its involvement with the NCAA governance structure and has taken a leadership role in the overall administration of intercollegiate athletics.

The Mountain West Conference has marked several achievements over its first 11 years of existence, most notably becoming the first to establish a sports television network dedicated solely to an intercollegiate athletic conference (The Mtn.). The Mountain West also was the first to experiment with the coaches challenge in the college football instant replay system, and was the first non-automatic-qualifying BCS conference to participate in and win two BCS bowl games. Additionally, the Mountain West was the first conference to have a member institution with No. 1 overall picks in both the NFL and NBA drafts in the same year (Utah's Alex Smith and Andrew Bogut, respectively in 2005). With San Diego State's Stephen Strasburg claiming the No. 1 pick in the 2009 MLB Draft, the Mountain West is one of two conferences to have the No. 1 selection in each of the NFL, NBA and MLB drafts since the MWC was founded in 1999. The Mountain West also ranks second in No. 1 draft picks in the NFL, NBA and MLB over the last six years with three overall.

The Mountain West Conference is noted for its geographic diversity. Some of the most beautiful terrain and landscapes in the nation can be found within Mountain West Conference boundaries, including the majestic Rocky Mountain range, which borders four MWC schools (Air Force, BYU, Colorado State and Utah). The high plains of Wyoming (elevation 7,220 feet – the highest Division I campus in the nation) contrast with the desert city of Las Vegas (the fastest growing metropolitan area in the West) and the Pacific Ocean locale of San Diego State. The southwestern flavor of New Mexico complements the western heritage and culture of Fort Worth, Texas, home of the MWC's most recent member. TCU.

History

The Mountain West Conference was conceived on May 26, 1998, when the presidents of eight institutions — Air Force, BYU, Colorado State, New Mexico, San Diego State, UNLV, Utah and Wyoming — decided to form a new NCAA Division I-A intercollegiate athletic conference. The split from the former 16-team conference re-established continuity and stability among the membership within the new league and signaled the continuation of its tradition-rich, long-standing athletic rivalries. Five of the MWC's eight original members have been conference rivals since the 1960s (BYU, Utah, New Mexico, Wyoming, Colorado State), while San Diego State (1978) and Air Force (1980) were longtime members as well. UNLV and TCU entered the fold in 1996 and the Rebels continued as one of the original eight institutions that formed the MWC in 1999. TCU rejoined the group with its first year of competition in the Mountain West in 2005-06. On June 17, 2010, Commissioner Craig Thompson announced the addition of Boise State University to the Mountain West Conference, effective July 1, 2011.

When the MWC officially began operations on July 1, 1999, the new league had in place a seven-year contract with ESPN, giving the broadcaster exclusive national television rights to MWC football and men's basketball, and three-year agreements to send the league's football champion to the Liberty Bowl and a second team to the Las Vegas Bowl. Commissioner Craig Thompson also arranged a third bowl tie-in each of the first three years (1999 Motor City, 2000 Silicon Valley, 2001 New Orleans) before securing a four-year deal with the Emerald Bowl in San Francisco in 2002. Entering the 2011 season, the MWC has five contracted bowl affiliations – the MAACO Bowl Las Vegas, San Diego Country Credit Union Poinsettia Bowl, AdvoCare V100 Independence Bowl, Bell Helicopter Armed Forces Bowl and New Mexico Bowl.

Exposure

The Mountain West Conference continues to receive unprecedented national television exposure through a combination of telecasts on The Mtn., CBS College Sports Network (formerly CSTV) and VERSUS. In 2009-10, 46 football, 94 men's basketball and 34 women's basketball Conference-controlled contests were broadcast nationally.

On Aug. 26, 2004, CBS College Sports Network (formerly CSTV) and the Mountain West Conference announced a visionary partnership that revolutionized the college sports landscape. The landmark agreement was the first NCAA Division I football and res' basketball conference-wide deal for CSTV and provided the network exclusive rights to all Conference events, including cable and satellite television coverage, national over-the-air and satellite radio, video-on-demand and online broadcast rights.

In the summer of 2006, the centerpiece of this historic relationship was realized with the launch of The Mtn. – MountainWest Sports Network – the first sports network dedicated to serving a single collegiate athletic conference. Nearly 25,000 hours of MWC programming have aired on The Mtn. since the network's launch on Sept. 1, 2006, and over 260 MWC events are shown live annually through a combination of telecasts on The Mtn., CBS College Sports Network and VERSUS. CBS College Sports Network is currently in 38 million homes, and available in 89 million nationwide. VERSUS is in 79 million households across the U.S.

Opportunity

The MWC provides a first-class athletic and academic experience for more than 7,000 student-athletes each year. Over the past 11 years, 34 Mountain West student-athletes have earned NCAA Postgraduate Scholarships, and since the league's inception in 1999, an additional 22 student-athletes have been named MWC Scholar-Athlete of the Year and awarded league-sponsored postgraduate scholarships. Three student-athletes have earned distinction as Rhodes lolars (Jessica Mellinger, Wyoming and Delavane Diaz

Scholars (Jessica Mellinger, Wyoming and Delavane Diaz and Brittany Morreale, $\mathop{\rm Air}\nolimits$ Force).

The Mountain West Conference



Craig Thompson Commissioner



Javan Hedlund
Associate Commissioner
Communications



Kim Melcher Assistant Director Communications (Men's Basketball)

Conference student-athletes are also given a voice regarding pertinent issues within the MWC and NCAA governance structure through representation on the Student-Athlete Advisory Committee (SAAC). The Mountain West Conference SAAC consists of 19 representatives; two student-athletes from each member institution and one faculty athletics representative. The committee reviews and reacts to legislation and to other topics referred by the Conference constituent groups or committees related to the student-athlete experience.

Achievement

The MWC has produced 595 All-America selections among its 19 sponsored sports in the last 11 years, including a league-record 53 All-America honorees in 2004-05. A total of 110 MWC student-athletes have also earned Academic All-America accolades in that span, while 34 MWC student-athletes have earned NCAA Postgraduate Scholarships. The MWC has sent at least 30 teams to NCAA postseason events each of the past 11 years. Mountain West teams have captured three NCAA team championships over the last 11 years, with BYU claiming three national titles in women's cross country. Additionally, the MWC has produced 24 NCAA individual national champions in the sports of men's golf, indoor track and field and outdoor track and field.

MWC members have participated in 41 bowl games in 11 years, led by Utah's 9-0 mark in postseason contests. The MWC has earned 50 postseason bids in men's basketball, including 26 NCAA Tournament appearances and two NIT Final Four berths. MWC women's basketball has tallied 51 postseason bids, including 29 NCAA bids, five Sweet 16 appearances and one Elite Eight berth since 2000. Wyoming won the MWC's first WNIT championship in 2007 with a win over Wisconsin. In women's volleyball, the MWC has had 31 NCAA bids with eight Sweet 16 berths and one Elite Eight appearance. Women's soccer has earned 23 NCAA bids since 1999, with BYU advancing to the Sweet 16 in 2000 and the Elite Eight in 2003. MWC men's golf has had at least four representatives in each of the last 11 NCAA Golf Regionals, while women's tennis has had at least two teams participate in NCAA Regionals each of the last 10 years.



Colorado State University Basketball [107]

Media Outlets



NEWSPAPERS

The Coloradoan

1300 Riverside Ave. Fort Collins/Co 80524 Phone: (970) 224-7750 Fax: (970) 224-7899 E-Mail: sportsnews@coloradoan.com

Denver Post

101 W. Colfax Denver/CO 80202 Phone: (303) 954-1294 Fax: (303) 866-9004 E-Mail: sports@denverpost.com

Loveland Reporter Herald

201 East Fifth Loveland/C0 80537 Phone: (970) 669-5050 Fax: (970) 667-1111 E-Mail: news@reporter-herald.com

Boulder Daily Camera

1048 Pearl St. Boulder/C0 80302 Phone: (303) 442-1202 Fax: (303) 473-1517 E-Mail:sports@dailycamera.com

Colorado Springs Gazette

30 S. Prospect St. Colorado Springs/CO 80903 Phone: (719) 636-0250 Fax: (719) 636-0163 E-Mail: sports@gazette.com

Greeley Tribune

P.O. Box 1690 Greeley/CO 80632 Phone: (970) 352-0211 Fax: (970) 356-5780 E-Mail: gtsports@greeleytrib.com

Longmont Times Call

P.O. Box 299 Longmont/CO 80502 Phone: (303) 776-2244 x313 Fax: (303) 678-8615 E-Mail: sports@times-call.com

Pueblo Chieftain

825 West Sixth
Pueblo/CO 81003
Phone: (719) 544-3520
Fax: (719) 544-5897
E-Mail: ihildner@chieftain.com

Rocky Mountain Collegian

CSU/Lory Student Center Fort Collins/CO 80523 Phone: (970) 491-3656 Fax: (970) 491-1690 E-Mail: sports@collegian.com

TELEVISION

MountainWest Sports Network - The Mtn.

(DirecTV Ch. 616/Comcast 411) 4100 E. Dry Creek Road Centennial/CO 80122 Phone: (303) 267-6900

Fox Sports Net

2300 15th Street/Suite 300 Denver/CO 80202 Phone: (720) 898-2755 Fax: (720) 898-2775

KCNC-TV (CBS-Channel 4)

1044 Lincoln St. Denver/CO 80203 Phone: (303) 830-6321 Fax: (303) 894-6040

KDVR-TV (Fox-Channel 31)

100 East Speer Blvd. Denver/CO 80203 Phone: (303) 566-7717 Fax: (303) 566-2908

123 Speer Blvd.

KMGH-TV (ABC-Channel 7)

Denver/CO 80203 Phone: (303) 832-0169/0119

KUSA-TV (NBC-Channel 9)

500 Speer Blvd. Denver/CO 80203 Phone: (303) 871-1490 Fax: (303) 698-4700

KWGN-TV (CW-Channel 2)

6160 S. Wabash Way Greenwood Village/CO 80111 Phone: (303) 740-2814 Fax: (303) 796-3772

Northern Colorado 5 (CBS-Ch. 5)

334 E. Mountain Avenue Fort Collins/CO 80524 Phone: (970) 472-5555

KWGN-TV (CBS-Ch. 5)

2923 E. Lincoln Way Cheyenne/WY 82001 Phone: (307) 634-7755 Fax: (307) 638-0182

CT\

CSU/Lory Student Center Fort Collins/CO 80523 Phone: (970) 491-0536 Fax: (970) 491-1690

WIRE SERVICE

Associated Press

1444 Wazee Street Suite 130 Denver/C0 80202 Phone: (303) 825-0123 Fax: (303) 892-5927

RADIO KLZ (560 AM)

2150 W 29th Ave./Suite 300 Denver/CO 80211 Phone: (303) 433-5500

KCOL (600 AM)

4270 Byrd Drive Loveland/CO 80538 Phone: (970) 461-2560

KUAD/K-99 (99.1 FM)

600 Main Street Windsor/CO 80550 Phone: (970) 493-1170 Fax: (970) 686-7491

KKFN/The Fan (104.3 FM)

7800 E. Orchard Road/Suite 400 Greenwood Village/CO 80111 Phone: (303) 321-0950 Fax: (303) 320-0708

KOA (850 AM)

4695 South Monaco Street Denver/CO 80237 Phone: (303) 713-8685 Fax: (303) 713-8509

KCSU (90.5 FM)

CSU/Lory Student Center/Box 13 Fort Collins/CO 80521 Phone: (970) 491-7611 Fax: (970) 491-7612

KEPN/ESPN Radio (1600 AM)

7800 E. Orchard Rd./Suite 400 Greenwood Village/CO 80111 Phone: (303) 321-095

KCCK/Mile High Sports Radio (1510 AM)

1423 Larimer Street/Suite 020 Denver/C0 80202 Phone: (303) 297-1510

IMPROVING THE MOBY HOME-COURT ADVANTAGE!

MOBY ARENA VIDEO BOARD UPGRADE



\$1 MILLION UPGRADE UNVEILED IN OCTOBER, JUST IN TIME FOR THE START OF THE 2010-11 BASKETBALL SEASON



DRAMATICALLY ENHANCES THE GAME ATMOSPHERE FOR CSU MEN'S AND WOMEN'S BASKETBALL AND VOLLEYBALL CROWDS



DAKTRONICS SYSTEM FEATURES A FOUR-SIDED STATE-OF-THE-ART VIDEO BOARD



ABILITY FOR INSTANT REPLAYS AND FAN-FRIENDLY STATISTICAL AND BIO INFORMATION ABOUT PLAYERS DURING GAMES

"These improvements will do great things for the fan experience at our home court. This proves how serious Colorado State is about enhancing the Moby Arena atmosphere, making it one of the best places to play in the country!"

- Head Coach Tim Miles





NOV. 2	REGIS (EXH.)		7 P.M.
NOV. 6	WESTERN STATE	(EXH.)	5:30 P.M.
NOV. 13	ARKANSAS-PINE	BLUFF	7 P.M.
NOV. 18	AT DENVER	(FSH)	7 P.M.
NOV. 27	SAM HOUSTON S	TATE	7 P.M.
DEC. 1	DRAKE!	mtn	6 P.M.
DEC. 4	FRESNO STATE		7 P.M.
DEC. 8	AT COLORADO	(FSH)	8 P.M.
DEC. 11	VS. KANSAS	25FT1 2	4:30 P.M.
DEC. 20	NORTHERN COLO	RADO	7 P.M.
CANCUN G	OVERNOR'S CUP -	CANCUN, ME	XICO
DEC. 22	APPALACHIAN ST	ATE	6:30 P.M.
DEC. 23	TEXAS STATE/OLI	E MISS^	TBA
DEC. 24	TBA^		TBA

HILLTOP CHALLENGE - SAN FRANCISCO, CALIF. AT SAN FRANCISCO

DEC. 28

ALI OMILITAMIOIOOO		01.111.
VS. DOMINICAN		4 P.M.
VS. HAMPTON		2 P.M.
WYOMING*	mtn	7 P.M.
AT NEW MEXICO*	mtn.	8 P.M.
TCU*	mtn.	7 P.M.
AT UNLV*	mtn.	8:30 P.M.
BYU*	mtn	7 P.M.
AIR FORCE*	mtn	6 P.M.
AT UTAH*	intn	4 P.M.
SAN DIEGO STATE*	0	7 P.M.
AT WYOMING*	0	6 P.M.
NEW MEXICO*	mtn	7 P.M.
	VS. HAMPTON WYOMING* AT NEW MEXICO* TCU* AT UNLV* BYU* AIR FORCE* AT UTAH* SAN DIEGO STATE* AT WYOMING*	VS. HAMPTON WYOMING* AT NEW MEXICO* TCU* AT UNLV* BYU* AIR FORCE* AT UTAH* SAN DIEGO STATE* AT WYOMING*

FEB. 16	AT TCU*	mtn	
FEB. 19	UNLV*	mtn	
FEB. 23	AT BYU*	mtn	
FEB. 26	AT AIR FORCE*	mtn	
MARCH 2	UTAH*	0	
MARCH 5	AT SAN DIEGO STATE*	mtn	

CONOCO MWC TOURNAMENT - LAS VEGAS, NEV.

6 P.M.

5 P.M. 6 P.M. 4:30 P.M. 7 P.M.

8 P.M.

MARCH 9	ROUND 1	mtn	3 P.M.
MARCH 10	QUARTERFINALS	mtn 🚳	TBA
MARCH 11	SEMIFINALS	0	TBA
MARCH 12	CHAMPIONSHIP	@	5 P.M.

ALL DATES AND TIMES SUBJECT TO CHANGE

8 P.M.

- A SECOND- AND THIRD-ROUND GAMES OF THE WINNER'S BRACKET TO BE TELEVISED ON ESPNU AND ESPN2